

### **Fulton County Illinois**

### Consolidated Election April 9, 2013

### James Nelson County Clerk and Recorder

# Fulton County Illinois Precinct Summary - April 9, 2013

# **CANTON 1**

### **C-Canton Mayor**

KEVIN R. MEADE (NP)	63
STEVE CAPE (NP)	18
JEFFREY A. FRITZ (NP)	63

#### **Race Statistics**

Registered Voters:	570	Ballots Cast:	144	Blank Race:	0
Race Turnout Percentage:	25.26%	Possible Votes	144	OverVoted Races:	0
Number Elected	1	Total Votes	144	UnderVoted Races:	0

### **C-Canton Clerk**

DIANA L. PAVLEY (NP) 121

#### **Race Statistics**

Registered Voters:	570	Ballots Cast:	144	Blank Race:	23
Race Turnout Percentage:	25.26%	Possible Votes	144	OverVoted Races:	0
Number Elected	1	Total Votes	121	UnderVoted Races:	0

### **C-Canton Treasurer**

NICOLE A. MARTER (NP)	37
KATHLEEN A. LUKER (NP)	101

### Race Statistics

Registered Voters:	570	Ballots Cast:	144	Blank Race:	6
Race Turnout Percentage:	25.26%	Possible Votes	144	OverVoted Races:	0
Number Elected	1	Total Votes	138	UnderVoted Races:	0

### **C-Canton Ward 1**

JAMES W. HARTFORD (NP)	10
JIM NELSON (NP)	22

### Race Statistics

Registered Voters:	128	Ballots Cast:	33	Blank Race:	1
Race Turnout Percentage:	25.78%	Possible Votes	33	OverVoted Races:	0
Number Elected	1	Total Votes	32	UnderVoted Races:	0

### **C-Canton Ward 2**

CRAIG WEST (NP)	46
ERIC C. ARNOLD (NP)	15
TAD PUTRICH (NP)	36

Registered Voters:	386	Ballots Cast:	103	Blank Race:	6
Race Turnout Percentage:	26.68%	Possible Votes	103	OverVoted Races:	0
Number Elected	1	Total Votes	97	UnderVoted Races:	0





### **CANTON 1**

# C-Canton Wd 4 4yr

JOHN LOVELL (NP) 3 ERIC W. SCHENCK (NP) 4

### **Race Statistics**

Registered Voters:	56	Ballots Cast:	8	Blank Race:	1
Race Turnout Percentage:	14.29%	Possible Votes	8	OverVoted Races:	0
Number Elected	1	Total Votes	7	UnderVoted Races:	0

### C-Canton Wd 4 2yr

JEREMY PASLEY (NP) 5

#### **Race Statistics**

Registered Voters:	56	Ballots Cast:	8	Blank Race:	3
Race Turnout Percentage:	14.29%	Possible Votes	8	OverVoted Races:	0
Number Elected	1	Total Votes	5	UnderVoted Races:	0

### **Twp Canton Super**

MELANI SEPICH (D) 121 NO CANDIDATE (NP)

#### **Race Statistics**

Registered Voters:	570	Ballots Cast:	144	Blank Race:	23
Race Turnout Percentage:	25.26%	Possible Votes	144	OverVoted Races:	0
Number Elected	1	Total Votes	121	UnderVoted Races:	0

### **Twp Canton Clerk**

C. CONKLIN-LINDSEY (D) 122 NO CANDIDATE (NP)

#### **Race Statistics**

Registered Voters:	570	Ballots Cast:	144	Blank Race:	22
Race Turnout Percentage:	25.26%	Possible Votes	144	OverVoted Races:	0
Number Elected	1	Total Votes	122	UnderVoted Races:	0

### **Twp Canton Assess**

STEVEN G. DERENZY (D) 123 NO CANDIDATE (NP)

#### **Race Statistics**

Registered Voters:	570	Ballots Cast:	144	Blank Race:	21
Race Turnout Percent	tage: 25.26%	Possible Votes	144	OverVoted Races:	0
Number Elected	1	Total Votes	123	UnderVoted Races:	0

### **Twp Canton Hwy**

MONTE HARRIS (D) 123 NO CANDIDATE (NP)

Registered Voters:	570	Ballots Cast:	144	Blank Race:	21
Race Turnout Percentage:	25.26%	Possible Votes	144	OverVoted Races:	0
Number Elected	1	Total Votes	123	UnderVoted Races:	0



# **CANTON 1**

Twp Ca	anton <sup>-</sup>	Γrust
--------	--------------------	-------

CHAD P. MURPHY (D)	102
CLINT C. PETERSON (D)	91
BRADLEY T. O'BRIEN (D)	87
MARK A. RENEAU (D)	91
NO CANDIDATE (NP)	

#### **Race Statistics**

Registered Voters:	570	Ballots Cast:	144	Blank Race:	13
Race Turnout Percentage:	25.26%	Possible Votes	576	OverVoted Races:	0
Number Elected	4	Total Votes	131	UnderVoted Races:	153

### **Park Canton**

KEVIN STEPHENSON (NP)	108
SUSAN L. WALTERS (NP)	81

#### **Race Statistics**

Registered Voters:	570	Ballots Cast:	144	Blank Race:	13
Race Turnout Percentage:	25.26%	Possible Votes	288	OverVoted Races:	0
Number Elected	2	Total Votes	131	UnderVoted Races:	73

### **SD 66 Canton Union**

LEONARD BARNARD (NP)	110
PETER FRANCISKOVICH (NP)	102

#### **Race Statistics**

Registered Voters:	570	Ballots Cast:	144	Blank Race:	13
Race Turnout Percentage:	25.26%	Possible Votes	288	OverVoted Races:	0
Number Elected	2	Total Votes	131	UnderVoted Races:	50

# CC534 Spoon Rvr 6yr

JOHN LOEBACH (NP)	53
KENT SCHLEICH (NP)	82
JERRY CREMER (NP)	35
GAYLE BLODGETT (NP)	79

### **Race Statistics**

Registered Voters:	570	Ballots Cast:	144	Blank Race:	9
Race Turnout Percentage:	25.26%	Possible Votes	288	OverVoted Races:	0
Number Elected	2	Total Votes	135	UnderVoted Races:	21

# CC534 Spoon Rvr 2yr

BETTY TAYLOR (NP) 127

### **Race Statistics**

Registered Voters:	570	Ballots Cast:	144	Blank Race:	17
Race Turnout Percentage:	25.26%	Possible Votes	144	OverVoted Races:	0
Number Elected	1	Total Votes	127	UnderVoted Races:	0

### **Cnty School Tax**

YES (NP)	60
NO (NP)	78

#### **Race Statistics**

Registered Voters:	570	Ballots Cast:	144	Blank Race:	6
Race Turnout Percentage:	25.26%	Possible Votes	144	OverVoted Races:	0
Number Elected	1	Total Votes	138	UnderVoted Races:	0



# **CANTON 2**

<b>C</b> -(	Can	ton	May	or/

KEVIN R. MEADE (NP)	51
STEVE CAPE (NP)	23
JEFFREY A. FRITZ (NP)	98

### **Race Statistics**

Registered Voters:	639	Ballots Cast:	172	Blank Race:	0
Race Turnout Percentage:	26.92%	Possible Votes	172	OverVoted Races:	0
Number Elected	1	Total Votes	172	UnderVoted Races:	0

### **C-Canton Clerk**

DIANA L. PAVLEY (NP) 153

#### **Race Statistics**

Registered Voters:	639	Ballots Cast:	172	Blank Race:	19
Race Turnout Percentage:	26.92%	Possible Votes	172	OverVoted Races:	0
Number Elected	1	Total Votes	153	UnderVoted Races:	0

### **C-Canton Treasurer**

NICOLE A. MARTER (NP)	51
KATHLEEN A. LUKER (NP)	116

#### **Race Statistics**

Registered Voters:	639	Ballots Cast:	172	Blank Race:	5
Race Turnout Percentage:	26.92%	Possible Votes	172	OverVoted Races:	0
Number Elected	1	Total Votes	167	UnderVoted Races:	0

### **C-Canton Ward 1**

JAMES W. HARTFORD (NP)	29
JIM NELSON (NP)	92

### **Race Statistics**

Registered Voters:	471	Ballots Cast:	124	Blank Race:	3
Race Turnout Percentage:	26.33%	Possible Votes	124	OverVoted Races:	0
Number Elected	1	Total Votes	121	UnderVoted Races:	0

# C-Canton Wd 4 4yr

JOHN LOVELL (NP)	23
ERIC W. SCHENCK (NP)	25

#### **Race Statistics**

Registered Voters:	168	Ballots Cast:	48	Blank Race:	0
Race Turnout Percentage:	28.57%	Possible Votes	48	OverVoted Races:	0
Number Elected	1	Total Votes	48	UnderVoted Races:	0

# C-Canton Wd 4 2yr

JEREMY PASLEY (NP) 44

### **Race Statistics**

Registered Voters:	168	Ballots Cast:	48	Blank Race:	4
Race Turnout Percentage:	28.57%	Possible Votes	48	OverVoted Races:	0
Number Elected	1	Total Votes	44	UnderVoted Races:	0



### **CANTON 2**

### **Twp Canton Super**

MELANI SEPICH (D) 156 NO CANDIDATE (NP)

#### **Race Statistics**

Registered Voters:	639	Ballots Cast:	172	Blank Race:	16
Race Turnout Percentage:	26.92%	Possible Votes	172	OverVoted Races:	0
Number Elected	1	Total Votes	156	UnderVoted Races:	0

### **Twp Canton Clerk**

C. CONKLIN-LINDSEY (D) 154 NO CANDIDATE (NP)

#### **Race Statistics**

Registered Voters:	639	Ballots Cast:	172	Blank Race:	18
Race Turnout Percentage:	26.92%	Possible Votes	172	OverVoted Races:	0
Number Elected	1	Total Votes	154	UnderVoted Races:	0

### **Twp Canton Assess**

STEVEN G. DERENZY (D) 157 NO CANDIDATE (NP)

#### **Race Statistics**

Registered Voters:	639	Ballots Cast:	172	Blank Race:	15
Race Turnout Percentage:	26.92%	Possible Votes	172	OverVoted Races:	0
Number Elected	1	Total Votes	157	UnderVoted Races:	0

### **Twp Canton Hwy**

MONTE HARRIS (D) 155 NO CANDIDATE (NP)

### **Race Statistics**

Registered Voters:	639	Ballots Cast:	172	Blank Race:	17
Race Turnout Percentage:	26.92%	Possible Votes	172	OverVoted Races:	0
Number Elected	1	Total Votes	155	UnderVoted Races:	0

# **Twp Canton Trust**

CHAD P. MURPHY (D)	122
CLINT C. PETERSON (D)	115
BRADLEY T. O'BRIEN (D)	116
MARK A. RENEAU (D)	130

NO CANDIDATE (NP)

5

### Race Statistics

Registered Voters:	639	Ballots Cast:	172	Blank Race:	20
Race Turnout Percentage:	26.92%	Possible Votes	688	OverVoted Races:	0
Number Elected	4	Total Votes	152	UnderVoted Races:	125

### **Park Canton**

KEVIN STEPHENSON (NP) 133 SUSAN L. WALTERS (NP) 106

Registered Voters:	639	Ballots Cast:	172	Blank Race:	8
Race Turnout Percentage:	26.92%	Possible Votes	344	OverVoted Races:	0
Number Elected	2	Total Votes	164	UnderVoted Races:	89



# **CANTON 2**

### **SD 66 Canton Union**

LEONARD BARNARD (NP) 146
PETER FRANCISKOVICH (NP) 123

### **Race Statistics**

Registered Voters:	639	Ballots Cast:	172	Blank Race:	8
Race Turnout Percentage:	26.92%	Possible Votes	344	OverVoted Races:	0
Number Elected	2	Total Votes	164	UnderVoted Races:	59

# CC534 Spoon Rvr 6yr

JOHN LOEBACH (NP)	60
KENT SCHLEICH (NP)	70
JERRY CREMER (NP)	51
GAYLE BLODGETT (NP)	111

#### **Race Statistics**

Registered Voters:	639	Ballots Cast:	172	Blank Race:	13
Race Turnout Percentage:	26.92%	Possible Votes	344	OverVoted Races:	0
Number Elected	2	Total Votes	159	UnderVoted Races:	26

# CC534 Spoon Rvr 2yr

BETTY TAYLOR (NP) 154

#### **Race Statistics**

Registered Voters:	639	Ballots Cast:	172	Blank Race:	18
Race Turnout Percentage:	26.92%	Possible Votes	172	OverVoted Races:	0
Number Elected	1	Total Votes	154	UnderVoted Races:	0

# **Cnty School Tax**

YES (NP)	68
NO (NP)	98

#### **Race Statistics**

Registered Voters:	639	Ballots Cast:	172	Blank Race:	6
Race Turnout Percentage:	26.92%	Possible Votes	172	OverVoted Races:	0
Number Elected	1	Total Votes	166	UnderVoted Races:	0



# **CANTON 3**

<b>C</b> -(	Can	ton	May	or
			•	

KEVIN R. MEADE (NP)	30
STEVE CAPE (NP)	14
JEFFREY A. FRITZ (NP)	53

### **Race Statistics**

Registered Voters:	483	Ballots Cast:	97	Blank Race:	0
Race Turnout Percentage:	20.08%	Possible Votes	97	OverVoted Races:	0
Number Elected	1	Total Votes	97	UnderVoted Races:	0

### **C-Canton Clerk**

DIANA L. PAVLEY (NP) 85

#### **Race Statistics**

Registered Voters:	483	Ballots Cast:	97	Blank Race:	12
Race Turnout Percentage:	20.08%	Possible Votes	97	OverVoted Races:	0
Number Elected	1	Total Votes	85	UnderVoted Races:	0

### **C-Canton Treasurer**

NICOLE A. MARTER (NP)	24
KATHLEEN A. LUKER (NP)	67

#### **Race Statistics**

Registered Voters:	483	Ballots Cast:	97	Blank Race:	6
Race Turnout Percentage:	20.08%	Possible Votes	97	OverVoted Races:	0
Number Elected	1	Total Votes	91	UnderVoted Races:	0

# C-Canton Wd 4 4yr

JOHN LOVELL (NP)	53
ERIC W. SCHENCK (NP)	40

### **Race Statistics**

Registered Voters:	483	Ballots Cast:	97	Blank Race:	4
Race Turnout Percentage:	20.08%	Possible Votes	97	OverVoted Races:	0
Number Elected	1	Total Votes	93	UnderVoted Races:	0

# C-Canton Wd 4 2yr

JEREMY PASLEY (NP) 81

#### **Race Statistics**

Registered Voters:	483	Ballots Cast:	97	Blank Race:	16
Race Turnout Percentage:	20.08%	Possible Votes	97	OverVoted Races:	0
Number Elected	1	Total Votes	81	UnderVoted Races:	0

# **Twp Canton Super**

MELANI SEPICH (D)	90
NO CANDIDATE (NP)	

Registered Voters:	497	Ballots Cast:	101	Blank Race:	11
Race Turnout Percentage:	20.32%	Possible Votes	101	OverVoted Races:	0
Number Elected	1	Total Votes	90	UnderVoted Races:	0





### **CANTON 3**

### **Twp Canton Clerk**

C. CONKLIN-LINDSEY (D) 93 NO CANDIDATE (NP)

#### **Race Statistics**

Registered Voters:	497	Ballots Cast:	101	Blank Race:	8
Race Turnout Percentage:	20.32%	Possible Votes	101	OverVoted Races:	0
Number Elected	1	Total Votes	93	UnderVoted Races:	0

### **Twp Canton Assess**

STEVEN G. DERENZY (D) 93 NO CANDIDATE (NP)

#### **Race Statistics**

Registered Voters:	497	Ballots Cast:	101	Blank Race:	8
Race Turnout Percentage:	20.32%	Possible Votes	101	OverVoted Races:	0
Number Elected	1	Total Votes	93	UnderVoted Races:	0

### **Twp Canton Hwy**

MONTE HARRIS (D) 95 NO CANDIDATE (NP)

#### **Race Statistics**

Registered Voters:	497	Ballots Cast:	101	Blank Race:	6
Race Turnout Percentage:	20.32%	Possible Votes	101	OverVoted Races:	0
Number Elected	1	Total Votes	95	UnderVoted Races:	0

### **Twp Canton Trust**

CHAD P. MURPHY (D)	78
CLINT C. PETERSON (D)	67
BRADLEY T. O'BRIEN (D)	65
MARK A. RENEAU (D)	80
NO CANDIDATE (NP)	

**Race Statistics** 

Registered Voters:	497	Ballots Cast:	101	Blank Race:	10
Race Turnout Percentage:	20.32%	Possible Votes	404	OverVoted Races:	0
Number Flected	4	Total Votes	91	UnderVoted Races:	74

### **Park Canton**

KEVIN STEPHENSON (NP)	79
SUSAN L. WALTERS (NP)	69

### Race Statistics

Registered Voters:	497	Ballots Cast:	101	Blank Race:	3
Race Turnout Percentage:	20.32%	Possible Votes	202	OverVoted Races:	0
Number Elected	2	Total Votes	98	UnderVoted Races:	48

### **SD 66 Canton Union**

LEONARD BARNARD (NP)	84
PETER FRANCISKOVICH (NP)	70

Registered Voters:	497	Ballots Cast:	101	Blank Race:	8
Race Turnout Percentage:	20.32%	Possible Votes	202	OverVoted Races:	0
Number Elected	2	Total Votes	93	UnderVoted Races:	32



# CANTON 3

# CC534 Spoon Rvr 6yr

JOHN LOEBACH (NP)	39
KENT SCHLEICH (NP)	33
JERRY CREMER (NP)	35
GAYLE BLODGETT (NP)	67

#### **Race Statistics**

Registered Voters:	497	Ballots Cast:	101	Blank Race:	9
Race Turnout Percentage:	20.32%	Possible Votes	202	OverVoted Races:	0
Number Elected	2	Total Votes	92	UnderVoted Races:	10

# CC534 Spoon Rvr 2yr

BETTY TAYLOR (NP) 87

### **Race Statistics**

Registered Voters:	497	Ballots Cast:	101	Blank Race:	14
Race Turnout Percentage:	20.32%	Possible Votes	101	OverVoted Races:	0
Number Elected	1	Total Votes	87	UnderVoted Races:	0

# **Cnty School Tax**

YES (NP)	4	6
NO (NP)	5	2

### **Race Statistics**

Registered Voters:	497	Ballots Cast:	101	Blank Race:	3
Race Turnout Percentage:	20.32%	Possible Votes	101	OverVoted Races:	0
Number Elected	1	Total Votes	98	UnderVoted Races:	0



### **CANTON 4**

### **C-Canton Mayor**

 KEVIN R. MEADE (NP)
 45

 STEVE CAPE (NP)
 39

 JEFFREY A. FRITZ (NP)
 70

#### **Race Statistics**

Registered Voters:	730	Ballots Cast:	154	Blank Race:	0
Race Turnout Percentage:	21.10%	Possible Votes	154	OverVoted Races:	0
Number Elected	1	Total Votes	154	UnderVoted Races:	0

### **C-Canton Clerk**

DIANA L. PAVLEY (NP) 138

#### **Race Statistics**

Registered Voters:	730	Ballots Cast:	154	Blank Race:	16
Race Turnout Percentage:	21.10%	Possible Votes	154	OverVoted Races:	0
Number Elected	1	Total Votes	138	UnderVoted Races:	0

### **C-Canton Treasurer**

NICOLE A. MARTER (NP) 38 KATHLEEN A. LUKER (NP) 110

#### **Race Statistics**

Registered Voters:	730	Ballots Cast:	154	Blank Race:	6
Race Turnout Percentage:	21.10%	Possible Votes	154	OverVoted Races:	0
Number Elected	1	Total Votes	148	UnderVoted Races:	0

### C-Canton Wd 4 4yr

JOHN LOVELL (NP) 93 ERIC W. SCHENCK (NP) 57

### **Race Statistics**

Registered Voters:	730	Ballots Cast:	154	Blank Race:	4
Race Turnout Percentage:	21.10%	Possible Votes	154	OverVoted Races:	0
Number Elected	1	Total Votes	150	UnderVoted Races:	0

### C-Canton Wd 4 2yr

JEREMY PASLEY (NP) 138

#### **Race Statistics**

Registered Voters:	730	Ballots Cast:	154	Blank Race:	16
Race Turnout Percentage:	21.10%	Possible Votes	154	OverVoted Races:	0
Number Elected	1	Total Votes	138	UnderVoted Races:	0

### **Twp Canton Super**

MELANI SEPICH (D) 145 NO CANDIDATE (NP)

Registered Voters:	761	Ballots Cast:	156	Blank Race:	11
Race Turnout Percentage:	20.50%	Possible Votes	156	OverVoted Races:	0
Number Elected	1	Total Votes	145	UnderVoted Races:	0





### **CANTON 4**

### **Twp Canton Clerk**

C. CONKLIN-LINDSEY (D) 145 NO CANDIDATE (NP)

#### **Race Statistics**

Registered Voters:	761	Ballots Cast:	156	Blank Race:	11
Race Turnout Percentage:	20.50%	Possible Votes	156	OverVoted Races:	0
Number Elected	1	Total Votes	145	UnderVoted Races:	0

### **Twp Canton Assess**

STEVEN G. DERENZY (D) 141 NO CANDIDATE (NP)

#### **Race Statistics**

Registered Voters:	761	Ballots Cast:	156	Blank Race:	15
Race Turnout Percentage:	20.50%	Possible Votes	156	OverVoted Races:	0
Number Elected	1	Total Votes	141	UnderVoted Races:	0

### **Twp Canton Hwy**

MONTE HARRIS (D) 142 NO CANDIDATE (NP)

#### **Race Statistics**

Registered Voters:	761	Ballots Cast:	156	Blank Race:	14
Race Turnout Percentage:	20.50%	Possible Votes	156	OverVoted Races:	0
Number Elected	1	Total Votes	142	UnderVoted Races:	0

### **Twp Canton Trust**

CHAD P. MURPHY (D)	110
CLINT C. PETERSON (D)	99
BRADLEY T. O'BRIEN (D)	95
MARK A. RENEAU (D)	104
NO CANDIDATE (ND)	

### NO CANDIDATE (NP)

#### **Race Statistics**

Registered Voters:	761	Ballots Cast:	156	Blank Race:	16
Race Turnout Percentage:	20.50%	Possible Votes	624	OverVoted Races:	0
Number Elected	4	Total Votes	140	UnderVoted Races:	152

### **Park Canton**

KEVIN STEPHENSON (NP)	106
SUSAN L. WALTERS (NP)	90

### Race Statistics

Registered Voters:	761	Ballots Cast:	156	Blank Race:	12
Race Turnout Percentage:	20.50%	Possible Votes	312	OverVoted Races:	0
Number Elected	2	Total Votes	144	UnderVoted Races:	92

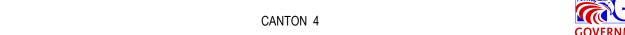
### **SD 66 Canton Union**

LEONARD BARNARD (NP)	129
PETER FRANCISKOVICH (NP)	102

### **Race Statistics**

11

Registered Voters:	761	Ballots Cast:	156	Blank Race:	10
Race Turnout Percentage:	20.50%	Possible Votes	312	OverVoted Races:	0
Number Elected	2	Total Votes	146	UnderVoted Races:	61





# **CANTON 4**

# CC534 Spoon Rvr 6yr

JOHN LOEBACH (NP)	60
KENT SCHLEICH (NP)	75
JERRY CREMER (NP)	52
GAYLE BLODGETT (NP)	84

### **Race Statistics**

Registered Voters:	761	Ballots Cast:	156	Blank Race:	7
Race Turnout Percentage:	20.50%	Possible Votes	312	OverVoted Races:	0
Number Elected	2	Total Votes	149	UnderVoted Races:	27

# CC534 Spoon Rvr 2yr

BETTY TAYLOR (NP) 142

### **Race Statistics**

Registered Voters:	761	Ballots Cast:	156	Blank Race:	14
Race Turnout Percentage:	20.50%	Possible Votes	156	OverVoted Races:	0
Number Elected	1	Total Votes	142	UnderVoted Races:	0

# **Cnty School Tax**

YES (NP)	61
NO (NP)	91

### **Race Statistics**

Registered Voters:	761	Ballots Cast:	156	Blank Race:	4
Race Turnout Percenta	age: 20.50%	Possible Votes	156	OverVoted Races:	0
Number Elected	1	Total Votes	152	UnderVoted Races:	0



# **CANTON 5**

C-Canton May	or/
--------------	-----

KEVIN R. MEADE (NP)	69
STEVE CAPE (NP)	35
JEFFREY A. FRITZ (NP)	95

### **Race Statistics**

Registered Voters:	757	Ballots Cast:	200	Blank Race:	1
Race Turnout Percentage:	26.42%	Possible Votes	200	OverVoted Races:	0
Number Elected	1	Total Votes	199	UnderVoted Races:	0

### **C-Canton Clerk**

DIANA L. PAVLEY (NP) 178

#### **Race Statistics**

Registered Voters:	757	Ballots Cast:	200	Blank Race:	22
Race Turnout Percentage:	26.42%	Possible Votes	200	OverVoted Races:	0
Number Elected	1	Total Votes	178	UnderVoted Races:	0

### **C-Canton Treasurer**

NICOLE A. MARTER (NP)	52
KATHLEEN A. LUKER (NP)	141

#### **Race Statistics**

Registered Voters:	757	Ballots Cast:	200	Blank Race:	7
Race Turnout Percentage:	26.42%	Possible Votes	200	OverVoted Races:	0
Number Elected	1	Total Votes	193	UnderVoted Races:	0

### **C-Canton Ward 3**

GERALD W. ELLIS (NP)	79
ROSOLINO PULEO (NP)	89

### **Race Statistics**

Registered Voters:	670	Ballots Cast:	172	Blank Race:	4
Race Turnout Percentage:	25.67%	Possible Votes	172	OverVoted Races:	0
Number Elected	1	Total Votes	168	UnderVoted Races:	0

# C-Canton Wd 4 4yr

JOHN LOVELL (NP)	14
ERIC W. SCHENCK (NP)	11

#### **Race Statistics**

Registered Voters:	87	Ballots Cast:	28	Blank Race:	2
Race Turnout Percentage:	32.18%	Possible Votes	28	OverVoted Races:	1
Number Elected	1	Total Votes	26	UnderVoted Races:	0

# C-Canton Wd 4 2yr

JEREMY PASLEY (NP) 20

Registered Voters:	87	Ballots Cast:	28	Blank Race:	8
Race Turnout Percentage:	32.18%	Possible Votes	28	OverVoted Races:	0
Number Elected	1	Total Votes	20	UnderVoted Races:	0





### **CANTON 5**

### **Twp Canton Super**

MELANI SEPICH (D) 182 NO CANDIDATE (NP)

#### **Race Statistics**

Registered Voters:	845	Ballots Cast:	212	Blank Race:	30
Race Turnout Percentage:	25.09%	Possible Votes	212	OverVoted Races:	0
Number Elected	1	Total Votes	182	UnderVoted Races:	0

### **Twp Canton Clerk**

C. CONKLIN-LINDSEY (D) 180 NO CANDIDATE (NP)

#### **Race Statistics**

Registered Voters:	845	Ballots Cast:	212	Blank Race:	32
Race Turnout Percentage:	25.09%	Possible Votes	212	OverVoted Races:	0
Number Elected	1	Total Votes	180	UnderVoted Races:	0

### Twp Canton Assess

STEVEN G. DERENZY (D) NO CANDIDATE (NP)

#### **Race Statistics**

Registered Voters:	845	Ballots Cast:	212	Blank Race:	37
Race Turnout Percentage:	25.09%	Possible Votes	212	OverVoted Races:	0
Number Elected	1	Total Votes	175	UnderVoted Races:	0

### **Twp Canton Hwy**

MONTE HARRIS (D) 182 NO CANDIDATE (NP)

### **Race Statistics**

Registered Voters:	845	Ballots Cast:	212	Blank Race:	30
Race Turnout Percentage:	25.09%	Possible Votes	212	OverVoted Races:	0
Number Elected	1	Total Votes	182	UnderVoted Races:	0

# **Twp Canton Trust**

CHAD P. MURPHY (D)	148
CLINT C. PETERSON (D)	124
BRADLEY T. O'BRIEN (D)	126
MARK A. RENEAU (D)	151

NO CANDIDATE (NP)

14

### **Race Statistics**

Registered Voters:	845	Ballots Cast:	212	Blank Race:	23
Race Turnout Percentage:	25.09%	Possible Votes	848	OverVoted Races:	0
Number Elected	4	Total Votes	189	UnderVoted Races:	207

### **Park Canton**

KEVIN STEPHENSON (NP) 140 SUSAN L. WALTERS (NP) 129

Registered Voters:	845	Ballots Cast:	212	Blank Race:	19
Race Turnout Percentage:	25.09%	Possible Votes	424	OverVoted Races:	0
Number Elected	2	Total Votes	193	UnderVoted Races:	117





# **CANTON 5**

### **SD 66 Canton Union**

LEONARD BARNARD (NP) 163
PETER FRANCISKOVICH (NP) 137

### **Race Statistics**

Registered Voters:	845	Ballots Cast:	212	Blank Race:	21
Race Turnout Percentage:	25.09%	Possible Votes	424	OverVoted Races:	0
Number Elected	2	Total Votes	191	UnderVoted Races:	82

# CC534 Spoon Rvr 6yr

JOHN LOEBACH (NP)	69
KENT SCHLEICH (NP)	96
JERRY CREMER (NP)	58
GAYLE BLODGETT (NP)	123

#### **Race Statistics**

Registered Voters:	845	Ballots Cast:	212	Blank Race:	22
Race Turnout Percentage:	25.09%	Possible Votes	424	OverVoted Races:	0
Number Elected	2	Total Votes	190	UnderVoted Races:	34

# CC534 Spoon Rvr 2yr

BETTY TAYLOR (NP) 173

#### **Race Statistics**

Registered Voters:	845	Ballots Cast:	212	Blank Race:	39
Race Turnout Percentage:	25.09%	Possible Votes	212	OverVoted Races:	0
Number Elected	1	Total Votes	173	UnderVoted Races:	0

# **Cnty School Tax**

YES (NP)	80
NO (NP)	119

#### **Race Statistics**

Registered Voters:	845	Ballots Cast:	212	Blank Race:	13
Race Turnout Percentage:	25.09%	Possible Votes	212	OverVoted Races:	0
Number Elected	1	Total Votes	199	UnderVoted Races:	0



### **CANTON 6**

C-(	Ca	ntc	n I	۷la	or/
				-	,

KEVIN R. MEADE (NP) 73
STEVE CAPE (NP) 20
JEFFREY A. FRITZ (NP) 66

### **Race Statistics**

Registered Voters:	530	Ballots Cast:	159	Blank Race:	0
Race Turnout Percentage:	30.00%	Possible Votes	159	OverVoted Races:	0
Number Elected	1	Total Votes	159	UnderVoted Races:	0

### **C-Canton Clerk**

DIANA L. PAVLEY (NP) 138

#### **Race Statistics**

Registered Voters:	530	Ballots Cast:	159	Blank Race:	21
Race Turnout Percentage:	30.00%	Possible Votes	159	OverVoted Races:	0
Number Elected	1	Total Votes	138	UnderVoted Races:	0

### **C-Canton Treasurer**

NICOLE A. MARTER (NP)	37
KATHLEEN A. LUKER (NP)	119

#### **Race Statistics**

Registered Voters:	530	Ballots Cast:	159	Blank Race:	3
Race Turnout Percentage:	30.00%	Possible Votes	159	OverVoted Races:	0
Number Elected	1	Total Votes	156	UnderVoted Races:	0

### **C-Canton Ward 3**

GERALD W. ELLIS (NP)	87
ROSOLINO PULEO (NP)	68

### **Race Statistics**

Registered Voters:	530	Ballots Cast:	159	Blank Race:	4
Race Turnout Percentage:	30.00%	Possible Votes	159	OverVoted Races:	0
Number Elected	1	Total Votes	155	UnderVoted Races:	0

# **Twp Canton Super**

MELANI SEPICH (D)	145
NO CANDIDATE (NP)	

#### **Race Statistics**

Registered Voters:	540	Ballots Cast:	161	Blank Race:	16
Race Turnout Percentage:	29.81%	Possible Votes	161	OverVoted Races:	0
Number Elected	1	Total Votes	145	UnderVoted Races:	0

# **Twp Canton Clerk**

C. CONKLIN-LINDSEY (D)	143
NO CANDIDATE (NP)	

Registered Voters:	540	Ballots Cast:	161	Blank Race:	18
Race Turnout Percenta	ge: 29.81%	Possible Votes	161	OverVoted Races:	0
Number Elected	1	Total Votes	143	UnderVoted Races:	0





### **CANTON 6**

### **Twp Canton Assess**

STEVEN G. DERENZY (D) 145 NO CANDIDATE (NP)

#### **Race Statistics**

Registered Voters:	540	Ballots Cast:	161	Blank Race:	16
Race Turnout Percentage:	29.81%	Possible Votes	161	OverVoted Races:	0
Number Elected	1	Total Votes	145	UnderVoted Races:	0

### **Twp Canton Hwy**

MONTE HARRIS (D) 143 NO CANDIDATE (NP)

#### **Race Statistics**

Registered Voters:	540	Ballots Cast:	161	Blank Race:	18
Race Turnout Percentage:	29.81%	Possible Votes	161	OverVoted Races:	0
Number Elected	1	Total Votes	143	UnderVoted Races:	0

# **Twp Canton Trust**

CHAD P. MURPHY (D)	101
CLINT C. PETERSON (D)	108
BRADLEY T. O'BRIEN (D)	100
MARK A. RENEAU (D)	120
NO CANDIDATE (NP)	

#### **Race Statistics**

Registered Voters:	540	Ballots Cast:	161	Blank Race:	15
Race Turnout Percentage:	29.81%	Possible Votes	644	OverVoted Races:	0
Number Elected	4	Total Votes	146	UnderVoted Races:	155

### **Park Canton**

KEVIN STEPHENSON (NP)	125
SUSAN L. WALTERS (NP)	84

#### **Race Statistics**

Registered Voters:	540	Ballots Cast:	161	Blank Race:	13
Race Turnout Percentage:	29.81%	Possible Votes	322	OverVoted Races:	0
Number Elected	2	Total Votes	148	UnderVoted Races:	87

### **SD 66 Canton Union**

LEONARD BARNARD (NP)	131
PETER FRANCISKOVICH (NP)	115

### Race Statistics

Registered Voters:	540	Ballots Cast:	161	Blank Race:	13
Race Turnout Percentage:	29.81%	Possible Votes	322	OverVoted Races:	0
Number Elected	2	Total Votes	148	UnderVoted Races:	50

### CC534 Spoon Rvr 6yr

JOHN LOEBACH (NP)	58
KENT SCHLEICH (NP)	73
JERRY CREMER (NP)	40
GAYLE BLODGETT (NP)	102

#### **Race Statistics**

Registered Voters:	540	Ballots Cast:	161	Blank Race:	10
Race Turnout Percentage:	29.81%	Possible Votes	322	OverVoted Races:	0
Number Elected	2	Total Votes	151	UnderVoted Races:	29



# **CANTON 6**

# CC534 Spoon Rvr 2yr

BETTY TAYLOR (NP) 140

#### **Race Statistics**

Registered Voters:	540	Ballots Cast:	161	Blank Race:	21
Race Turnout Percentage:	29.81%	Possible Votes	161	OverVoted Races:	0
Number Elected	1	Total Votes	140	UnderVoted Races:	0

# **Cnty School Tax**

YES (NP)	84
NO (NP)	73

#### **Race Statistics**

Registered Voters:	540	Ballots Cast:	161	Blank Race:	4
Race Turnout Percentage:	29.81%	Possible Votes	161	OverVoted Races:	0
Number Elected	1	Total Votes	157	UnderVoted Races:	0



# **CANTON 7**

# **C-Canton Mayor**

KEVIN R. MEADE (NP)	47
STEVE CAPE (NP)	39
JEFFREY A. FRITZ (NP)	57

### **Race Statistics**

Registered Voters:	660	Ballots Cast:	143	Blank Race:	0
Race Turnout Percentage:	21.67%	Possible Votes	143	OverVoted Races:	0
Number Elected	1	Total Votes	143	UnderVoted Races:	0

### **C-Canton Clerk**

DIANA L. PAVLEY (NP) 128

#### **Race Statistics**

Registered Voters:	660	Ballots Cast:	143	Blank Race:	15
Race Turnout Percentage:	21.67%	Possible Votes	143	OverVoted Races:	0
Number Elected	1	Total Votes	128	UnderVoted Races:	0

### **C-Canton Treasurer**

NICOLE A. MARTER (NP)	48
KATHLEEN A. LUKER (NP)	85

#### **Race Statistics**

Registered Voters:	660	Ballots Cast:	143	Blank Race:	10
Race Turnout Percentage:	21.67%	Possible Votes	143	OverVoted Races:	0
Number Elected	1	Total Votes	133	UnderVoted Races:	0

### **C-Canton Ward 3**

GERALD W. ELLIS (NP)	84
ROSOLINO PULEO (NP)	54

### **Race Statistics**

Registered Voters:	660	Ballots Cast:	143	Blank Race:	5
Race Turnout Percentage:	21.67%	Possible Votes	143	OverVoted Races:	0
Number Elected	1	Total Votes	138	UnderVoted Races:	0

### **Twp Canton Super**

MELANI SEPICH (I	D)	124
NO CANDIDATE (N	NP)	

#### **Race Statistics**

Registered Voters:	684	Ballots Cast:	143	Blank Race:	19
Race Turnout Percentage:	20.91%	Possible Votes	143	OverVoted Races:	0
Number Elected	1	Total Votes	124	UnderVoted Races:	0

# **Twp Canton Clerk**

C. CONKLIN-LINDSEY (D)	123
NO CANDIDATE (NP)	

Registered Voters:	684	Ballots Cast:	143	Blank Race:	20
Race Turnout Percentage:	20.91%	Possible Votes	143	OverVoted Races:	0
Number Elected	1	Total Votes	123	UnderVoted Races:	0





### **CANTON 7**

STEVEN G. DERENZY (D) 126 NO CANDIDATE (NP)

#### **Race Statistics**

Registered Voters:	684	Ballots Cast:	143	Blank Race:	17
Race Turnout Percentage:	20.91%	Possible Votes	143	OverVoted Races:	0
Number Elected	1	Total Votes	126	UnderVoted Races:	0

### **Twp Canton Hwy**

MONTE HARRIS (D) 127 NO CANDIDATE (NP)

#### **Race Statistics**

Registered Voters:	684	Ballots Cast:	143	Blank Race:	16
Race Turnout Percentage:	20.91%	Possible Votes	143	OverVoted Races:	0
Number Elected	1	Total Votes	127	UnderVoted Races:	0

# **Twp Canton Trust**

CHAD P. MURPHY (D)	98
CLINT C. PETERSON (D)	87
BRADLEY T. O'BRIEN (D)	87
MARK A. RENEAU (D)	97
NO CANDIDATE (NP)	

#### **Race Statistics**

Registered Voters:	684	Ballots Cast:	143	Blank Race:	16
Race Turnout Percentage:	20.91%	Possible Votes	572	OverVoted Races:	0
Number Elected	4	Total Votes	127	UnderVoted Races:	139

### **Park Canton**

KEVIN STEPHENSON (NP)	92
SUSAN L. WALTERS (NP)	95

### **Race Statistics**

Registered Voters:	684	Ballots Cast:	143	Blank Race:	12
Race Turnout Percentage:	20.91%	Possible Votes	286	OverVoted Races:	0
Number Elected	2	Total Votes	131	UnderVoted Races:	75

### **SD 66 Canton Union**

LEONARD BARNARD (NP)	107
PETER FRANCISKOVICH (NP)	94

### Race Statistics

Registered Voters:	684	Ballots Cast:	143	Blank Race:	11
Race Turnout Percentage:	20.91%	Possible Votes	286	OverVoted Races:	0
Number Elected	2	Total Votes	132	UnderVoted Races:	63

### CC534 Spoon Rvr 6yr

JOHN LOEBACH (NP)	61
KENT SCHLEICH (NP)	59
JERRY CREMER (NP)	36
GAYLE BLODGETT (NP)	75

#### **Race Statistics**

Registered Voters:	684	Ballots Cast:	143	Blank Race:	12
Race Turnout Percentage:	20.91%	Possible Votes	286	OverVoted Races:	0
Number Elected	2	Total Votes	131	UnderVoted Races:	31



# **CANTON 7**

# CC534 Spoon Rvr 2yr

BETTY TAYLOR (NP) 124

#### **Race Statistics**

Registered Voters:	684	Ballots Cast:	143	Blank Race:	19
Race Turnout Percentage:	20.91%	Possible Votes	143	OverVoted Races:	0
Number Elected	1	Total Votes	124	UnderVoted Races:	0

# **Cnty School Tax**

YES (NP)	49
NO (NP)	62

### **Race Statistics**

Registered Voters:	684	Ballots Cast:	143	Blank Race:	32
Race Turnout Percentage:	20.91%	Possible Votes	143	OverVoted Races:	0
Number Elected	1	Total Votes	111	UnderVoted Races:	0



# **CANTON 8**

C-Canton May	or/
--------------	-----

KEVIN R. MEADE (NP)	63
STEVE CAPE (NP)	20
JEFFREY A. FRITZ (NP)	61

### **Race Statistics**

Registered Voters:	499	Ballots Cast:	146	Blank Race:	2
Race Turnout Percentage:	29.26%	Possible Votes	146	OverVoted Races:	0
Number Elected	1	Total Votes	144	UnderVoted Races:	0

### **C-Canton Clerk**

DIANA L. PAVLEY (NP) 125

#### **Race Statistics**

Registered Voters:	499	Ballots Cast:	146	Blank Race:	21
Race Turnout Percentage:	29.26%	Possible Votes	146	OverVoted Races:	0
Number Elected	1	Total Votes	125	UnderVoted Races:	0

### **C-Canton Treasurer**

NICOLE A. MARTER (NP)	44
KATHLEEN A. LUKER (NP)	97

### **Race Statistics**

Registered Voters:	499	Ballots Cast:	146	Blank Race:	5
Race Turnout Percentage:	29.26%	Possible Votes	146	OverVoted Races:	0
Number Elected	1	Total Votes	141	UnderVoted Races:	0

### **C-Canton Ward 2**

CRAIG WEST (NP)	65
ERIC C. ARNOLD (NP)	24
TAD PUTRICH (NP)	53

### **Race Statistics**

Registered Voters:	499	Ballots Cast:	146	Blank Race:	4
Race Turnout Percentage:	29.26%	Possible Votes	146	OverVoted Races:	0
Number Elected	1	Total Votes	142	UnderVoted Races:	0

# **Twp Canton Super**

MELANI SEPICH (D)	131
NO CANDIDATE (NP)	

### **Race Statistics**

Registered Voters:	554	Ballots Cast:	158	Blank Race:	27
Race Turnout Percentage:	28.52%	Possible Votes	158	OverVoted Races:	0
Number Elected	1	Total Votes	131	UnderVoted Races:	0

# **Twp Canton Clerk**

C. CONKLIN-LINDSEY (D)	132
NO CANDIDATE (NP)	

Registered Voters:	554	Ballots Cast:	158	Blank Race:	26
Race Turnout Percentage:	28.52%	Possible Votes	158	OverVoted Races:	0
Number Elected	1	Total Votes	132	UnderVoted Races:	0





### **CANTON 8**

### **Twp Canton Assess**

STEVEN G. DERENZY (D) 133 NO CANDIDATE (NP)

#### **Race Statistics**

Registered Voters:	554	Ballots Cast:	158	Blank Race:	25
Race Turnout Percentage:	28.52%	Possible Votes	158	OverVoted Races:	0
Number Elected	1	Total Votes	133	UnderVoted Races:	0

### **Twp Canton Hwy**

MONTE HARRIS (D) 134 NO CANDIDATE (NP)

#### **Race Statistics**

Registered Voters:	554	Ballots Cast:	158	Blank Race:	24
Race Turnout Percentage:	28.52%	Possible Votes	158	OverVoted Races:	0
Number Elected	1	Total Votes	134	UnderVoted Races:	0

# **Twp Canton Trust**

CHAD P. MURPHY (D)	110
CLINT C. PETERSON (D)	101
BRADLEY T. O'BRIEN (D)	106
MARK A. RENEAU (D)	109
NO CANDIDATE (NP)	

#### **Race Statistics**

Registered Voters:	554	Ballots Cast:	158	Blank Race:	20
Race Turnout Percentage:	28.52%	Possible Votes	632	OverVoted Races:	0
Number Elected	4	Total Votes	138	UnderVoted Races:	126

### **Park Canton**

KEVIN STEPHENSON (NP)	127
SUSAN L. WALTERS (NP)	103

#### **Race Statistics**

Registered Voters:	554	Ballots Cast:	158	Blank Race:	9
Race Turnout Percentage:	28.52%	Possible Votes	316	OverVoted Races:	0
Number Elected	2	Total Votes	149	UnderVoted Races:	68

### **SD 66 Canton Union**

LEONARD BARNARD (NP)	135
PETER FRANCISKOVICH (NP)	115

### Race Statistics

Registered Voters:	554	Ballots Cast:	158	Blank Race:	9
Race Turnout Percentage:	28.52%	Possible Votes	316	OverVoted Races:	0
Number Elected	2	Total Votes	149	UnderVoted Races:	48

### CC534 Spoon Rvr 6yr

JOHN LOEBACH (NP)	56
KENT SCHLEICH (NP)	69
JERRY CREMER (NP)	40
GAYLE BLODGETT (NP)	92

#### **Race Statistics**

Registered Voters:	554	Ballots Cast:	158	Blank Race:	17
Race Turnout Percentage:	28.52%	Possible Votes	316	OverVoted Races:	0
Number Elected	2	Total Votes	141	UnderVoted Races:	25



# **CANTON 8**

# CC534 Spoon Rvr 2yr

BETTY TAYLOR (NP) 139

#### **Race Statistics**

Registered Voters:	554	Ballots Cast:	158	Blank Race:	19
Race Turnout Percentage:	28.52%	Possible Votes	158	OverVoted Races:	0
Number Elected	1	Total Votes	139	UnderVoted Races:	0

# **Cnty School Tax**

YES (NP)	70
NO (NP)	85

#### **Race Statistics**

Registered Voters:	554	Ballots Cast:	158	Blank Race:	3
Race Turnout Percentage:	28.52%	Possible Votes	158	OverVoted Races:	0
Number Elected	1	Total Votes	155	UnderVoted Races:	0



### **CANTON 9**

### **C-Canton Mayor**

 KEVIN R. MEADE (NP)
 0

 STEVE CAPE (NP)
 0

 JEFFREY A. FRITZ (NP)
 0

#### **Race Statistics**

Registered Voters: Ballots Cast: Blank Race:
Race Turnout Percentage: % Possible Votes OverVoted Races:
Number Elected Total Votes UnderVoted Races:

### **C-Canton Clerk**

DIANA L. PAVLEY (NP) 0

#### **Race Statistics**

Registered Voters: Ballots Cast: Blank Race:
Race Turnout Percentage: % Possible Votes OverVoted Races:
Number Elected Total Votes UnderVoted Races:

### **C-Canton Treasurer**

NICOLE A. MARTER (NP) 0
KATHLEEN A. LUKER (NP) 0

#### **Race Statistics**

Registered Voters: Ballots Cast: Blank Race:
Race Turnout Percentage: % Possible Votes OverVoted Races:
Number Elected Total Votes UnderVoted Races:

### **C-Canton Ward 2**

CRAIG WEST (NP) 0
ERIC C. ARNOLD (NP) 0
TAD PUTRICH (NP) 0

#### **Race Statistics**

Registered Voters: Ballots Cast: Blank Race:
Race Turnout Percentage: % Possible Votes OverVoted Races:
Number Elected Total Votes UnderVoted Races:

### **V-Norris Pres**

RICHARD L. MYERS (IND) 18

#### **Race Statistics**

Registered Voters: 51 Ballots Cast: 19 Blank Race: 1 Race Turnout Percentage: 37.25% Possible Votes 19 OverVoted Races: 0 Number Elected **Total Votes** UnderVoted Races: 18 0

### V-Norris Clerk

KENDEE DELONG (IND) 15

### **Race Statistics**

Registered Voters:51Ballots Cast:19Blank Race:4Race Turnout Percentage:37.25%Possible Votes19OverVoted Races:0Number Elected1Total Votes15UnderVoted Races:0



25



# **CANTON 9**

V-Norris Trust 4y
-------------------

GREGORY S. WARD (IND)	7
BRENDA STANLEY (IND)	11
BOBBIE J. FULLER (IND)	15
DAVID C. ATCHLEY (IND)	10

#### **Race Statistics**

Registered Voters:	51	Ballots Cast:	19	Blank Race:	0
Race Turnout Percentage:	37.25%	Possible Votes	57	OverVoted Races:	0
Number Elected	3	Total Votes	19	UnderVoted Races:	14

### V-Norris Trust 2yr

DAVID AULD (IND) 18

#### **Race Statistics**

Registered Voters:	51	Ballots Cast:	19	Blank Race:	1
Race Turnout Percentage:	37.25%	Possible Votes	19	OverVoted Races:	0
Number Elected	1	Total Votes	18	UnderVoted Races:	0

# **Twp Canton Super**

MELANI SEPICH (D)	37
NO CANDIDATE (NP)	

#### **Race Statistics**

Registered Voters:	193	Ballots Cast:	46	Blank Race:	9
Race Turnout Percentage:	23.83%	Possible Votes	46	OverVoted Races:	0
Number Elected	1	Total Votes	37	UnderVoted Races:	0

# **Twp Canton Clerk**

C. CONKLIN-LINDSEY (D)	36
NO CANDIDATE (NP)	

### **Race Statistics**

Registered Voters:	193	Ballots Cast:	46	Blank Race:	10
Race Turnout Percentage:	23.83%	Possible Votes	46	OverVoted Races:	0
Number Elected	1	Total Votes	36	UnderVoted Races:	0

# **Twp Canton Assess**

STEVEN G. DERENZY (D)	36
NO CANDIDATE (NP)	

### **Race Statistics**

Registered Voters:	193	Ballots Cast:	46	Blank Race:	10
Race Turnout Percentage:	23.83%	Possible Votes	46	OverVoted Races:	0
Number Elected	1	Total Votes	36	UnderVoted Races:	0

# **Twp Canton Hwy**

MONTE HARRIS (D)	40
NO CANDIDATE (NP)	

Registered Voters:	193	Ballots Cast:	46	Blank Race:	6
Race Turnout Percentage:	23.83%	Possible Votes	46	OverVoted Races:	0
Number Elected	1	Total Votes	40	UnderVoted Races:	0





	C	ANTON	9		
		vp Canton Tru			
		•			
	CHAD P. MU		29		
		TERSON (D)	30		
		O'BRIEN (D)	33		
	MARK A. RE	` '	25		
	NO CANDID	ATE (NP)			
		Race Statistics			_
Registered Voters: Race Turnout Percentage Number Elected	193 e: 23.83% 4	Ballots Cast: Possible Votes Total Votes	46 184 41	Blank Race: OverVoted Races: UnderVoted Races:	5 0 47
		<b>Park Canton</b>			
	KEVIN STEF	PHENSON (NP)	37		
	SUSAN L. W	ALTERS (NP)	27		
		Race Statistics			
Registered Voters:	193	Ballots Cast:	46	Blank Race:	3
Race Turnout Percentage Number Elected	e: 23.83 % 2	Possible Votes Total Votes	92 43	OverVoted Races: UnderVoted Races:	0 22
Trainisor Elected		66 Canton Ur		Chack Voted Nacco.	
	_		_		
		SARNARD (NP)	35		
	PETER FRA	NCISKOVICH (NP)	31		
		Race Statistics			
Desistans d Vatara	102	Dellata Casti	46	Dlank Dage	F
Registered Voters: Race Turnout Percentage	193 - 23.83%	Ballots Cast: Possible Votes	46 92	Blank Race: OverVoted Races:	5 0
Number Elected	2	Total Votes	41	UnderVoted Races:	16
	CC5	34 Spoon Rv	r 6vr		
	JOHN LOEB	-	16		
	KENT SCHL	. ,	19		
	JERRY CRE	` '	10		
		DDGETT (NP)	29		
		Race Statistics			
Registered Votors	193	Ballots Cast:	46	Blank Race:	4
Registered Voters: Race Turnout Percentage		Possible Votes	92	OverVoted Races:	0
Number Elected	2	Total Votes	42	UnderVoted Races:	10
	CC5	34 Spoon Rv	r 2vr		
	BETTY TAY	-	37		
Race Statistics					
Registered Voters:	193	Ballots Cast:	46	Blank Race:	9
Race Turnout Percentage		Possible Votes	46	OverVoted Races:	0
Number Elected	1	Total Votes	37	UnderVoted Races:	0
	С	nty School Ta	ax		
	YES (NP)		28		
	NO (NP)		17		
		Race Statistics			
Registered Voters:	193	Ballots Cast:	46	Blank Race:	1
Race Turnout Percentage		Possible Votes	46	OverVoted Races:	0
Number Elected	1	Total Votes	45	UnderVoted Races:	0



27 CANTON 9

# **CANTON 10**

C-Canton May	or/
--------------	-----

KEVIN R. MEADE (NP)	44
STEVE CAPE (NP)	26
JEFFREY A. FRITZ (NP)	78

### **Race Statistics**

Registered Voters:	606	Ballots Cast:	150	Blank Race:	2
Race Turnout Percentage	e: 24.75%	Possible Votes	150	OverVoted Races:	0
Number Elected	1	Total Votes	148	UnderVoted Races:	0

### **C-Canton Clerk**

DIANA L. PAVLEY (NP) 131

#### **Race Statistics**

Registered Voters:	606	Ballots Cast:	150	Blank Race:	19
Race Turnout Percentage:	24.75%	Possible Votes	150	OverVoted Races:	0
Number Elected	1	Total Votes	131	UnderVoted Races:	0

### **C-Canton Treasurer**

NICOLE A. MARTER (NP)	51
KATHLEEN A. LUKER (NP)	95

#### **Race Statistics**

Registered Voters:	606	Ballots Cast:	150	Blank Race:	4
Race Turnout Percentage:	24.75%	Possible Votes	150	OverVoted Races:	0
Number Elected	1	Total Votes	146	UnderVoted Races:	0

### **C-Canton Ward 1**

JAMES W. HARTFORD (NP)	38
JIM NELSON (NP)	110

### **Race Statistics**

Registered Voters:	606	Ballots Cast:	150	Blank Race:	2
Race Turnout Percentage:	24.75%	Possible Votes	150	OverVoted Races:	0
Number Elected	1	Total Votes	148	UnderVoted Races:	0

### **Twp Canton Super**

MELANI SEPICH (D)	132
NO CANDIDATE (NP)	

#### **Race Statistics**

Registered Voters:	619	Ballots Cast:	153	Blank Race:	21
Race Turnout Percentage:	24.72%	Possible Votes	153	OverVoted Races:	0
Number Elected	1	Total Votes	132	UnderVoted Races:	0

# **Twp Canton Clerk**

C. CONKLIN-LINDSEY (D)	136
NO CANDIDATE (NP)	

Registered Voters:	619	Ballots Cast:	153	Blank Race:	17
Race Turnout Percentage:	24.72%	Possible Votes	153	OverVoted Races:	0
Number Elected	1	Total Votes	136	UnderVoted Races:	0





### **CANTON 10**

### **Twp Canton Assess**

STEVEN G. DERENZY (D) 136 NO CANDIDATE (NP)

#### **Race Statistics**

Registered Voters:	619	Ballots Cast:	153	Blank Race:	17
Race Turnout Percentage:	24.72%	Possible Votes	153	OverVoted Races:	0
Number Elected	1	Total Votes	136	UnderVoted Races:	0

### **Twp Canton Hwy**

MONTE HARRIS (D) 137 NO CANDIDATE (NP)

#### **Race Statistics**

Registered Voters:	619	Ballots Cast:	153	Blank Race:	16
Race Turnout Percentage:	24.72%	Possible Votes	153	OverVoted Races:	0
Number Elected	1	Total Votes	137	UnderVoted Races:	0

# **Twp Canton Trust**

CHAD P. MURPHY (D)	104
CLINT C. PETERSON (D)	99
BRADLEY T. O'BRIEN (D)	99
MARK A. RENEAU (D)	120
NO CANDIDATE (NP)	

#### **Race Statistics**

Registered Voters:	619	Ballots Cast:	153	Blank Race:	17
Race Turnout Percentage:	24.72%	Possible Votes	612	OverVoted Races:	0
Number Elected	4	Total Votes	136	UnderVoted Races:	122

### **Park Canton**

KEVIN STEPHENSON (NP)	117
SUSAN L. WALTERS (NP)	83

### **Race Statistics**

Registered Voters:	619	Ballots Cast:	153	Blank Race:	14
Race Turnout Percentage:	24.72%	Possible Votes	306	OverVoted Races:	0
Number Elected	2	Total Votes	139	UnderVoted Races:	78

### **SD 66 Canton Union**

LEONARD BARNARD (NP)	116
PETER FRANCISKOVICH (NP)	109

### **Race Statistics**

Registered Voters:	619	Ballots Cast:	153	Blank Race:	15
Race Turnout Percentage:	24.72%	Possible Votes	306	OverVoted Races:	0
Number Elected	2	Total Votes	138	UnderVoted Races:	51

### CC534 Spoon Rvr 6yr

JOHN LOEBACH (NP)	45
KENT SCHLEICH (NP)	68
JERRY CREMER (NP)	38
GAYLE BLODGETT (NP)	96

Registered Voters:	619	Ballots Cast:	153	Blank Race:	14
Race Turnout Percentage:	24.72%	Possible Votes	306	OverVoted Races:	0
Number Elected	2	Total Votes	139	UnderVoted Races:	31





# **CANTON 10**

# CC534 Spoon Rvr 2yr

BETTY TAYLOR (NP) 129

#### **Race Statistics**

Registered Voters:	619	Ballots Cast:	153	Blank Race:	24
Race Turnout Percentage:	24.72%	Possible Votes	153	OverVoted Races:	0
Number Elected	1	Total Votes	129	UnderVoted Races:	0

# **Cnty School Tax**

YES (NP)	68
NO (NP)	79

#### **Race Statistics**

Registered Voters:	619	Ballots Cast:	153	Blank Race:	6
Race Turnout Percentage:	24.72%	Possible Votes	153	OverVoted Races:	0
Number Elected	1	Total Votes	147	UnderVoted Races:	0



### **ASTORIA 1**

### **V-Astoria Pres**

BRIAN D. BUCHER (CON) 147

#### **Race Statistics**

Registered Voters:	466	Ballots Cast:	179	Blank Race:	32
Race Turnout Percentage:	38.41%	Possible Votes	179	OverVoted Races:	0
Number Elected	1	Total Votes	147	UnderVoted Races:	0

### V-Astoria Clerk

JUDY S. BEAIRD (CON) 164

### **Race Statistics**

Registered Voters:	466	Ballots Cast:	179	Blank Race:	15
Race Turnout Percentage:	38.41%	Possible Votes	179	OverVoted Races:	0
Number Elected	1	Total Votes	164	UnderVoted Races:	0

### V-Astoria Trust 4yr

BONNIE S. WHITE (CON)	139
C. NADINE GROVES (CON)	149
ROBBIN L. KOST (CON)	119

#### **Race Statistics**

Registered Voters:	466	Ballots Cast:	179	Blank Race:	10
Race Turnout Percentage:	38.41%	Possible Votes	537	OverVoted Races:	0
Number Elected	3	Total Votes	169	UnderVoted Races:	100

### V-Astoria Trust 2yr

No Candidate (NP)

#### **Race Statistics**

Registered Voters:		Ballots Cast:	Blank Race:
Race Turnout Percentage:	%	Possible Votes	OverVoted Races:
Number Elected		Total Votes	UnderVoted Races:

### **Twp Astoria Super**

GARTH E. CRIPE (D)	181
NO CANDIDATE (NP)	

### **Race Statistics**

Registered Voters:	559	Ballots Cast:	220	Blank Race:	39
Race Turnout Percentage:	39.36%	Possible Votes	220	OverVoted Races:	0
Number Elected	1	Total Votes	181	UnderVoted Races:	0

### **Twp Astoria Clerk**

NO CANDIDATE (NP)

193

Registered Voters:	559	Ballots Cast:	220	Blank Race:	27
Race Turnout Percentage:	39.36%	Possible Votes	220	OverVoted Races:	0
Number Elected	1	Total Votes	193	UnderVoted Races:	0





# **ASTORIA 1**

### **Twp Astoria Assess**

NO CANDIDATE (NP)

NO CANDIDATE (NP)

### **Race Statistics**

Registered Voters:		Ballots Cast:	Blank Race:
Race Turnout Percentage:	%	Possible Votes	OverVoted Races:
Number Elected		Total Votes	UnderVoted Races:

# **Twp Astoria Hwy**

NORMAN B. GORSUCH (D)	52
CHARLES BOLLINGER (R)	163

#### **Race Statistics**

Registered Voters:	559	Ballots Cast:	220	Blank Race:	5
Race Turnout Percentage:	39.36%	Possible Votes	220	OverVoted Races:	0
Number Elected	1	Total Votes	215	UnderVoted Races:	0

# **Twp Astoria Trust**

WILLIAM W. DANNER (D)	118
ROGER A. LINDSEY (D)	116
JASON BOLLINGER (R)	143
BARRY BECK (R)	105
JODIE KOST (R)	122
DONALD WATSON (R)	136

#### **Race Statistics**

Registered Voters:	559	Ballots Cast:	220	Blank Race:	3
Race Turnout Percentage:	39.36%	Possible Votes	880	OverVoted Races:	0
Number Elected	4	Total Votes	217	UnderVoted Races:	128

### **Park Astoria**

No Candidate (NP)

#### **Race Statistics**

Registered Voters:		Ballots Cast:	Blank Race:
Race Turnout Percentage:	%	Possible Votes	OverVoted Races:
Number Elected		Total Votes	UnderVoted Races:

### Lib Astoria Full

EMILY MILLER (NP)	183
TAMMY PETERMAN (NP)	123

#### **Race Statistics**

Registered Voters:	545	Ballots Cast:	217	Blank Race:	15
Race Turnout Percentage:	39.82%	Possible Votes	434	OverVoted Races:	0
Number Elected	2	Total Votes	202	UnderVoted Races:	98

# Lib Astoria 4yr

BARBARA MILLER (NP)	174
ROSEMARY PERDEW (NP)	146

Registered Voters:	545	Ballots Cast:	217	Blank Race:	12
Race Turnout Percentage:	39.82%	Possible Votes	434	OverVoted Races:	0
Number Elected	2	Total Votes	205	UnderVoted Races:	90



# **ASTORIA 1**

### **CUSD 1 Astoria**

Woodland	Township	3NI /	(NID)
vvoodiand	TOWISHID	JIN I	INT)

. , ,	
CHRIS SHAW (NP)	129
ROBERT BLICKENSTAFF (NP)	110
Astoria Township 3N (NP)	
PETER EGLETON (NP)	135
R. DEAN SOUTHERD (NP)	109
JENNIFER BRINEY (NP)	139
Pleasant Township 4N (NP)	
ROBIN J. DUNBAR (NP)	108

#### **Race Statistics**

Registered Voters:	545	Ballots Cast:	217	Blank Race:	7
Race Turnout Percentage:	39.82%	Possible Votes	868	OverVoted Races:	2
Number Elected	4	Total Votes	210	UnderVoted Races:	102

### CUSD 2 VIT

Vermont Township 4N (NP)

BOB COULTER (NP)	0
Farmers Township 5N (NP)	
LARRY E. PAYNE (NP)	0
Pleasant Township 4N (NP)	
ROBERT LASCELLES (NP)	3

#### **Race Statistics**

Registered Voters:	14	Ballots Cast:	3	Blank Race:	0
Race Turnout Percentage:	21.43%	Possible Votes	9	OverVoted Races:	0
Number Elected	3	Total Votes	3	UnderVoted Races:	6

# CC534 Spoon Rvr 6yr

JOHN LOEBACH (NP)	61
KENT SCHLEICH (NP)	91
JERRY CREMER (NP)	71
GAYLE BLODGETT (NP)	86

### **Race Statistics**

Registered Voters:	559	Ballots Cast:	220	Blank Race:	54
Race Turnout Percentage:	39.36%	Possible Votes	440	OverVoted Races:	0
Number Elected	2	Total Votes	166	UnderVoted Races:	23

# CC534 Spoon Rvr 2yr

BETTY TAYLOR (NP) 161

### **Race Statistics**

Registered Voters:	559	Ballots Cast:	220	Blank Race:	59
Race Turnout Percentage:	39.36%	Possible Votes	220	OverVoted Races:	0
Number Elected	1	Total Votes	161	UnderVoted Races:	0

# **ESR Fulton Schuyler**

SALLY S. BAIR (NP)	186
DELORES POSTIN (NP)	131
FRANCIS WILSON (NP)	119

Registered Voters:	559	Ballots Cast:	220	Blank Race:	20
Race Turnout Percentage:	39.36%	Possible Votes	660	OverVoted Races:	0
Number Elected	3	Total Votes	200	UnderVoted Races:	164



# **ASTORIA 1**

# **Cnty School Tax**

YES (NP)	91
NO (NP)	117

#### **Race Statistics**

Registered Voters:	559	Ballots Cast:	220	Blank Race:	12
Race Turnout Percentage:	39.36%	Possible Votes	220	OverVoted Races:	0
Number Elected	1	Total Votes	208	UnderVoted Races:	0

# **V-Astoria Electric**

YES (NP)	109
NO (NP)	54

### **Race Statistics**

Registered Voters:	466	Ballots Cast:	179	Blank Race:	16
Race Turnout Percentage:	38.41%	Possible Votes	179	OverVoted Races:	0
Number Elected	1	Total Votes	163	UnderVoted Races:	0



34 ASTORIA 1

### **ASTORIA 2**

### **V-Astoria Pres**

BRIAN D. BUCHER (CON) 90

#### **Race Statistics**

Registered Voters:	291	Ballots Cast:	104	Blank Race:	14
Race Turnout Percentage:	35.74%	Possible Votes	104	OverVoted Races:	0
Number Elected	1	Total Votes	90	UnderVoted Races:	0

### V-Astoria Clerk

JUDY S. BEAIRD (CON) 93

### **Race Statistics**

Registered Voters:	291	Ballots Cast:	104	Blank Race:	11
Race Turnout Percentage:	35.74%	Possible Votes	104	OverVoted Races:	0
Number Elected	1	Total Votes	93	UnderVoted Races:	0

### V-Astoria Trust 4yr

BONNIE S. WHITE (CON)	67
C. NADINE GROVES (CON)	77
ROBBIN L. KOST (CON)	78

#### **Race Statistics**

Registered Voters:	291	Ballots Cast:	104	Blank Race:	10
Race Turnout Percentage:	35.74%	Possible Votes	312	OverVoted Races:	0
Number Elected	3	Total Votes	94	UnderVoted Races:	60

### V-Astoria Trust 2yr

No Candidate (NP)

#### **Race Statistics**

Registered Voters:		Ballots Cast:	Blank Race:
Race Turnout Percentage:	%	Possible Votes	OverVoted Races:
Number Elected		Total Votes	UnderVoted Races:

# **Twp Astoria Super**

GARTH E. CRIPE (D)	129
NO CANDIDATE (NP)	

### Race Statistics

Registered Voters:	415	Ballots Cast:	161	Blank Race:	32
Race Turnout Percentage:	38.80%	Possible Votes	161	OverVoted Races:	0
Number Elected	1	Total Votes	129	UnderVoted Races:	0

### **Twp Astoria Clerk**

NO CANDIDATE (NP)

146

Registered Voters:	415	Ballots Cast:	161	Blank Race:	15
Race Turnout Percentage:	38.80%	Possible Votes	161	OverVoted Races:	0
Number Elected	1	Total Votes	146	UnderVoted Races:	0



### **ASTORIA 2**

### Twp Astoria Assess

NO CANDIDATE (NP)

NO CANDIDATE (NP)

#### **Race Statistics**

Registered Voters: Ballots Cast: Blank Race:
Race Turnout Percentage: % Possible Votes OverVoted Races:
Number Elected Total Votes UnderVoted Races:

### Twp Astoria Hwy

NORMAN B. GORSUCH (D) 49 CHARLES BOLLINGER (R) 110

#### **Race Statistics**

Ballots Cast: Registered Voters: 415 161 Blank Race: 2 Race Turnout Percentage: 38.80% Possible Votes 161 OverVoted Races: 0 Number Elected **Total Votes** 159 UnderVoted Races: 0

### **Twp Astoria Trust**

WILLIAM W. DANNER (D)	83
ROGER A. LINDSEY (D)	80
JASON BOLLINGER (R)	93
BARRY BECK (R)	64
JODIE KOST (R)	94
DONALD WATSON (R)	104

#### **Race Statistics**

Registered Voters: 415 Ballots Cast: 161 Blank Race: 7
Race Turnout Percentage: 38.80% Possible Votes 644 OverVoted Races: 0
Number Elected 4 Total Votes 154 UnderVoted Races: 98

### **Park Astoria**

No Candidate (NP)

#### **Race Statistics**

Registered Voters: Ballots Cast: Blank Race:
Race Turnout Percentage: % Possible Votes OverVoted Races:
Number Elected Total Votes UnderVoted Races:

### Lib Astoria Full

EMILY MILLER (NP) 132 TAMMY PETERMAN (NP) 90

### Race Statistics

Registered Voters: 415 Ballots Cast: 161 Blank Race: 14 Race Turnout Percentage: 38.80% Possible Votes 322 OverVoted Races: 0 **Total Votes** Number Elected 147 UnderVoted Races: 72

### Lib Astoria 4yr

BARBARA MILLER (NP) 129 ROSEMARY PERDEW (NP) 104

### **Race Statistics**

161 Registered Voters: 415 **Ballots Cast:** Blank Race: 9 Race Turnout Percentage: 38.80% Possible Votes 322 OverVoted Races: 0 Total Votes UnderVoted Races: Number Elected 152 71 2



## **ASTORIA 2**

### **CUSD 1 Astoria**

Woodland Township 3N (NP)	
CHRIS SHAW (NP)	95
ROBERT BLICKENSTAFF (NP)	90
Astoria Township 3N (NP)	
PETER EGLETON (NP)	96
R. DEAN SOUTHERD (NP)	80
JENNIFER BRINEY (NP)	99
Pleasant Township 4N (NP)	
ROBIN J. DUNBAR (NP)	85

#### **Race Statistics**

Registered Voters:	415	Ballots Cast:	161	Blank Race:	4
Race Turnout Percentage:	38.80%	Possible Votes	644	OverVoted Races:	0
Number Elected	4	Total Votes	157	UnderVoted Races:	83

## CC534 Spoon Rvr 6yr

JOHN LOEBACH (NP)	45
KENT SCHLEICH (NP)	54
JERRY CREMER (NP)	41
GAYLE BLODGETT (NP)	78

### **Race Statistics**

Registered Voters:	415	Ballots Cast:	161	Blank Race:	44
Race Turnout Percentage:	38.80%	Possible Votes	322	OverVoted Races:	0
Number Elected	2	Total Votes	117	UnderVoted Races:	16

## CC534 Spoon Rvr 2yr

BETTY TAYLOR (NP) 122

### **Race Statistics**

Registered Voters:	415	Ballots Cast:	161	Blank Race:	39
Race Turnout Percentage:	38.80%	Possible Votes	161	OverVoted Races:	0
Number Elected	1	Total Votes	122	UnderVoted Races:	0

## **ESR Fulton Schuyler**

SALLY S. BAIR (NP)	139
DELORES POSTIN (NP)	79
FRANCIS WILSON (NP)	76

### **Race Statistics**

Registered Voters:	415	Ballots Cast:	161	Blank Race:	16
Race Turnout Percentage:	38.80%	Possible Votes	483	OverVoted Races:	0
Number Elected	3	Total Votes	145	UnderVoted Races:	141

## **Cnty School Tax**

YES (NP)	70
NO (NP)	85

Registered Voters:	415	Ballots Cast:	161	Blank Race:	6
Race Turnout Percentage:	38.80%	Possible Votes	161	OverVoted Races:	0
Number Elected	1	Total Votes	155	UnderVoted Races:	0





## **ASTORIA 2**

## **V-Astoria Electric**

YES (NP) 56 NO (NP) 35

### **Race Statistics**

Registered Voters:	291	Ballots Cast:	104	Blank Race:	13
Race Turnout Percentage:	35.74%	Possible Votes	104	OverVoted Races:	0
Number Elected	1	Total Votes	91	UnderVoted Races:	0



38 ASTORIA 2

## **BANNER**

V-Banner Pres	V.	.Ra	nn	er	Pre	2
---------------	----	-----	----	----	-----	---

KENNETH FULLER (PEO) 25

#### **Race Statistics**

Registered Voters:	96	Ballots Cast:	39	Blank Race:	14
Race Turnout Percentage:	40.63%	Possible Votes	39	OverVoted Races:	0
Number Elected	1	Total Votes	25	UnderVoted Races:	0

## **V-Banner Trust**

MIKE FONTANA (PEO)	26
RICHARD HOLLOWAY (PEO)	22
ALEX FULLER (PEO)	25

### **Race Statistics**

Registered Voters:	96	Ballots Cast:	39	Blank Race:	7
Race Turnout Percentage:	40.63%	Possible Votes	117	OverVoted Races:	0
Number Elected	3	Total Votes	32	UnderVoted Races:	23

## **Twp Banner Super**

NO CANDIDATE (NP)

MARY LOU ROUNDS (R) 101

### **Race Statistics**

Registered Voters:	276	Ballots Cast:	116	Blank Race:	15
Race Turnout Percentage:	42.03%	Possible Votes	116	OverVoted Races:	0
Number Elected	1	Total Votes	101	UnderVoted Races:	0

## **Twp Banner Clerk**

٧	VANDA TIMMONS (D)	97
N	NO CANDIDATE (NP)	

### **Race Statistics**

Registered Voters:	276	Ballots Cast:	116	Blank Race:	19
Race Turnout Percentage:	42.03%	Possible Votes	116	OverVoted Races:	0
Number Elected	1	Total Votes	97	UnderVoted Races:	0

## **Twp Banner Hwy**

RICHARD BALL (D)	94
MARION HARPER (R)	20

### **Race Statistics**

Registered Voters:	276	Ballots Cast:	116	Blank Race:	2
Race Turnout Percentage:	42.03%	Possible Votes	116	OverVoted Races:	0
Number Elected	1	Total Votes	114	UnderVoted Races:	0

## **Twp Banner Trust**

JERRY GANIEANY (D)	58
MICHAEL BALL (D)	71
JASON SCHRODT (D)	74
DEANNA WILLIAMS (D)	74
NANCY HOLLOWAY (R)	47
ROBERTA FRANCISKOVIC (IND)	54

### **Race Statistics**

Registered Voters:	276	Ballots Cast:	116	Blank Race:	2
Race Turnout Percentage:	42.03%	Possible Votes	464	OverVoted Races:	0
Number Elected	4	Total Votes	114	UnderVoted Races:	78



39 BANNER

## **BANNER**

Lib Alpha Park	Li	b	Al	p	ha	P	ark
----------------	----	---	----	---	----	---	-----

TAMARA RUTH (NP) 5
Write-in (NP) 0

#### **Race Statistics**

Registered Voters:	16	Ballots Cast:	5	Blank Race:	0
Race Turnout Percentage:	31.25%	Possible Votes	10	OverVoted Races:	0
Number Elected	2	Total Votes	5	UnderVoted Races:	5

### **SD 66 Canton Union**

LEONARD BARNARD (NP) 74
PETER FRANCISKOVICH (NP) 71

#### **Race Statistics**

Registered Voters:	260	Ballots Cast:	111	Blank Race:	18
Race Turnout Percentage:	42.69%	Possible Votes	222	OverVoted Races:	0
Number Elected	2	Total Votes	93	UnderVoted Races:	41

## CUSD 327 Illini 2yr

BYRON SONDGEROTH (NP)

#### **Race Statistics**

Registered Voters:	16	Ballots Cast:	5	Blank Race:	0
Race Turnout Percentage:	31.25%	Possible Votes	5	OverVoted Races:	0
Number Elected	1	Total Votes	5	UnderVoted Races:	0

## CUSD 327 Illini 4yr

DANIEL HORDESKY (NP)	0
MATT RADEMAKER (NP)	3
STEPHEN NOFSINGER (NP)	0
DENNIS BROWN (NP)	3
ALEX GIFTOS (NP)	1
STAN SCOTT (NP)	2

### **Race Statistics**

Registered Voters:	16	Ballots Cast:	5	Blank Race:	0
Race Turnout Percentage:	31.25%	Possible Votes	15	OverVoted Races:	2
Number Elected	3	Total Votes	5	UnderVoted Races:	0

## CC534 Spoon Rvr 6yr

JOHN LOEBACH (NP)	35
KENT SCHLEICH (NP)	49
JERRY CREMER (NP)	33
GAYLE BLODGETT (NP)	59

### **Race Statistics**

Registered Voters:	276	Ballots Cast:	116	Blank Race:	18
Race Turnout Percentage:	42.03%	Possible Votes	232	OverVoted Races:	0
Number Elected	2	Total Votes	98	UnderVoted Races:	20

## CC534 Spoon Rvr 2yr

BETTY TAYLOR (NP) 95

Registered Voters:	276	Ballots Cast:	116	Blank Race:	21
Race Turnout Percentage:	42.03%	Possible Votes	116	OverVoted Races:	0
Number Elected	1	Total Votes	95	UnderVoted Races:	0





## **BANNER**

## **ESR 6yr Peoria**

Write-in (NP)

### **Race Statistics**

Registered Voters:	16	Ballots Cast:	5	Blank Race:	4
Race Turnout Percentage:	31.25%	Possible Votes	10	OverVoted Races:	0
Number Elected	2	Total Votes	1	UnderVoted Races:	1

## **ESR 4yr Peoria**

MARK KEMPER (NP)	4
Write-in (NP)	0

### **Race Statistics**

Registered Voters:	16	Ballots Cast:	5	Blank Race:	1
Race Turnout Percentage:	31.25%	Possible Votes	10	OverVoted Races:	0
Number Elected	2	Total Votes	4	UnderVoted Races:	4

## **Cnty School Tax**

YES (NP)	46
NO (NP)	66

### **Race Statistics**

Registered Voters:	276	Ballots Cast:	116	Blank Race:	4
Race Turnout Percentage:	42.03%	Possible Votes	116	OverVoted Races:	0
Number Elected	1	Total Votes	112	UnderVoted Races:	0



41 BANNER

## **BERNADOTTE**

## **Twp Brndtt Super**

NO CANDIDATE	(NP)
--------------	------

BLAIR MASON (R) 85

### **Race Statistics**

Registered Voters:	183	Ballots Cast:	98	Blank Race:	13
Race Turnout Percentage:	53.55%	Possible Votes	98	OverVoted Races:	0
Number Elected	1	Total Votes	85	UnderVoted Races:	0

### **Twp Brndtt Clerk**

REBECCA SHUMAKER (D) 81
NO CANDIDATE (NP)

#### **Race Statistics**

Registered Voters:	183	Ballots Cast:	98	Blank Race:	17
Race Turnout Percentage:	53.55%	Possible Votes	98	OverVoted Races:	0
Number Elected	1	Total Votes	81	UnderVoted Races:	0

## **Twp Brndtt Hwy**

IVAN BROWN (D)	49
ROY SLATER, JR. (R)	46

### **Race Statistics**

Registered Voters:	183	Ballots Cast:	98	Blank Race:	3
Race Turnout Percentage:	53.55%	Possible Votes	98	OverVoted Races:	0
Number Elected	1	Total Votes	95	UnderVoted Races:	0

## **Twp Brndtt Trust**

JACK R. DEUSHANE (D)	56
GREGORY LASSWELL (D)	49
MICHAEL PARKER (D)	32
BRETT CHAMBERS (D)	52
RICHARD CLEER (R)	57
NICHOLAS CLEER (R)	45
GREGORY VAULTONBURG (R)	32

#### **Race Statistics**

F	Registered Voters:	183	Ballots Cast:	98	Blank Race:	3
F	Race Turnout Percentage:	53.55%	Possible Votes	392	OverVoted Races:	0
1	Number Elected	4	Total Votes	95	UnderVoted Races:	57

### MTA Dist 3

NANCY J. RODDIS (D) 81

### **Race Statistics**

Registered Voters:	183	Ballots Cast:	98	Blank Race:	17
Race Turnout Percentage:	53.55%	Possible Votes	98	OverVoted Races:	0
Number Elected	1	Total Votes	81	UnderVoted Races:	0

### **Lib Lewistown**

CHRIS HAGIE (NP) 14

### **Race Statistics**

Registered Voters:	45	Ballots Cast:	20	Blank Race:	6
Race Turnout Percentage:	44.44%	Possible Votes	40	OverVoted Races:	0
Number Elected	2	Total Votes	14	UnderVoted Races:	14



42 BERNADOTTE

## **BERNADOTTE**

## Lib Spoon Rvr Full

E. BRUCE STARBUCK (NP) 34

#### **Race Statistics**

Registered Voters:	63	Ballots Cast:	38	Blank Race:	4
Race Turnout Percentage:	60.32%	Possible Votes	76	OverVoted Races:	0
Number Elected	2	Total Votes	34	UnderVoted Races:	34

## Lib Spoon Rvr 2yr

ALICE KUZNIAR (NP) 33

### **Race Statistics**

Registered Voters:	63	Ballots Cast:	38	Blank Race:	5
Race Turnout Percentage:	60.32%	Possible Votes	76	OverVoted Races:	0
Number Elected	2	Total Votes	33	UnderVoted Races:	33

### CUSD 2 VIT

Vermont Township 4N (NP)

BOB COULTER (NP)	25
Farmers Township 5N (NP)	
LARRY E. PAYNE (NP)	26
Pleasant Township 4N (NP)	
ROBERT LASCELLES (NP)	31

### **Race Statistics**

Registered Voters:	75	Ballots Cast:	40	Blank Race:	4
Race Turnout Percentage:	53.33%	Possible Votes	120	OverVoted Races:	0
Number Elected	3	Total Votes	36	UnderVoted Races:	26

### **CUSD 3 Fulton**

Cass Township 6N Ran (NP)

,	
DEBORA DEAKIN (NP)	28
Bernadotte Township (NP)	
DAWN STAMBAUGH (NP)	29
Putman Township 6N R (NP)	
CONNIE DAVIS (NP)	25
Joshua Township 7N R (NP)	
SUE MCCANCE (NP)	25

### **Race Statistics**

Registered Voters:	63	Ballots Cast:	38	Blank Race:	0
Race Turnout Percentage:	60.32%	Possible Votes	152	OverVoted Races:	0
Number Elected	4	Total Votes	38	UnderVoted Races:	45

## **CUSD 97 Lewistown**

TED MYETICH (NP)	5
SCOTT E. CRIPE (NP)	11
STEVE JOHNSON (NP)	7
TOM SHAFER (NP)	12
DALE SHAEFFER (NP)	11
DIANA HUFF (NP)	12
DAVID LEGRANDE (NP)	5

#### **Race Statistics**

Registered Voters:	45	Ballots Cast:	20	Blank Race:	0
Race Turnout Percentage:	44.44%	Possible Votes	80	OverVoted Races:	0
Number Elected	4	Total Votes	20	UnderVoted Races:	17



43 BERNADOTTE

## **BERNADOTTE**

CC534 Spoon	Rvr	6yr
-------------	-----	-----

JOHN LOEBACH (NP)	23
KENT SCHLEICH (NP)	45
JERRY CREMER (NP)	32
GAYLE BLODGETT (NP)	47

#### **Race Statistics**

Registered Voters:	183	Ballots Cast:	98	Blank Race:	13
Race Turnout Percentage:	53.55%	Possible Votes	196	OverVoted Races:	0
Number Elected	2	Total Votes	85	UnderVoted Races:	23

## CC534 Spoon Rvr 2yr

BETTY TAYLOR (NP) 7

### **Race Statistics**

Registered Voters:	183	Ballots Cast:	98	Blank Race:	19
Race Turnout Percentage:	53.55%	Possible Votes	98	OverVoted Races:	0
Number Elected	1	Total Votes	79	UnderVoted Races:	0

## **ESR Fulton Schuyler**

SALLY S. BAIR (NP)	65
DELORES POSTIN (NP)	68
FRANCIS WILSON (NP)	42

### **Race Statistics**

Registered Voters:	183	Ballots Cast:	98	Blank Race:	19
Race Turnout Percentage:	53.55%	Possible Votes	294	OverVoted Races:	0
Number Elected	3	Total Votes	79	UnderVoted Races:	62

## **Cnty School Tax**

YES (NP)	46
NO (NP)	43

### **Race Statistics**

Registered Voters:	183	Ballots Cast:	98	Blank Race:	9
Race Turnout Percentage:	53.55%	Possible Votes	98	OverVoted Races:	0
Number Elected	1	Total Votes	89	UnderVoted Races:	0

## **Fire Smithfld Prop**

YES (NP)	17
NO (NP)	18

### **Race Statistics**

Registered Voters:	58	Ballots Cast:	36	Blank Race:	1
Race Turnout Percentage:	62.07%	Possible Votes	36	OverVoted Races:	0
Number Elected	1	Total Votes	35	UnderVoted Races:	0



44 BERNADOTTE

## **BUCKHEART 1**

<b>C-Canton Mayor</b>	C-Canton	Mayor
-----------------------	----------	-------

KEVIN R. MEADE (NP)2STEVE CAPE (NP)3JEFFREY A. FRITZ (NP)3

### **Race Statistics**

Registered Voters:	29	Ballots Cast:	8	Blank Race:	0
Race Turnout Percentage:	27.59%	Possible Votes	8	OverVoted Races:	0
Number Elected	1	Total Votes	8	UnderVoted Races:	0

## **C-Canton Clerk**

DIANA L. PAVLEY (NP) 6

#### **Race Statistics**

Registered Voters:	29	Ballots Cast:	8	Blank Race:	2
Race Turnout Percentage:	27.59%	Possible Votes	8	OverVoted Races:	0
Number Elected	1	Total Votes	6	UnderVoted Races:	0

### **C-Canton Treasurer**

NICOLE A. MARTER (NP)	2
KATHLEEN A. LUKER (NP)	6

### **Race Statistics**

Registered Voters:	29	Ballots Cast:	8	Blank Race:	0
Race Turnout Percentage:	27.59%	Possible Votes	8	OverVoted Races:	0
Number Elected	1	Total Votes	8	UnderVoted Races:	0

### **C-Canton Ward 3**

GERALD W. ELLIS (NP)	7
ROSOLINO PULEO (NP)	1

### **Race Statistics**

Registered Voters:	29	Ballots Cast:	8	Blank Race:	0
Race Turnout Percentage:	27.59%	Possible Votes	8	OverVoted Races:	0
Number Elected	1	Total Votes	8	UnderVoted Races:	0

## V-Dunfermline Pres

DOUG BENTZINGER (CIT) 42

#### **Race Statistics**

Registered Voters:	226	Ballots Cast:	47	Blank Race:	5
Race Turnout Percentage:	20.80%	Possible Votes	47	OverVoted Races:	0
Number Elected	1	Total Votes	42	UnderVoted Races:	0

### **V-Dunfermline Clerk**

W. MAE CROTTS (CIT) 45

Registered Voters:	226	Ballots Cast:	47	Blank Race:	2
Race Turnout Percentage:	20.80%	Possible Votes	47	OverVoted Races:	0
Number Elected	1	Total Votes	45	UnderVoted Races:	0



## **BUCKHEART 1**

		•		_	4
V-	ı( l	ınteı	rmlin	e Iri	ıst

GARY BOUC (CIT)	40
JUSTIN HOWARTER (CIT)	36
TERRY WILSON (CIT)	38
RICHARD STAGE (CIT)	11

#### **Race Statistics**

Registered Voters:	226	Ballots Cast:	47	Blank Race:	1
Race Turnout Percentage:	20.80%	Possible Votes	141	OverVoted Races:	0
Number Elected	3	Total Votes	46	UnderVoted Races:	13

## Twp Bckhrt Super

FRANK T. SHUBERT (D) 61
NO CANDIDATE (NP)

#### **Race Statistics**

Registered Voters:	361	Ballots Cast:	71	Blank Race:	10
Race Turnout Percentage:	19.67%	Possible Votes	71	OverVoted Races:	0
Number Elected	1	Total Votes	61	UnderVoted Races:	0

## **Twp Bckhrt Clerk**

TERESA WHITE (D) 62 NO CANDIDATE (NP)

### **Race Statistics**

Registered Voters:	361	Ballots Cast:	71	Blank Race:	9
Race Turnout Percentage:	19.67%	Possible Votes	71	OverVoted Races:	0
Number Elected	1	Total Votes	62	UnderVoted Races:	0

## **Twp Bckhrt Assess**

No Candidate (NP)

### **Race Statistics**

Registered Voters:		Ballots Cast:	Blank Race:
Race Turnout Percentage:	%	Possible Votes	OverVoted Races:
Number Elected		Total Votes	UnderVoted Races:

## **Twp Bckhrt Hwy**

GALE SMITH (D)	61
NO CANDIDATE (NP)	

### **Race Statistics**

Registered Voters:	361	Ballots Cast:	71	Blank Race:	10
Race Turnout Percentage:	19.67%	Possible Votes	71	OverVoted Races:	0
Number Elected	1	Total Votes	61	UnderVoted Races:	0

## **Twp Bckhrt Trust**

MARC HESS (D)	57
VERLE WARD (D)	57
KYLE HARRIS (D)	58
CURT GREEN (D)	46
NO CANDIDATE (ND)	

NO CANDIDATE (NP)

#### **Race Statistics**

Registered Voters:	361	Ballots Cast:	71	Blank Race:	6
Race Turnout Percentage:	19.67%	Possible Votes	284	OverVoted Races:	0
Number Elected	4	Total Votes	65	UnderVoted Races:	42



## **BUCKHEART 1**

### **Lib Lewistown**

CHRIS HAGIE (NP) 38

### **Race Statistics**

Registered Voters:	267	Ballots Cast:	59	Blank Race:	21
Race Turnout Percentage:	22.10%	Possible Votes	118	OverVoted Races:	0
Number Elected	2	Total Votes	38	UnderVoted Races:	38

### **SD 66 Canton Union**

LEONARD BARNARD (NP)	52
PETER FRANCISKOVICH (NP)	54

### **Race Statistics**

Registered Voters:	361	Ballots Cast:	71	Blank Race:	10
Race Turnout Percentage:	19.67%	Possible Votes	142	OverVoted Races:	0
Number Elected	2	Total Votes	61	UnderVoted Races:	16

## CC534 Spoon Rvr 6yr

JOHN LOEBACH (NP)	22
KENT SCHLEICH (NP)	32
JERRY CREMER (NP)	14
GAYLE BLODGETT (NP)	42

### **Race Statistics**

Registered Voters:	361	Ballots Cast:	71	Blank Race:	13
Race Turnout Percentage:	19.67%	Possible Votes	142	OverVoted Races:	1
Number Elected	2	Total Votes	58	UnderVoted Races:	4

## CC534 Spoon Rvr 2yr

BETTY TAYLOR (NP) 52

### **Race Statistics**

Registered Voters:	361	Ballots Cast:	71	Blank Race:	19
Race Turnout Percentage:	19.67%	Possible Votes	71	OverVoted Races:	0
Number Elected	1	Total Votes	52	UnderVoted Races:	0

## **Cnty School Tax**

YES (NP)	21
NO (NP)	43

### **Race Statistics**

Registered Voters:	361	Ballots Cast:	71	Blank Race:	1
Race Turnout Percentage:	19.67%	Possible Votes	71	OverVoted Races:	0
Number Elected	1	Total Votes	70	UnderVoted Races:	0



## **BUCKHEART 2**

## **C-Canton Mayor**

KEVIN R. MEADE (NP)0STEVE CAPE (NP)1JEFFREY A. FRITZ (NP)1

### **Race Statistics**

Registered Voters:	11	Ballots Cast:	2	Blank Race:	0
Race Turnout Percentage:	18.18%	Possible Votes	2	OverVoted Races:	0
Number Elected	1	Total Votes	2	UnderVoted Races:	0

### **C-Canton Clerk**

DIANA L. PAVLEY (NP) 2

### **Race Statistics**

Registered Voters:	11	Ballots Cast:	2	Blank Race:	0
Race Turnout Percentage:	18.18%	Possible Votes	2	OverVoted Races:	0
Number Elected	1	Total Votes	2	UnderVoted Races:	0

### **C-Canton Treasurer**

NICOLE A. MARTER (NP)	0
KATHLEEN A. LUKER (NP)	2

### **Race Statistics**

Registered Voters:	11	Ballots Cast:	2	Blank Race:	0
Race Turnout Percentage:	18.18%	Possible Votes	2	OverVoted Races:	0
Number Elected	1	Total Votes	2	UnderVoted Races:	0

### **C-Canton Ward 3**

GERALD W. ELLIS (NP)	1
ROSOLINO PULEO (NP)	1

### **Race Statistics**

Registered Voters:	11	Ballots Cast:	2	Blank Race:	0
Race Turnout Percentage:	18.18%	Possible Votes	2	OverVoted Races:	0
Number Elected	1	Total Votes	2	UnderVoted Races:	0

## **V-St David Pres**

JASON A. MYETICH (IND) 112

### Race Statistics

Registered Voters:	394	Ballots Cast:	145	Blank Race:	33
Race Turnout Percentage:	36.80%	Possible Votes	145	OverVoted Races:	0
Number Elected	1	Total Votes	112	UnderVoted Races:	0

### V-St David Clerk

ROSELLA M. WELLS (IND) 123

### **Race Statistics**

Registered Voters:	394	Ballots Cast:	145	Blank Race:	22
Race Turnout Percentage:	36.80%	Possible Votes	145	OverVoted Races:	0
Number Elected	1	Total Votes	123	UnderVoted Races:	0



## **BUCKHEART 2**

V-St Dvd Trust 4yr	•
--------------------	---

BILLY J. WEST (IND)	57
DIXIE R. HART (IND)	65
DAVID E. VAUGHN (IND)	87
BRYAN L. RODDIS (IND)	64
BRYCE PASLEY (IND)	75

### **Race Statistics**

Registered Voters:	394	Ballots Cast:	145	Blank Race:	8
Race Turnout Percentage:	36.80%	Possible Votes	435	OverVoted Races:	0
Number Elected	3	Total Votes	137	UnderVoted Races:	63

## V-St Dvd Trust 2yr

MATHEW LILLIE (IND)	22
BECKY J. SAPPINGTON (IND)	41
RASCHELL HARRISON (IND)	21
Write-in (NP)	50

#### **Race Statistics**

Registered Voters:	394	Ballots Cast:	145	Blank Race:	11
Race Turnout Percentage:	36.80%	Possible Votes	145	OverVoted Races:	0
Number Elected	1	Total Votes	134	UnderVoted Races:	0

## **Twp Bckhrt Super**

FRANK T. SHUBERT (D)	121
NO CANDIDATE (NP)	

### **Race Statistics**

Registered Voters:	475	Ballots Cast:	155	Blank Race:	34
Race Turnout Percentage:	32.63%	Possible Votes	155	OverVoted Races:	0
Number Elected	1	Total Votes	121	UnderVoted Races:	0

## Twp Bckhrt Clerk

_	TERESA WHITE (D)	125
1	NO CANDIDATE (NP)	

#### **Race Statistics**

Registered Voters:	475	Ballots Cast:	155	Blank Race:	30
Race Turnout Percentage:	32.63%	Possible Votes	155	OverVoted Races:	0
Number Elected	1	Total Votes	125	UnderVoted Races:	0

## **Twp Bckhrt Assess**

No Candidate (NP)

### Race Statistics

Registered Voters:		Ballots Cast:	Blank Race:
Race Turnout Percentage:	%	Possible Votes	OverVoted Races:
Number Elected		Total Votes	UnderVoted Races:

## **Twp Bckhrt Hwy**

GALE SMITH (D)	133
NO CANDIDATE (NP)	

### **Race Statistics**

Registered Voters:	475	Ballots Cast:	155	Blank Race:	22
Race Turnout Percentage:	32.63%	Possible Votes	155	OverVoted Races:	0
Number Elected	1	Total Votes	133	UnderVoted Races:	0



## **BUCKHEART 2**

## **Twp Bckhrt Trust**

MARC HESS (D)	110
VERLE WARD (D)	107
KYLE HARRIS (D)	95
CURT GREEN (D)	109

NO CANDIDATE (NP)

### **Race Statistics**

Registered Voters:	475	Ballots Cast:	155	Blank Race:	16
Race Turnout Percentage:	32.63%	Possible Votes	620	OverVoted Races:	0
Number Elected	4	Total Votes	139	UnderVoted Races:	135

### **Lib Lewistown**

CHRIS HAGIE (NP) 109

#### **Race Statistics**

Registered Voters:	422	Ballots Cast:	146	Blank Race:	37
Race Turnout Percentage:	34.60%	Possible Votes	292	OverVoted Races:	0
Number Elected	2	Total Votes	109	UnderVoted Races:	109

### **SD 66 Canton Union**

LEONARD BARNARD (NP)	7
PETER FRANCISKOVICH (NP)	3

### **Race Statistics**

Registered Voters:	70	Ballots Cast:	9	Blank Race:	0
Race Turnout Percentage:	12.86%	Possible Votes	18	OverVoted Races:	0
Number Elected	2	Total Votes	9	UnderVoted Races:	8

### **CUSD 97 Lewistown**

TED MYETICH (NP)	90
SCOTT E. CRIPE (NP)	66
STEVE JOHNSON (NP)	51
TOM SHAFER (NP)	80
DALE SHAEFFER (NP)	47
DIANA HUFF (NP)	87
DAVID LEGRANDE (NP)	25

### **Race Statistics**

Registered Voters:	405	Ballots Cast:	146	Blank Race:	7
Race Turnout Percentage:	36.05%	Possible Votes	584	OverVoted Races:	0
Number Elected	4	Total Votes	139	UnderVoted Races:	110

## CC534 Spoon Rvr 6yr

JOHN LOEBACH (NP)	52
KENT SCHLEICH (NP)	54
JERRY CREMER (NP)	37
GAYLE BLODGETT (NP)	78

Registered Voters:	475	Ballots Cast:	155	Blank Race:	31
Race Turnout Percentage:	32.63%	Possible Votes	310	OverVoted Races:	0
Number Elected	2	Total Votes	124	UnderVoted Races:	27



## **BUCKHEART 2**

## CC534 Spoon Rvr 2yr

BETTY TAYLOR (NP) 118

#### **Race Statistics**

Registered Voters:	475	Ballots Cast:	155	Blank Race:	37
Race Turnout Percentage:	32.63%	Possible Votes	155	OverVoted Races:	0
Number Elected	1	Total Votes	118	UnderVoted Races:	0

## **ESR Fulton Schuyler**

SALLY S. BAIR (NP)	81
DELORES POSTIN (NP)	88
FRANCIS WILSON (NP)	56

### **Race Statistics**

Registered Voters:	405	Ballots Cast:	146	Blank Race:	41
Race Turnout Percentage:	36.05%	Possible Votes	438	OverVoted Races:	0
Number Elected	3	Total Votes	105	UnderVoted Races:	90

## **Cnty School Tax**

YES (NP)	72
NO (NP)	73

### **Race Statistics**

Registered Voters:	475	Ballots Cast:	155	Blank Race:	10
Race Turnout Percentage:	32.63%	Possible Votes	155	OverVoted Races:	0
Number Elected	1	Total Votes	145	UnderVoted Races:	0



## **BUCKHEART 3**

### **V-Bryant Pres**

ROBERT WIGHT (IND) 39

### **Race Statistics**

Registered Voters:	142	Ballots Cast:	39	Blank Race:	0
Race Turnout Percentage:	27.46%	Possible Votes	39	OverVoted Races:	0
Number Elected	1	Total Votes	39	UnderVoted Races:	0

## **V-Bryant Clerk**

PENNY WIGHT (IND) 37

### **Race Statistics**

Registered Voters:	142	Ballots Cast:	39	Blank Race:	2
Race Turnout Percentage:	27.46%	Possible Votes	39	OverVoted Races:	0
Number Elected	1	Total Votes	37	UnderVoted Races:	0

## V-Bryant Trust 4yr

PHYLLIS TODD (IND)	36
BRIAN WALKER (IND)	32

### **Race Statistics**

Registered Voters:	142	Ballots Cast:	39	Blank Race:	2
Race Turnout Percentage:	27.46%	Possible Votes	117	OverVoted Races:	0
Number Elected	3	Total Votes	37	UnderVoted Races:	43

## V-Bryant Trust 2yr

SONJA WRIGHT (IND) 37

### **Race Statistics**

Registered Voters:	142	Ballots Cast:	39	Blank Race:	2
Race Turnout Percentage:	27.46%	Possible Votes	39	OverVoted Races:	0
Number Elected	1	Total Votes	37	UnderVoted Races:	0

## **Twp Bckhrt Super**

FRANK T. SHUBERT (D)	50
NO CANDIDATE (NP)	

### **Race Statistics**

Registered Voters:	243	Ballots Cast:	60	Blank Race:	10
Race Turnout Percentage:	24.69%	Possible Votes	60	OverVoted Races:	0
Number Elected	1	Total Votes	50	UnderVoted Races:	0

## **Twp Bckhrt Clerk**

TERESA WHITE (D)	46
NO CANDIDATE (NP)	

#### **Race Statistics**

Registered Voters:	243	Ballots Cast:	60	Blank Race:	14
Race Turnout Percentage:	24.69%	Possible Votes	60	OverVoted Races:	0
Number Elected	1	Total Votes	46	UnderVoted Races:	0

## **Twp Bckhrt Assess**

No Candidate (NP)

### **Race Statistics**

Registered Voters:		Ballots Cast:	Blank Race:
Race Turnout Percentage:	%	Possible Votes	OverVoted Races:
Number Elected		Total Votes	UnderVoted Races:



## **BUCKHEART 3**

## **Twp Bckhrt Hwy**

GALE SMITH (D) 51
NO CANDIDATE (NP)

### **Race Statistics**

Registered Voters:	243	Ballots Cast:	60	Blank Race:	9
Race Turnout Percentage:	24.69%	Possible Votes	60	OverVoted Races:	0
Number Elected	1	Total Votes	51	UnderVoted Races:	0

## **Twp Bckhrt Trust**

MARC HESS (D)	51
VERLE WARD (D)	37
KYLE HARRIS (D)	34
CURT GREEN (D)	33

NO CANDIDATE (NP)

### **Race Statistics**

Registered Voters:	243	Ballots Cast:	60	Blank Race:	5
Race Turnout Percentage:	24.69%	Possible Votes	240	OverVoted Races:	0
Number Elected	4	Total Votes	55	UnderVoted Races:	65

## Lib Lewistown

CHRIS HAGIE (NP) 43

### **Race Statistics**

Registered Voters:	199	Ballots Cast:	55	Blank Race:	12
Race Turnout Percentage:	27.64%	Possible Votes	110	OverVoted Races:	0
Number Elected	2	Total Votes	43	UnderVoted Races:	43

### **SD 66 Canton Union**

LEONARD BARNARD (NP)	3
PETER FRANCISKOVICH (NP)	2

### **Race Statistics**

Registered Voters:	44	Ballots Cast:	5	Blank Race:	1
Race Turnout Percentage:	11.36%	Possible Votes	10	OverVoted Races:	0
Number Elected	2	Total Votes	4	UnderVoted Races:	3

### **CUSD 97 Lewistown**

TED MYETICH (NP)	27
SCOTT E. CRIPE (NP)	30
STEVE JOHNSON (NP)	18
TOM SHAFER (NP)	30
DALE SHAEFFER (NP)	32
DIANA HUFF (NP)	35
DAVID LEGRANDE (NP)	12

### **Race Statistics**

53

Registered Voters:	199	Ballots Cast:	55	Blank Race:	0
Race Turnout Percentage:	27.64%	Possible Votes	220	OverVoted Races:	0
Number Elected	4	Total Votes	55	UnderVoted Races:	36



## **BUCKHEART 3**

CC534 Spoon	Rvr	6yr
-------------	-----	-----

JOHN LOEBACH (NP)	20
KENT SCHLEICH (NP)	30
JERRY CREMER (NP)	15
GAYLE BLODGETT (NP)	29

### **Race Statistics**

Registered Voters:	243	Ballots Cast:	60	Blank Race:	9
Race Turnout Percentag	ge: 24.69%	Possible Votes	120	OverVoted Races:	0
Number Elected	2	Total Votes	51	UnderVoted Races:	8

## CC534 Spoon Rvr 2yr

BETTY TAYLOR (NP) 46

### **Race Statistics**

Registered Voters:	243	Ballots Cast:	60	Blank Race:	14
Race Turnout Percentage:	24.69%	Possible Votes	60	OverVoted Races:	0
Number Elected	1	Total Votes	46	UnderVoted Races:	0

## **ESR Fulton Schuyler**

SALLY S. BAIR (NP)	34
DELORES POSTIN (NP)	42
FRANCIS WILSON (NP)	29

### **Race Statistics**

Registered Voters:	199	Ballots Cast:	55	Blank Race:	10
Race Turnout Percentage:	27.64%	Possible Votes	165	OverVoted Races:	0
Number Elected	3	Total Votes	45	UnderVoted Races:	30

## **Cnty School Tax**

YES (NP)	37
NO (NP)	22

### **Race Statistics**

Registered Voters:	243	Ballots Cast:	60	Blank Race:	1
Race Turnout Percentage:	24.69%	Possible Votes	60	OverVoted Races:	0
Number Elected	1	Total Votes	59	UnderVoted Races:	0



## **CANTON 11**

<b>C-Canton Mayor</b>	C-Canton	Mayor
-----------------------	----------	-------

KEVIN R. MEADE (NP)	29
STEVE CAPE (NP)	13
JEFFREY A. FRITZ (NP)	33

### **Race Statistics**

Registered Voters:	357	Ballots Cast:	75	Blank Race:	0
Race Turnout Percentage:	21.01%	Possible Votes	75	OverVoted Races:	0
Number Elected	1	Total Votes	75	UnderVoted Races:	0

## **C-Canton Clerk**

DIANA L. PAVLEY (NP) 62

#### **Race Statistics**

Registered Voters:	357	Ballots Cast:	75	Blank Race:	13
Race Turnout Percentage:	21.01%	Possible Votes	75	OverVoted Races:	0
Number Elected	1	Total Votes	62	UnderVoted Races:	0

### **C-Canton Treasurer**

NICOLE A. MARTER (NP)	18
KATHLEEN A. LUKER (NP)	53

### **Race Statistics**

Registered Voters:	357	Ballots Cast:	75	Blank Race:	4
Race Turnout Percentage:	21.01%	Possible Votes	75	OverVoted Races:	0
Number Elected	1	Total Votes	71	UnderVoted Races:	0

## C-Canton Wd 4 4yr

JOHN LOVELL (NP)	32
ERIC W. SCHENCK (NP)	38

### **Race Statistics**

Registered Voters:	357	Ballots Cast:	75	Blank Race:	5
Race Turnout Percentage:	21.01%	Possible Votes	75	OverVoted Races:	0
Number Elected	1	Total Votes	70	UnderVoted Races:	0

## C-Canton Wd 4 2yr

JEREMY PASLEY (NP) 58

#### **Race Statistics**

Registered Voters:	357	Ballots Cast:	75	Blank Race:	17
Race Turnout Percentage:	21.01%	Possible Votes	75	OverVoted Races:	0
Number Elected	1	Total Votes	58	UnderVoted Races:	0

## **Twp Canton Super**

MELANI SEPICH (D)	60
NO CANDIDATE (NP)	

Registered Voters:	357	Ballots Cast:	75	Blank Race:	15
Race Turnout Percentage:	21.01%	Possible Votes	75	OverVoted Races:	0
Number Elected	1	Total Votes	60	UnderVoted Races:	0





## **CANTON 11**

I WD Gallloll Gleik	qwT	Canton	Clerk
---------------------	-----	--------	-------

C. CONKLIN-LINDSEY (D) 60 NO CANDIDATE (NP)

#### **Race Statistics**

Registered Voters:	357	Ballots Cast:	75	Blank Race:	15
Race Turnout Percentage:	21.01%	Possible Votes	75	OverVoted Races:	0
Number Elected	1	Total Votes	60	UnderVoted Races:	0

### **Twp Canton Assess**

STEVEN G. DERENZY (D) 59 NO CANDIDATE (NP)

### **Race Statistics**

Registered Voters:	357	Ballots Cast:	75	Blank Race:	16
Race Turnout Percentage:	21.01%	Possible Votes	75	OverVoted Races:	0
Number Elected	1	Total Votes	59	UnderVoted Races:	0

## **Twp Canton Hwy**

MONTE HARRIS (D) 62 NO CANDIDATE (NP)

### **Race Statistics**

Registered Voters:	357	Ballots Cast:	75	Blank Race:	13
Race Turnout Percentage:	21.01%	Possible Votes	75	OverVoted Races:	0
Number Elected	1	Total Votes	62	UnderVoted Races:	0

## **Twp Canton Trust**

CHAD P. MURPHY (D)	50
CLINT C. PETERSON (D)	43
BRADLEY T. O'BRIEN (D)	53
MARK A. RENEAU (D)	47
NO CANDIDATE (NP)	

### **Race Statistics**

Registered Voters:	357	Ballots Cast:	75	Blank Race:	14
Race Turnout Percentage:	21.01%	Possible Votes	300	OverVoted Races:	0
Number Elected	4	Total Votes	61	UnderVoted Races:	51

### **Park Canton**

KEVIN STEPHENSON (NP)	52
SUSAN L. WALTERS (NP)	55

### Race Statistics

Registered Voters:	357	Ballots Cast:	75	Blank Race:	8
Race Turnout Percentage:	21.01%	Possible Votes	150	OverVoted Races:	0
Number Elected	2	Total Votes	67	UnderVoted Races:	27

### **SD 66 Canton Union**

LEONARD BARNARD (NP)	55
PETER FRANCISKOVICH (NP)	55

Registered Voters:	357	Ballots Cast:	75	Blank Race:	8
Race Turnout Percentage:	21.01%	Possible Votes	150	OverVoted Races:	0
Number Elected	2	Total Votes	67	UnderVoted Races:	24





## **CANTON 11**

## CC534 Spoon Rvr 6yr

JOHN LOEBACH (NP)	27
KENT SCHLEICH (NP)	32
JERRY CREMER (NP)	27
GAYLE BLODGETT (NP)	41

### **Race Statistics**

Registered Voters:	357	Ballots Cast:	75	Blank Race:	6
Race Turnout Percentage:	21.01%	Possible Votes	150	OverVoted Races:	0
Number Elected	2	Total Votes	69	UnderVoted Races:	11

## CC534 Spoon Rvr 2yr

BETTY TAYLOR (NP) 66

### **Race Statistics**

Registered Voters:	357	Ballots Cast:	75	Blank Race:	9
Race Turnout Percentage:	21.01%	Possible Votes	75	OverVoted Races:	0
Number Elected	1	Total Votes	66	UnderVoted Races:	0

## **Cnty School Tax**

YES (NP)	37
NO (NP)	37

### **Race Statistics**

Registered Voters:	357	Ballots Cast:	75	Blank Race:	1
Race Turnout Percentage:	21.01%	Possible Votes	75	OverVoted Races:	0
Number Elected	1	Total Votes	74	UnderVoted Races:	0



57 CANTON 11

## **CANTON 12**

<b>C-Canton Mayor</b>	C-Canton	Mayor
-----------------------	----------	-------

KEVIN R. MEADE (NP)	67
STEVE CAPE (NP)	20
JEFFREY A. FRITZ (NP)	47

### **Race Statistics**

Registered Voters:	561	Ballots Cast:	136	Blank Race:	2
Race Turnout Percentage:	24.24%	Possible Votes	136	OverVoted Races:	0
Number Elected	1	Total Votes	134	UnderVoted Races:	0

## **C-Canton Clerk**

DIANA L. PAVLEY (NP) 120

#### **Race Statistics**

Registered Voters:	561	Ballots Cast:	136	Blank Race:	16
Race Turnout Percentage:	24.24%	Possible Votes	136	OverVoted Races:	0
Number Elected	1	Total Votes	120	UnderVoted Races:	0

### **C-Canton Treasurer**

NICOLE A. MARTER (NP)	31
KATHLEEN A. LUKER (NP)	99

### **Race Statistics**

Registered Voters:	561	Ballots Cast:	136	Blank Race:	6
Race Turnout Percentage:	24.24%	Possible Votes	136	OverVoted Races:	0
Number Elected	1	Total Votes	130	UnderVoted Races:	0

### **C-Canton Ward 2**

CRAIG WEST (NP)	20
ERIC C. ARNOLD (NP)	11
TAD PUTRICH (NP)	8

### **Race Statistics**

Registered Voters:	165	Ballots Cast:	41	Blank Race:	2
Race Turnout Percentage:	24.85%	Possible Votes	41	OverVoted Races:	0
Number Elected	1	Total Votes	39	UnderVoted Races:	0

## C-Canton Ward 3

GERALD W. ELLIS (NP)	43
ROSOLINO PULEO (NP)	16

### **Race Statistics**

Registered Voters:	265	Ballots Cast:	62	Blank Race:	3
Race Turnout Percentage:	23.40%	Possible Votes	62	OverVoted Races:	0
Number Elected	1	Total Votes	59	UnderVoted Races:	0

## C-Canton Wd 4 4yr

JOHN LOVELL (NP)	18
ERIC W. SCHENCK (NP)	15

Registered Voters:	131	Ballots Cast:	33	Blank Race:	0
Race Turnout Percentage:	25.19%	Possible Votes	33	OverVoted Races:	0
Number Elected	1	Total Votes	33	UnderVoted Races:	0





## **CANTON 12**

## C-Canton Wd 4 2yr

JEREMY PASLEY (NP) 28

#### **Race Statistics**

Registered Voters:	131	Ballots Cast:	33	Blank Race:	5
Race Turnout Percentage:	25.19%	Possible Votes	33	OverVoted Races:	0
Number Elected	1	Total Votes	28	UnderVoted Races:	0

## **Twp Canton Super**

MELANI SEPICH (D) 127 NO CANDIDATE (NP)

### **Race Statistics**

Registered Voters:	561	Ballots Cast:	136	Blank Race:	9
Race Turnout Percentage:	24.24%	Possible Votes	136	OverVoted Races:	0
Number Elected	1	Total Votes	127	UnderVoted Races:	0

## **Twp Canton Clerk**

C. CONKLIN-LINDSEY (D) 125 NO CANDIDATE (NP)

### **Race Statistics**

Registered Voters:	561	Ballots Cast:	136	Blank Race:	11
Race Turnout Percentage:	24.24%	Possible Votes	136	OverVoted Races:	0
Number Elected	1	Total Votes	125	UnderVoted Races:	0

### **Twp Canton Assess**

STEVEN G. DERENZY (D) 126 NO CANDIDATE (NP)

### **Race Statistics**

Registered Voters:	561	Ballots Cast:	136	Blank Race:	10
Race Turnout Percentage:	24.24%	Possible Votes	136	OverVoted Races:	0
Number Elected	1	Total Votes	126	UnderVoted Races:	0

## **Twp Canton Hwy**

MONTE HARRIS (D) 127 NO CANDIDATE (NP)

### **Race Statistics**


Registered Voters:	561	Ballots Cast:	136	Blank Race:	9
Race Turnout Percenta	age: 24.24%	Possible Votes	136	OverVoted Races:	0
Number Elected	1	Total Votes	127	UnderVoted Races:	0

## **Twp Canton Trust**

CHAD P. MURPHY (D)	105
CLINT C. PETERSON (D)	95
BRADLEY T. O'BRIEN (D)	93
MARK A. RENEAU (D)	97
NO CANDIDATE (NP)	

#### 0 0/11/2/27/12 (11/1)

Registered Voters:	561	Ballots Cast:	136	Blank Race:	10
Race Turnout Percentage:	24.24%	Possible Votes	544	OverVoted Races:	0
Number Elected	4	Total Votes	126	UnderVoted Races:	114





## **CANTON 12**

### **Park Canton**

KEVIN STEPHENSON (NP) 108 SUSAN L. WALTERS (NP) 89

### **Race Statistics**

Registered Voters:	561	Ballots Cast:	136	Blank Race:	6
Race Turnout Percentage:	24.24%	Possible Votes	272	OverVoted Races:	0
Number Elected	2	Total Votes	130	UnderVoted Races:	63

## **SD 66 Canton Union**

LEONARD BARNARD (NP)	110
PETER FRANCISKOVICH (NP)	97

#### **Race Statistics**

Registered Voters:	561	Ballots Cast:	136	Blank Race:	9
Race Turnout Percentage:	24.24%	Possible Votes	272	OverVoted Races:	0
Number Elected	2	Total Votes	127	UnderVoted Races:	47

## CC534 Spoon Rvr 6yr

JOHN LOEBACH (NP)	49
KENT SCHLEICH (NP)	66
JERRY CREMER (NP)	32
GAYLE BLODGETT (NP)	81

### **Race Statistics**

Registered Voters:	561	Ballots Cast:	136	Blank Race:	9
Race Turnout Percentage:	24.24%	Possible Votes	272	OverVoted Races:	0
Number Elected	2	Total Votes	127	UnderVoted Races:	26

## CC534 Spoon Rvr 2yr

BETTY TAYLOR (NP) 126

### **Race Statistics**

Registered Voters:	561	Ballots Cast:	136	Blank Race:	10
Race Turnout Percentage:	24.24%	Possible Votes	136	OverVoted Races:	0
Number Elected	1	Total Votes	126	UnderVoted Races:	0

## **Cnty School Tax**

YES (NP)	58
NO (NP)	72

### Race Statistics

Registered Voters:	561	Ballots Cast:	136	Blank Race:	6
Race Turnout Percentage:	24.24%	Possible Votes	136	OverVoted Races:	0
Number Elected	1	Total Votes	130	UnderVoted Races:	0



60 CANTON 12

## **CANTON 13**

## **C-Canton Mayor**

KEVIN R. MEADE (NP)	156
STEVE CAPE (NP)	21
JEFFREY A. FRITZ (NP)	97

### **Race Statistics**

Registered Voters:	665	Ballots Cast:	277	Blank Race:	3
Race Turnout Percentage:	41.65%	Possible Votes	277	OverVoted Races:	0
Number Elected	1	Total Votes	274	UnderVoted Races:	0

### **C-Canton Clerk**

DIANA L. PAVLEY (NP) 232

#### **Race Statistics**

Registered Voters:	665	Ballots Cast:	277	Blank Race:	45
Race Turnout Percentage:	41.65%	Possible Votes	277	OverVoted Races:	0
Number Elected	1	Total Votes	232	UnderVoted Races:	0

### **C-Canton Treasurer**

NICOLE A. MARTER (NP)	78
KATHLEEN A. LUKER (NP)	179

### **Race Statistics**

Registered Voters:	665	Ballots Cast:	277	Blank Race:	20
Race Turnout Percentage:	41.65%	Possible Votes	277	OverVoted Races:	0
Number Elected	1	Total Votes	257	UnderVoted Races:	0

### **C-Canton Ward 2**

CRAIG WEST (NP)	80
ERIC C. ARNOLD (NP)	100
TAD PUTRICH (NP)	91

### **Race Statistics**

Registered Voters:	665	Ballots Cast:	277	Blank Race:	6
Race Turnout Percentage:	41.65%	Possible Votes	277	OverVoted Races:	0
Number Elected	1	Total Votes	271	UnderVoted Races:	0

## **Twp Canton Super**

MELANI SEPICH (D)	236
NO CANDIDATE (NP)	

### **Race Statistics**

Registered Voters:	737	Ballots Cast:	291	Blank Race:	55
Race Turnout Percentage:	39.48%	Possible Votes	291	OverVoted Races:	0
Number Elected	1	Total Votes	236	UnderVoted Races:	0

## **Twp Canton Clerk**

C. CONKLIN-LINDSEY (D)	237
NO CANDIDATE (NP)	

Registered Voters:	737	Ballots Cast:	291	Blank Race:	54
Race Turnout Percentage:	39.48%	Possible Votes	291	OverVoted Races:	0
Number Elected	1	Total Votes	237	UnderVoted Races:	0





## **CANTON 13**

### Twp Canton Assess

STEVEN G. DERENZY (D) 235 NO CANDIDATE (NP)

#### **Race Statistics**

Registered Voters:	737	Ballots Cast:	291	Blank Race:	56
Race Turnout Percentage:	39.48%	Possible Votes	291	OverVoted Races:	0
Number Elected	1	Total Votes	235	UnderVoted Races:	0

### **Twp Canton Hwy**

MONTE HARRIS (D) 241 NO CANDIDATE (NP)

#### **Race Statistics**

Registered Voters:	737	Ballots Cast:	291	Blank Race:	50
Race Turnout Percentage:	39.48%	Possible Votes	291	OverVoted Races:	0
Number Elected	1	Total Votes	241	UnderVoted Races:	0

## **Twp Canton Trust**

CHAD P. MURPHY (D)	189
CLINT C. PETERSON (D)	180
BRADLEY T. O'BRIEN (D)	156
MARK A. RENEAU (D)	184
NO CANDIDATE (NP)	

#### **Race Statistics**

Registered Voters:	737	Ballots Cast:	291	Blank Race:	49
Race Turnout Percentage:	39.48%	Possible Votes	1,164	OverVoted Races:	0
Number Elected	4	Total Votes	242	UnderVoted Races:	259

### **Park Canton**

KEVIN STEPHENSON (NP)	241
SUSAN L. WALTERS (NP)	162

### **Race Statistics**

Registered Voters:	737	Ballots Cast:	291	Blank Race:	22
Race Turnout Percentage:	39.48%	Possible Votes	582	OverVoted Races:	0
Number Elected	2	Total Votes	269	UnderVoted Races:	135

### **SD 66 Canton Union**

LEONARD BARNARD (NP)	239
PETER FRANCISKOVICH (NP)	207

### **Race Statistics**

Registered Voters:	737	Ballots Cast:	291	Blank Race:	23
Race Turnout Percentage:	39.48%	Possible Votes	582	OverVoted Races:	0
Number Elected	2	Total Votes	268	UnderVoted Races:	90

## CC534 Spoon Rvr 6yr

JOHN LOEBACH (NP)	112
KENT SCHLEICH (NP)	127
JERRY CREMER (NP)	50
GAYLE BLODGETT (NP)	171

Registered Voters:	737	Ballots Cast:	291	Blank Race:	36
Race Turnout Percentage:	39.48%	Possible Votes	582	OverVoted Races:	0
Number Elected	2	Total Votes	255	UnderVoted Races:	50





## **CANTON 13**

## CC534 Spoon Rvr 2yr

BETTY TAYLOR (NP) 239

### **Race Statistics**

Registered Voters:	737	Ballots Cast:	291	Blank Race:	52
Race Turnout Percentage:	39.48%	Possible Votes	291	OverVoted Races:	0
Number Elected	1	Total Votes	239	UnderVoted Races:	0

## **Cnty School Tax**

YES (NP)	158
NO (NP)	120

### **Race Statistics**

Registered Voters:	737	Ballots Cast:	291	Blank Race:	13
Race Turnout Percentage:	39.48%	Possible Votes	291	OverVoted Races:	0
Number Elected	1	Total Votes	278	UnderVoted Races:	0



63 CANTON 13

## **CANTON 14**

## **C-Canton Mayor**

KEVIN R. MEADE (NP)	89
STEVE CAPE (NP)	28
JEFFREY A. FRITZ (NP)	87

### **Race Statistics**

Registered Voters:	683	Ballots Cast:	205	Blank Race:	1
Race Turnout Percentage:	30.01%	Possible Votes	205	OverVoted Races:	0
Number Elected	1	Total Votes	204	UnderVoted Races:	0

### **C-Canton Clerk**

DIANA L. PAVLEY (NP) 166

### **Race Statistics**

Registered Voters:	683	Ballots Cast:	205	Blank Race:	39
Race Turnout Percentage:	30.01%	Possible Votes	205	OverVoted Races:	0
Number Elected	1	Total Votes	166	UnderVoted Races:	0

### **C-Canton Treasurer**

NICOLE A. MARTER (NP)	66
KATHLEEN A. LUKER (NP)	130

### **Race Statistics**

Registered Voters:	683	Ballots Cast:	205	Blank Race:	9
Race Turnout Percentage:	30.01%	Possible Votes	205	OverVoted Races:	0
Number Elected	1	Total Votes	196	UnderVoted Races:	0

### **C-Canton Ward 1**

JAMES W. HARTFORD (NP)	47
JIM NELSON (NP)	151

### **Race Statistics**

Registered Voters:	683	Ballots Cast:	205	Blank Race:	7
Race Turnout Percentage:	30.01%	Possible Votes	205	OverVoted Races:	0
Number Elected	1	Total Votes	198	UnderVoted Races:	0

## **Twp Canton Super**

MELANI SEPICH (D)	190
NO CANDIDATE (NP)	

### **Race Statistics**

Registered Voters:	832	Ballots Cast:	231	Blank Race:	41
Race Turnout Percentage:	27.76%	Possible Votes	231	OverVoted Races:	0
Number Elected	1	Total Votes	190	UnderVoted Races:	0

## Twp Canton Clerk

C. CONKLIN-LINDSEY (D)	186
NO CANDIDATE (NP)	

Registered Voters:	832	Ballots Cast:	231	Blank Race:	45
Race Turnout Percentage:	27.76%	Possible Votes	231	OverVoted Races:	0
Number Elected	1	Total Votes	186	UnderVoted Races:	0





## **CANTON 14**

### **Twp Canton Assess**

STEVEN G. DERENZY (D) 183 NO CANDIDATE (NP)

#### **Race Statistics**

Registered Voters:	832	Ballots Cast:	231	Blank Race:	48
Race Turnout Percentage:	27.76%	Possible Votes	231	OverVoted Races:	0
Number Elected	1	Total Votes	183	UnderVoted Races:	0

### **Twp Canton Hwy**

MONTE HARRIS (D) 192 NO CANDIDATE (NP)

#### **Race Statistics**

Registered Voters:	832	Ballots Cast:	231	Blank Race:	39
Race Turnout Percentage:	27.76%	Possible Votes	231	OverVoted Races:	0
Number Elected	1	Total Votes	192	UnderVoted Races:	0

## **Twp Canton Trust**

CHAD P. MURPHY (D)	146
CLINT C. PETERSON (D)	140
BRADLEY T. O'BRIEN (D)	137
MARK A. RENEAU (D)	145
NO CANDIDATE (NP)	

#### **Race Statistics**

Registered Voters:	832	Ballots Cast:	231	Blank Race:	40
Race Turnout Percentage:	27.76%	Possible Votes	924	OverVoted Races:	0
Number Elected	4	Total Votes	191	UnderVoted Races:	196

### **Park Canton**

KEVIN STEPHENSON (NP)	170
SUSAN L. WALTERS (NP)	132

### **Race Statistics**

Registered Voters:	832	Ballots Cast:	231	Blank Race:	23
Race Turnout Percentage:	27.76%	Possible Votes	462	OverVoted Races:	0
Number Elected	2	Total Votes	208	UnderVoted Races:	114

### **SD 66 Canton Union**

LEONARD BARNARD (NP)	191
PETER FRANCISKOVICH (NP)	154

### **Race Statistics**

Registered Voters:	832	Ballots Cast:	231	Blank Race:	20
Race Turnout Percentage:	27.76%	Possible Votes	462	OverVoted Races:	0
Number Elected	2	Total Votes	211	UnderVoted Races:	77

## CC534 Spoon Rvr 6yr

JOHN LOEBACH (NP)	81
KENT SCHLEICH (NP)	94
JERRY CREMER (NP)	47
GAYLE BLODGETT (NP)	134

Registered Voters:	832	Ballots Cast:	231	Blank Race:	35
Race Turnout Percentage:	27.76%	Possible Votes	462	OverVoted Races:	0
Number Elected	2	Total Votes	196	UnderVoted Races:	36





## **CANTON 14**

## CC534 Spoon Rvr 2yr

BETTY TAYLOR (NP) 180

### **Race Statistics**

Registered Voters:	832	Ballots Cast:	231	Blank Race:	51
Race Turnout Percentage:	27.76%	Possible Votes	231	OverVoted Races:	0
Number Elected	1	Total Votes	180	UnderVoted Races:	0

## **Cnty School Tax**

YES (NP)	102
NO (NP)	118

### **Race Statistics**

Registered Voters:	832	Ballots Cast:	231	Blank Race:	11
Race Turnout Percentage:	27.76%	Possible Votes	231	OverVoted Races:	0
Number Elected	1	Total Votes	220	UnderVoted Races:	0



66 CANTON 14

## **CANTON 15**

C-Canton May	or/
--------------	-----

KEVIN R. MEADE (NP)	68
STEVE CAPE (NP)	28
JEFFREY A. FRITZ (NP)	102

### **Race Statistics**

Registered Voters:	632	Ballots Cast:	201	Blank Race:	3
Race Turnout Percentage:	31.80%	Possible Votes	201	OverVoted Races:	0
Number Elected	1	Total Votes	198	UnderVoted Races:	0

## **C-Canton Clerk**

DIANA L. PAVLEY (NP) 177

#### **Race Statistics**

Registered Voters:	632	Ballots Cast:	201	Blank Race:	24
Race Turnout Percentage:	31.80%	Possible Votes	201	OverVoted Races:	0
Number Elected	1	Total Votes	177	UnderVoted Races:	0

### **C-Canton Treasurer**

NICOLE A. MARTER (NP)	63
KATHLEEN A. LUKER (NP)	132

### **Race Statistics**

Registered Voters:	632	Ballots Cast:	201	Blank Race:	6
Race Turnout Percentage:	31.80%	Possible Votes	201	OverVoted Races:	0
Number Elected	1	Total Votes	195	UnderVoted Races:	0

### **C-Canton Ward 1**

JAMES W. HARTFORD (NP)	31
JIM NELSON (NP)	117

### **Race Statistics**

Registered Voters:	460	Ballots Cast:	149	Blank Race:	1
Race Turnout Percentage:	32.39%	Possible Votes	149	OverVoted Races:	0
Number Elected	1	Total Votes	148	UnderVoted Races:	0

## C-Canton Wd 4 4yr

JOHN LOVELL (NP)	36
ERIC W. SCHENCK (NP)	14

### **Race Statistics**

Registered Voters:	172	Ballots Cast:	52	Blank Race:	2
Race Turnout Percentage:	30.23%	Possible Votes	52	OverVoted Races:	0
Number Elected	1	Total Votes	50	UnderVoted Races:	0

## C-Canton Wd 4 2yr

JEREMY PASLEY (NP) 44

Registered Voters:	172	Ballots Cast:	52	Blank Race:	8
Race Turnout Percentage:	30.23%	Possible Votes	52	OverVoted Races:	0
Number Elected	1	Total Votes	44	UnderVoted Races:	0





## **CANTON 15**

### **Twp Canton Super**

MELANI SEPICH (D) 181 NO CANDIDATE (NP)

#### **Race Statistics**

Registered Voters:	656	Ballots Cast:	204	Blank Race:	23
Race Turnout Percentage:	31.10%	Possible Votes	204	OverVoted Races:	0
Number Elected	1	Total Votes	181	UnderVoted Races:	0

## **Twp Canton Clerk**

C. CONKLIN-LINDSEY (D) 178 NO CANDIDATE (NP)

#### **Race Statistics**

Registered Voters:	656	Ballots Cast:	204	Blank Race:	26
Race Turnout Percentage:	31.10%	Possible Votes	204	OverVoted Races:	0
Number Elected	1	Total Votes	178	UnderVoted Races:	0

### **Twp Canton Assess**

STEVEN G. DERENZY (D) 181 NO CANDIDATE (NP)

### **Race Statistics**

Registered Voters:	656	Ballots Cast:	204	Blank Race:	23
Race Turnout Percentage:	31.10%	Possible Votes	204	OverVoted Races:	0
Number Elected	1	Total Votes	181	UnderVoted Races:	0

## **Twp Canton Hwy**

MONTE HARRIS (D) 183 NO CANDIDATE (NP)

### **Race Statistics**

Registered Voters:	656	Ballots Cast:	204	Blank Race:	21
Race Turnout Percentage:	31.10%	Possible Votes	204	OverVoted Races:	0
Number Elected	1	Total Votes	183	UnderVoted Races:	0

## **Twp Canton Trust**

CHAD P. MURPHY (D)	156
CLINT C. PETERSON (D)	136
BRADLEY T. O'BRIEN (D)	130
MARK A. RENEAU (D)	150

NO CANDIDATE (NP)

### **Race Statistics**

Registered Voters:	656	Ballots Cast:	204	Blank Race:	15
Race Turnout Percentage:	31.10%	Possible Votes	816	OverVoted Races:	0
Number Elected	4	Total Votes	189	UnderVoted Races:	184

### **Park Canton**

KEVIN STEPHENSON (NP) 161 SUSAN L. WALTERS (NP) 127

Registered Voters:	656	Ballots Cast:	204	Blank Race:	7
Race Turnout Percentage:	31.10%	Possible Votes	408	OverVoted Races:	0
Number Elected	2	Total Votes	197	UnderVoted Races:	106





## **CANTON 15**

### **SD 66 Canton Union**

LEONARD BARNARD (NP) 180
PETER FRANCISKOVICH (NP) 151

### **Race Statistics**

Registered Voters:	656	Ballots Cast:	204	Blank Race:	8
Race Turnout Percentage:	31.10%	Possible Votes	408	OverVoted Races:	0
Number Elected	2	Total Votes	196	UnderVoted Races:	61

## CC534 Spoon Rvr 6yr

JOHN LOEBACH (NP)	75
KENT SCHLEICH (NP)	96
JERRY CREMER (NP)	49
GAYLE BLODGETT (NP)	133

#### **Race Statistics**

Registered Voters:	656	Ballots Cast:	204	Blank Race:	15
Race Turnout Percentage:	31.10%	Possible Votes	408	OverVoted Races:	0
Number Elected	2	Total Votes	189	UnderVoted Races:	25

## CC534 Spoon Rvr 2yr

BETTY TAYLOR (NP) 183

### **Race Statistics**

Registered Voters:	656	Ballots Cast:	204	Blank Race:	21
Race Turnout Percentage:	31.10%	Possible Votes	204	OverVoted Races:	0
Number Elected	1	Total Votes	183	UnderVoted Races:	0

## **Cnty School Tax**

YES (NP)	94
NO (NP)	108

### **Race Statistics**

Registered Voters:	656	Ballots Cast:	204	Blank Race:	2
Race Turnout Percentage:	31.10%	Possible Votes	204	OverVoted Races:	0
Number Elected	1	Total Votes	202	UnderVoted Races:	0



69 CANTON 15

## **CANTON 16**

<b>C-Canton Mayor</b>
-----------------------

KEVIN R. MEADE (NP)	213
STEVE CAPE (NP)	28
JEFFREY A. FRITZ (NP)	152

### **Race Statistics**

Registered Voters:	898	Ballots Cast:	395	Blank Race:	2
Race Turnout Percentage:	43.99%	Possible Votes	395	OverVoted Races:	0
Number Elected	1	Total Votes	393	UnderVoted Races:	0

### **C-Canton Clerk**

DIANA L. PAVLEY (NP) 333

### **Race Statistics**

Registered Voters:	898	Ballots Cast:	395	Blank Race:	62
Race Turnout Percentage:	43.99%	Possible Votes	395	OverVoted Races:	0
Number Elected	1	Total Votes	333	UnderVoted Races:	0

### **C-Canton Treasurer**

NICOLE A. MARTER (NP)	119
KATHLEEN A. LUKER (NP)	262

### **Race Statistics**

Registered Voters:	898	Ballots Cast:	395	Blank Race:	14
Race Turnout Percentage:	43.99%	Possible Votes	395	OverVoted Races:	0
Number Elected	1	Total Votes	381	UnderVoted Races:	0

### **C-Canton Ward 2**

CRAIG WEST (NP)	131
ERIC C. ARNOLD (NP)	108
TAD PUTRICH (NP)	151

### **Race Statistics**

Registered Voters:	898	Ballots Cast:	395	Blank Race:	5
Race Turnout Percentage:	43.99%	Possible Votes	395	OverVoted Races:	0
Number Elected	1	Total Votes	390	UnderVoted Races:	0

## **Twp Canton Super**

MELANI SEPICH (D)	338
NO CANDIDATE (NP)	

### **Race Statistics**

Registered Voters:	898	Ballots Cast:	395	Blank Race:	57
Race Turnout Percentage:	43.99%	Possible Votes	395	OverVoted Races:	0
Number Elected	1	Total Votes	338	UnderVoted Races:	0

## **Twp Canton Clerk**

C. CONKLIN-LINDSEY (D)	339
NO CANDIDATE (NP)	

Registered Voters:	898	Ballots Cast:	395	Blank Race:	56
Race Turnout Percentage:	43.99%	Possible Votes	395	OverVoted Races:	0
Number Elected	1	Total Votes	339	UnderVoted Races:	0





## **CANTON 16**

### **Twp Canton Assess**

STEVEN G. DERENZY (D) 342 NO CANDIDATE (NP)

#### **Race Statistics**

Registered Voters:	898	Ballots Cast:	395	Blank Race:	53
Race Turnout Percentage:	43.99%	Possible Votes	395	OverVoted Races:	0
Number Elected	1	Total Votes	342	UnderVoted Races:	0

### **Twp Canton Hwy**

MONTE HARRIS (D) 343 NO CANDIDATE (NP)

#### **Race Statistics**

Registered Voters:	898	Ballots Cast:	395	Blank Race:	52
Race Turnout Percentage:	43.99%	Possible Votes	395	OverVoted Races:	0
Number Elected	1	Total Votes	343	UnderVoted Races:	0

## **Twp Canton Trust**

CHAD P. MURPHY (D)	275
CLINT C. PETERSON (D)	253
BRADLEY T. O'BRIEN (D)	250
MARK A. RENEAU (D)	260
NO CANDIDATE (NP)	

#### **Race Statistics**

Registered Voters:	898	Ballots Cast:	395	Blank Race:	46
Race Turnout Percentage:	43.99%	Possible Votes	1,580	OverVoted Races:	0
Number Elected	4	Total Votes	349	UnderVoted Races:	358

### **Park Canton**

KEVIN STEPHENSON (NP)	319
SUSAN L. WALTERS (NP)	257

### **Race Statistics**

Registered Voters:	898	Ballots Cast:	395	Blank Race:	29
Race Turnout Percentage:	43.99%	Possible Votes	790	OverVoted Races:	0
Number Elected	2	Total Votes	366	UnderVoted Races:	156

### **SD 66 Canton Union**

LEONARD BARNARD (NP)	341
PETER FRANCISKOVICH (NP)	265

### **Race Statistics**

Registered Voters:	898	Ballots Cast:	395	Blank Race:	36
Race Turnout Percentage:	43.99%	Possible Votes	790	OverVoted Races:	0
Number Elected	2	Total Votes	359	UnderVoted Races:	112

## CC534 Spoon Rvr 6yr

JOHN LOEBACH (NP)	150
KENT SCHLEICH (NP)	192
JERRY CREMER (NP)	86
GAYLE BLODGETT (NP)	235

Registered Voters:	898	Ballots Cast:	395	Blank Race:	29
Race Turnout Percentage:	43.99%	Possible Votes	790	OverVoted Races:	0
Number Elected	2	Total Votes	366	UnderVoted Races:	69





## **CANTON 16**

## CC534 Spoon Rvr 2yr

BETTY TAYLOR (NP) 345

### **Race Statistics**

Registered Voters:	898	Ballots Cast:	395	Blank Race:	50
Race Turnout Percentage:	43.99%	Possible Votes	395	OverVoted Races:	0
Number Elected	1	Total Votes	345	UnderVoted Races:	0

## **Cnty School Tax**

YES (NP)	205
NO (NP)	181

### **Race Statistics**

Registered Voters:	898	Ballots Cast:	395	Blank Race:	9
Race Turnout Percentage:	43.99%	Possible Votes	395	OverVoted Races:	0
Number Elected	1	Total Votes	386	UnderVoted Races:	0



72 CANTON 16

### **CASS**

### **V-Smithfield Pres**

BILL MUSTREAD (IND) 61

#### **Race Statistics**

Registered Voters:	152	Ballots Cast:	66	Blank Race:	5
Race Turnout Percentage:	43.42%	Possible Votes	66	OverVoted Races:	0
Number Elected	1	Total Votes	61	UnderVoted Races:	0

### **V-Smithfield Clerk**

JESSICA REMY (IND) 53

#### **Race Statistics**

Registered Voters:	152	Ballots Cast:	66	Blank Race:	13
Race Turnout Percentage:	43.42%	Possible Votes	66	OverVoted Races:	0
Number Elected	1	Total Votes	53	UnderVoted Races:	0

### **V-Smithfield Treas**

EDITH BAER (IND) 50

#### **Race Statistics**

Registered Voters:	152	Ballots Cast:	66	Blank Race:	16
Race Turnout Percentage:	43.42%	Possible Votes	66	OverVoted Races:	0
Number Elected	1	Total Votes	50	UnderVoted Races:	0

### V-Smthfld Trust 4yr

JAMES MILLER (IND)	50
MONICA DOYLE (IND)	41
TIM ORWIG (IND)	34
MINDY MILLER (IND)	33

#### **Race Statistics**

Registered Voters:	152	Ballots Cast:	66	Blank Race:	4
Race Turnout Percentage:	43.42%	Possible Votes	198	OverVoted Races:	0
Number Elected	3	Total Votes	62	UnderVoted Races:	28

# V-Smthfld Trust 2yr

BRENDA SMITH (IND) 56

### **Race Statistics**

Registered Voters:	152	Ballots Cast:	66	Blank Race:	10
Race Turnout Percentage:	43.42%	Possible Votes	66	OverVoted Races:	0
Number Elected	1	Total Votes	56	UnderVoted Races:	0

### **Twp Cass Super**

ROBERTA A. SMITH (D)	165
NO CANDIDATE (NP)	

Registered Voters:	419	Ballots Cast:	184	Blank Race:	19
Race Turnout Percentage:	43.91%	Possible Votes	184	OverVoted Races:	0
Number Elected	1	Total Votes	165	UnderVoted Races:	0





### **CASS**

### **Twp Cass Clerk**

LINDA S. FORD (D) 168 NO CANDIDATE (NP)

#### **Race Statistics**

Registered Voters:	419	Ballots Cast:	184	Blank Race:	16
Race Turnout Percentage:	43.91%	Possible Votes	184	OverVoted Races:	0
Number Elected	1	Total Votes	168	UnderVoted Races:	0

### **Twp Cass Hwy**

DAVID R. HERRICK (D) 119

NO CANDIDATE (NP)

MICHAEL R. HENDERSON (IND) 63

#### **Race Statistics**

Registered Voters:	419	Ballots Cast:	184	Blank Race:	2
Race Turnout Percentage:	43.91%	Possible Votes	184	OverVoted Races:	0
Number Elected	1	Total Votes	182	UnderVoted Races:	0

# **Twp Cass Trust**

GREGORY S. MANUEL (D)	137
MARCUS G. BOYER (D)	153
RICHARD L. WILSON (D)	145
DENNIS SMYSOR (D)	144

NO CANDIDATE (NP)

#### **Race Statistics**

Registered Voters:	419	Ballots Cast:	184	Blank Race:	9
Race Turnout Percentage:	43.91%	Possible Votes	736	OverVoted Races:	0
Number Elected	4	Total Votes	175	UnderVoted Races:	121

### MTA Dist 3

NANCY J. RODDIS (D) 151

#### **Race Statistics**

Registered Voters:	419	Ballots Cast:	184	Blank Race:	33
Race Turnout Percentage:	43.91%	Possible Votes	184	OverVoted Races:	0
Number Elected	1	Total Votes	151	UnderVoted Races:	0

### Lib Spoon Rvr Full

E. BRUCE STARBUCK (NP) 156

### **Race Statistics**

Registered Voters:	419	Ballots Cast:	184	Blank Race:	28
Race Turnout Percentage:	43.91%	Possible Votes	368	OverVoted Races:	0
Number Elected	2	Total Votes	156	UnderVoted Races:	156

### Lib Spoon Rvr 2yr

ALICE KUZNIAR (NP) 156

Registered Voters:	419	Ballots Cast:	184	Blank Race:	28
Race Turnout Percentage:	43.91%	Possible Votes	368	OverVoted Races:	0
Number Elected	2	Total Votes	156	UnderVoted Races:	156





### **CASS**

### **CUSD 3 Fulton**

Cass Township 6N Ran (NP)

DEBORA DEAKIN (NP)

Bernadotte Township (NP)

DAWN STAMBAUGH (NP)

120

Putman Township 6N R (NP)

CONNIE DAVIS (NP) 109

Joshua Township 7N R (NP)

Joshua Township 7N R (NP)

SUE MCCANCE (NP) 134

#### **Race Statistics**

Registered Voters: 419 Ballots Cast: 184 Blank Race: 18 Race Turnout Percentage: 43.91% Possible Votes 736 OverVoted Races: 0 **Total Votes** Number Elected 166 UnderVoted Races: 172

### CC534 Spoon Rvr 6yr

JOHN LOEBACH (NP) 39
KENT SCHLEICH (NP) 101
JERRY CREMER (NP) 37
GAYLE BLODGETT (NP) 102

#### **Race Statistics**

Registered Voters: Ballots Cast: Blank Race: 419 184 26 Race Turnout Percentage: 43.91% Possible Votes 368 OverVoted Races: 0 Total Votes Number Elected 158 UnderVoted Races: 37

### CC534 Spoon Rvr 2yr

BETTY TAYLOR (NP) 147

#### **Race Statistics**

Registered Voters: 419 **Ballots Cast:** 184 Blank Race: 37 Race Turnout Percentage: 43.91% Possible Votes 184 OverVoted Races: 0 Number Elected **Total Votes** 147 UnderVoted Races: 0

### **ESR Fulton Schuyler**

SALLY S. BAIR (NP) 118
DELORES POSTIN (NP) 131
FRANCIS WILSON (NP) 93

### **Race Statistics**

419 Ballots Cast: 184 Blank Race: 38 Registered Voters: Race Turnout Percentage: 43.91% Possible Votes 552 OverVoted Races: 0 **Total Votes** UnderVoted Races: Number Elected 146 96

### **Cnty School Tax**

YES (NP) 71 NO (NP) 106

### **Race Statistics**

Registered Voters: 419 Ballots Cast: 184 Blank Race: 7 Race Turnout Percentage: 43.91% Possible Votes 184 OverVoted Races: 0 **Total Votes** UnderVoted Races: Number Elected 177 0





# **CASS**

# **Fire Smithfld Prop**

YES (NP) 67 NO (NP) 69

### **Race Statistics**

Registered Voters:	316	Ballots Cast:	143	Blank Race:	7
Race Turnout Percentage:	45.25%	Possible Votes	143	OverVoted Races:	0
Number Elected	1	Total Votes	136	UnderVoted Races:	0



76 CASS

### **DEERFIELD**

### **Twp Deerfld Super**

TERESA L. KNOTT (R) 113 NO CANDIDATE (NP)

#### **Race Statistics**

Registered Voters:	221	Ballots Cast:	121	Blank Race:	8
Race Turnout Percentage:	54.75%	Possible Votes	121	OverVoted Races:	0
Number Elected	1	Total Votes	113	UnderVoted Races:	0

### **Twp Deerfld Clerk**

MAXINE VIGNA (R) 41
NANCY QUICK (D) 79

#### **Race Statistics**

Registered Voters:	221	Ballots Cast:	121	Blank Race:	1
Race Turnout Percentage:	54.75%	Possible Votes	121	OverVoted Races:	0
Number Elected	1	Total Votes	120	UnderVoted Races:	0

### **Twp Deerfld Hwy**

WILLIAM H. SHUMAKER (R) 30 BOBBY A. CHAMBERS (D) 91

#### **Race Statistics**

Registered Voters:	221	Ballots Cast:	121	Blank Race:	0
Race Turnout Percentage:	54.75%	Possible Votes	121	OverVoted Races:	0
Number Elected	1	Total Votes	121	UnderVoted Races:	0

### **Twp Deerfld Trust**

MICHAEL QUICK (R)	97
DAVID HARPER (R)	86
DARRELL BLOUT (R)	64
FRANCES J. FISHER (D)	39
BARRY FISHER (D)	66
STACY L. HAGGERTY (D)	32
KRISTY M. CHAMBERS (D)	44

#### **Race Statistics**

Registered Voters:	221	Ballots Cast:	121	Blank Race:	0
Race Turnout Percentage:	54.75%	Possible Votes	484	OverVoted Races:	0
Number Elected	4	Total Votes	121	UnderVoted Races:	56

### MTA Dist 1

No Candidate (NP)

#### **Race Statistics**

Registered Voters: Ballots Cast: Blank Race:
Race Turnout Percentage: % Possible Votes OverVoted Races:
Number Elected Total Votes UnderVoted Races:

### **Park Valley**

JOHN OLSON (NP) 73

### **Race Statistics**

Registere	d Voters:	148	Ballots Cast:	89	Blank Race:	16
Race Tur	nout Percentage:	60.14%	Possible Votes	89	OverVoted Races:	0
Number E	Elected	1	Total Votes	73	UnderVoted Races:	0



77 DEERFIELD

### **DEERFIELD**

### Lib Spoon Rvr Full

E. BRUCE STARBUCK (NP) 34

#### **Race Statistics**

Registered Voters:	98	Ballots Cast:	45	Blank Race:	11
Race Turnout Percentage:	45.92%	Possible Votes	90	OverVoted Races:	0
Number Elected	2	Total Votes	34	UnderVoted Races:	34

# Lib Spoon Rvr 2yr

ALICE KUZNIAR (NP) 35

#### **Race Statistics**

Registered Voters:	98	Ballots Cast:	45	Blank Race:	10
Race Turnout Percentage:	45.92%	Possible Votes	90	OverVoted Races:	0
Number Elected	2	Total Votes	35	UnderVoted Races:	35

### **CUSD 3 Fulton**

Cass Township 6N Ran (NP)

DEBORA DEAKIN (NP)	25
Bernadotte Township (NP)	
DAWN STAMBAUGH (NP)	23
Putman Township 6N R (NP)	
CONNIE DAVIS (NP)	25
Joshua Township 7N R (NP)	
SUE MCCANCE (NP)	27

#### **Race Statistics**

Registered Voters:	98	Ballots Cast:	45	Blank Race:	9
Race Turnout Percentage:	45.92%	Possible Votes	180	OverVoted Races:	0
Number Elected	4	Total Votes	36	UnderVoted Races:	44

# **CUSD 4 Spoon Rvr**

Fairview Township 8N (NP)

SCOTT W. PERRILLES (NP)	40
GARY TOMPKINS (NP)	49
Young Hickory Townsh (NP)	
JOHN L. DAVIS III (NP)	34
LANCE TAROCHIONE (NP)	45

### **Race Statistics**

Registered Voters:	121	Ballots Cast:	74	Blank Race:	8
Race Turnout Percentag	e: 61.16%	Possible Votes	222	OverVoted Races:	0
Number Elected	3	Total Votes	66	UnderVoted Races:	30

### **CUSD 170 Bushnell**

Bushnell-Prairie Cit (NP)

CRAIG F. PIERCE (NP)	0
JEFF PENDARVIS (NP)	0
DANIEL R. MAHR (NP)	2

Registered Voters:	2	Ballots Cast:	2	Blank Race:	0
Race Turnout Percentage:	100.00%	Possible Votes	2	OverVoted Races:	0
Number Elected	1	Total Votes	2	UnderVoted Races:	0



### **DEERFIELD**

### CUSD 170 Rem

"
۱

JERRIE ANN WALTERS (NP)	2
STEVE HESS (NP)	1
JONATHAN MILLER (NP)	1

#### **Race Statistics**

Registered Voters:	2	Ballots Cast:	2	Blank Race:	0
Race Turnout Percentage	e: 100.00%	Possible Votes	4	OverVoted Races:	0
Number Flected	2	Total Votes	2	UnderVoted Races:	0

### CC534 Spoon Rvr 6yr

JOHN LOEBACH (NP)	28
KENT SCHLEICH (NP)	77
JERRY CREMER (NP)	29
GAYLE BLODGETT (NP)	50

#### **Race Statistics**

Registered Voters:	221	Ballots Cast:	121	Blank Race:	16
Race Turnout Percentage:	54.75%	Possible Votes	242	OverVoted Races:	0
Number Elected	2	Total Votes	105	UnderVoted Races:	26

### CC534 Spoon Rvr 2yr

BETTY TAYLOR (NP) 98

#### **Race Statistics**

Registered Voters:	221	Ballots Cast:	121	Blank Race:	23
Race Turnout Percentage:	54.75%	Possible Votes	121	OverVoted Races:	0
Number Elected	1	Total Votes	98	UnderVoted Races:	0

# **ESR Fulton Schuyler**

SALLY S. BAIR (NP)	61
DELORES POSTIN (NP)	97
FRANCIS WILSON (NP)	45

### **Race Statistics**

Registered Voters:	219	Ballots Cast:	119	Blank Race:	15
Race Turnout Percentage:	54.34%	Possible Votes	357	OverVoted Races:	0
Number Elected	3	Total Votes	104	UnderVoted Races:	109

### ESR 6yr Han McDon

MERLIN REDENIUS (NP)	1
GERALD WHITE (NP)	2

#### **Race Statistics**

Registered Voters:	2	Ballots Cast:	2	Blank Race:	0
Race Turnout Percentage	: 100.00%	Possible Votes	4	OverVoted Races:	0
Number Elected	2	Total Votes	2	UnderVoted Races:	1

# ESR 2yr Han McDon

NO CANDIDATE (NP)

#### **Race Statistics**

Registered Voters:		Ballots Cast:	Blank Race:
Race Turnout Percentage:	%	Possible Votes	OverVoted Races:
Number Elected		Total Votes	UnderVoted Races:

DEERFIELD



79

# **DEERFIELD**

### **Cnty School Tax**

YES (NP) 41 NO (NP) 71

#### **Race Statistics**

Registered Voters:	221	Ballots Cast:	121	Blank Race:	9
Race Turnout Percentage:	54.75%	Possible Votes	121	OverVoted Races:	0
Number Elected	1	Total Votes	112	UnderVoted Races:	0

# **Fire Smithfld Prop**

YES (NP) 0 NO (NP) 0

#### **Race Statistics**

Registered Voters: Ballots Cast: Blank Race: Race Turnout Percentage: % Possible Votes OverVoted Find Votes UnderVoted

OverVoted Races: UnderVoted Races:



80 DEERFIELD

### **ELLISVILLE**

\ <i>'</i> – i			
V-HI	lisvil	א או	rac
<b>V</b> - I	11 <b>3</b> 4 11	10 1	100

ERIC GROVE (CIT) 24

**Race Statistics** 

61 Ballots Cast: Blank Race: Registered Voters: 26 2 Race Turnout Percentage: 42.62% Possible Votes 26 OverVoted Races: 0 Number Elected Total Votes 24 UnderVoted Races: 0

**V-Ellisville Clerk** 

RAYMONIA KRIEGER (CIT) 22

**Race Statistics** 

Ballots Cast: Registered Voters: 61 26 Blank Race: 4 Race Turnout Percentage: 42.62% Possible Votes 26 OverVoted Races: 0 Number Elected **Total Votes** 22 UnderVoted Races: 0

**V-Ellisville Treas** 

CAROL GOLDSMITH (CIT) 23

**Race Statistics** 

Ballots Cast: 61 26 Blank Race: Registered Voters: 3 Race Turnout Percentage: 42.62% Possible Votes 26 OverVoted Races: 0 Total Votes UnderVoted Races: Number Elected 23 0

**V-Ellisville Trust** 

EUGENE GOLDSMITH (CIT) 21
GARRETT LAWSON (CIT) 23
JANICE LAWSON (CIT) 23

**Race Statistics** 

Registered Voters:61Ballots Cast:26Blank Race:1Race Turnout Percentage:42.62%Possible Votes78OverVoted Races:0Number Elected3Total Votes25UnderVoted Races:8

Twp Ellisvl Super

JAMES D. MURPHY (R) 35 NO CANDIDATE (NP)

**Race Statistics** 

Registered Voters: 104 **Ballots Cast:** 41 Blank Race: 6 0 Race Turnout Percentage: 39.42% Possible Votes 41 OverVoted Races: Number Elected **Total Votes** 35 UnderVoted Races: 0

Twp Ellisvl Clerk

NO CANDIDATE (NP)

NO CANDIDATE (NP)

**Race Statistics** 

Registered Voters: Ballots Cast:
Race Turnout Percentage: % Possible Votes
Number Elected Total Votes

Blank Race: OverVoted Races: UnderVoted Races:



81 ELLISVILLE

### **ELLISVILLE**

### Twp Ellisvl Hwy

NO CANDIDATE (NP)

NO CANDIDATE (NP)

#### **Race Statistics**

Registered Voters: Ballots Cast: Blank Race:
Race Turnout Percentage: % Possible Votes OverVoted Races:
Number Elected Total Votes UnderVoted Races:

### Twp Ellisvl Trust

NO CANDIDATE (NP)

NO CANDIDATE (NP)
Write-in (NP) 3

#### **Race Statistics**

Registered Voters:104Ballots Cast:41Blank Race:38Race Turnout Percentage:39.42%Possible Votes164OverVoted Races:0Number Elected4Total Votes3UnderVoted Races:9

### MTA Dist 1

No Candidate (NP)

#### **Race Statistics**

Registered Voters: Ballots Cast: Blank Race:
Race Turnout Percentage: % Possible Votes OverVoted Races:
Number Elected Total Votes UnderVoted Races:

### Park Valley

JOHN OLSON (NP) 20

#### **Race Statistics**

Registered Voters: 71 Ballots Cast: 28 Blank Race: 8 Race Turnout Percentage: 39.44% Possible Votes 28 OverVoted Races: 0 **Number Elected Total Votes** 20 UnderVoted Races: 0

### CUSD 4 Spoon Rvr

Fairview Township 8N (NP)

SCOTT W. PERRILLES (NP)	16
GARY TOMPKINS (NP)	23
Young Hickory Townsh (NP)	
JOHN L. DAVIS III (NP)	20
LANCE TAROCHIONE (NP)	20

#### **Race Statistics**

Registered Voters:	90	Ballots Cast:	37	Blank Race:	8
Race Turnout Percentage:	41.11%	Possible Votes	111	OverVoted Races:	0
Number Elected	3	Total Votes	29	UnderVoted Races:	8

### CC518 Sandburg 6yr

JON A. SIBLEY, SR. (NP)	3
LEE E. JOHNSON (NP)	4
MICHAEL T. BAVERY (NP)	4

#### **Race Statistics**

Registered Voters:	31	Ballots Cast:	12	Blank Race:	6
Race Turnout Percentage:	38.71%	Possible Votes	24	OverVoted Races:	0
Number Elected	2	Total Votes	6	UnderVoted Races:	1



82 ELLISVILLE

### **ELLISVILLE**

### CC518 Sandburg 4yr

SANDRA L. WOOD (NP) 7

#### **Race Statistics**

Registered Voters:	31	Ballots Cast:	12	Blank Race:	5
Race Turnout Percentage:	38.71%	Possible Votes	12	OverVoted Races:	0
Number Elected	1	Total Votes	7	UnderVoted Races:	0

# CC534 Spoon Rvr 6yr

JOHN LOEBACH (NP)	5
KENT SCHLEICH (NP)	16
JERRY CREMER (NP)	11
GAYLE BLODGETT (NP)	10

#### **Race Statistics**

Registered Voters:	73	Ballots Cast:	29	Blank Race:	6
Race Turnout Percentage:	39.73%	Possible Votes	58	OverVoted Races:	0
Number Elected	2	Total Votes	23	UnderVoted Races:	4

# CC534 Spoon Rvr 2yr

BETTY TAYLOR (NP) 23

#### **Race Statistics**

Registered Voters:	73	Ballots Cast:	29	Blank Race:	6
Race Turnout Percentage:	39.73%	Possible Votes	29	OverVoted Races:	0
Number Elected	1	Total Votes	23	UnderVoted Races:	0

### **ESR Fulton Schuyler**

SALLY S. BAIR (NP)	24
DELORES POSTIN (NP)	35
FRANCIS WILSON (NP)	20

#### **Race Statistics**

Registered Voters:	104	Ballots Cast:	41	Blank Race:	4
Race Turnout Percentage:	39.42%	Possible Votes	123	OverVoted Races:	0
Number Elected	3	Total Votes	37	UnderVoted Races:	32

# **Cnty School Tax**

YES (NP)	19
NO (NP)	22

#### **Race Statistics**

Registered Voters:	104	Ballots Cast:	41	Blank Race:	0
Race Turnout Percentage:	39.42%	Possible Votes	41	OverVoted Races:	0
Number Elected	1	Total Votes	41	UnderVoted Races:	0



83 ELLISVILLE

### **FAIRVIEW**

### **V-Fairview Pres**

BARRY TAYLOR (IND) 88

#### **Race Statistics**

Registered Voters:	360	Ballots Cast:	95	Blank Race:	7
Race Turnout Percentage:	26.39%	Possible Votes	95	OverVoted Races:	0
Number Elected	1	Total Votes	88	UnderVoted Races:	0

### **V-Fairview Clerk**

SANDRA HICKMAN (IND) 89

#### **Race Statistics**

Registered Voters:	360	Ballots Cast:	95	Blank Race:	6
Race Turnout Percentage:	26.39%	Possible Votes	95	OverVoted Races:	0
Number Elected	1	Total Votes	89	UnderVoted Races:	0

### **V-Fairview Trust**

BRIAN NELL (IND)	85
NELS HICKMAN, JR. (IND)	82
ELICIA MUNSON (IND)	88

#### **Race Statistics**

Registered Voters:	360	Ballots Cast:	95	Blank Race:	3
Race Turnout Percentage:	26.39%	Possible Votes	285	OverVoted Races:	0
Number Elected	3	Total Votes	92	UnderVoted Races:	21

### **Twp Fairvw Super**

NO CANDIDATE (NP)

NO CANDIDATE (NP)

#### **Race Statistics**

Registered Voters:		Ballots Cast:	Blank Race:
Race Turnout Percentage:	%	Possible Votes	OverVoted Races:
Number Elected		Total Votes	UnderVoted Races:

# **Twp Fairvw Clerk**

WENDY TESSIER (R)	100
NO CANDIDATE (NP)	

#### **Race Statistics**

Registered Voters:	522	Ballots Cast:	118	Blank Race:	18
Race Turnout Percentage:	22.61%	Possible Votes	118	OverVoted Races:	0
Number Elected	1	Total Votes	100	UnderVoted Races:	0

### **Twp Fairvw Hwy**

JOSEPH O. BURKIETT (R)	103
NO CANDIDATE (NP)	

Desistant d Vatera	E00	Dellata Casti	110	Dlank Daga	15
Registered Voters:	522	Ballots Cast:	118	Blank Race:	15
Race Turnout Percentage:	22.61%	Possible Votes	118	OverVoted Races:	0
Number Elected	1	Total Votes	103	UnderVoted Races:	0





# **FAIRVIEW**

### **Twp Fairvw Trust**

KENNETH LOCK (R)	94
FRED SCHLEICH (R)	106
RICHARD D. ZEPP (R)	79
MARIE REEDER (D)	98

#### **Race Statistics**

Registered Voters:	522	Ballots Cast:	118	Blank Race:	3
Race Turnout Percentage:	22.61%	Possible Votes	472	OverVoted Races:	0
Number Elected	4	Total Votes	115	UnderVoted Races:	83

### **Park Valley**

JOHN OLSON (NP) 105

#### **Race Statistics**

Registered Voters:	522	Ballots Cast:	118	Blank Race:	13
Race Turnout Percentage:	22.61%	Possible Votes	118	OverVoted Races:	0
Number Elected	1	Total Votes	105	UnderVoted Races:	0

# Lib Valley

JEFFERY R. TAYLOR (NP)	95
MICHELE R. MYERS (NP)	96

#### **Race Statistics**

Registered Voters:	522	Ballots Cast:	118	Blank Race:	10
Race Turnout Percentage:	22.61%	Possible Votes	236	OverVoted Races:	0
Number Elected	2	Total Votes	108	UnderVoted Races:	25

### **CUSD 4 Spoon Rvr**

Fairview Township 8N (NP)

SCOTT W. PERRILLES (NP)	71
GARY TOMPKINS (NP)	72
Young Hickory Townsh (NP)	
JOHN L. DAVIS III (NP)	69
LANCE TAROCHIONE (NP)	61

#### **Race Statistics**

Registered Voters:	519	Ballots Cast:	118	Blank Race:	9
Race Turnout Percentage:	22.74%	Possible Votes	354	OverVoted Races:	0
Number Elected	3	Total Votes	109	UnderVoted Races:	54

# **CUSD 265 Frmgtn Cen**

B.J. OLDFIELD (NP)	0
CHAD JOHNSON (NP)	0
WENDY CLARK (NP)	0
JOHN MARTIN (NP)	0
DEBRA ISBELL (NP)	0

Registered Voters:		Ballots Cast:	Blank Race:
Race Turnout Percentage:	%	Possible Votes	OverVoted Races:
Number Elected		Total Votes	UnderVoted Races:





# **FAIRVIEW**

CC534 Spoon	Rvr	6yr
-------------	-----	-----

JOHN LOEBACH (NP)	24
KENT SCHLEICH (NP)	73
JERRY CREMER (NP)	40
GAYLE BLODGETT (NP)	51

#### **Race Statistics**

Registered Voters:	522	Ballots Cast:	118	Blank Race:	6
Race Turnout Percentage:	22.61%	Possible Votes	236	OverVoted Races:	0
Number Elected	2	Total Votes	112	UnderVoted Races:	36

### CC534 Spoon Rvr 2yr

BETTY TAYLOR (NP) 102

#### **Race Statistics**

Registered Voters:	522	Ballots Cast:	118	Blank Race:	16
Race Turnout Percentage:	22.61%	Possible Votes	118	OverVoted Races:	0
Number Elected	1	Total Votes	102	UnderVoted Races:	0

# **ESR Fulton Schuyler**

SALLY S. BAIR (NP)	73
DELORES POSTIN (NP)	92
FRANCIS WILSON (NP)	63

#### **Race Statistics**

Registered Voters:	519	Ballots Cast:	118	Blank Race:	16
Race Turnout Percentage:	22.74%	Possible Votes	354	OverVoted Races:	0
Number Elected	3	Total Votes	102	UnderVoted Races:	78

# **ESR 6yr Peoria**

Write-in (NP) 0

#### **Race Statistics**

Registered Voters:		Ballots Cast:	Blank Race:
Race Turnout Percentage:	%	Possible Votes	OverVoted Races:
Number Elected		Total Votes	UnderVoted Races:

# **ESR 4yr Peoria**

MARK KEMPER (NP)	0
Write-in (NP)	0

#### **Race Statistics**

Registered Voters:		Ballots Cast:	Blank Race:
Race Turnout Percentage:	%	Possible Votes	OverVoted Races:
Number Elected		Total Votes	UnderVoted Races:

# **Cnty School Tax**

YES (NP)	51
NO (NP)	55

Registered Voters:	522	Ballots Cast:	118	Blank Race:	12
Race Turnout Percentage:	22.61%	Possible Votes	118	OverVoted Races:	0
Number Elected	1	Total Votes	106	UnderVoted Races:	0





### **FARMERS**

### **V-Table Grv Pres**

KEITH KROHE (CIT) 60 NO CANDIDATE (NP)

#### **Race Statistics**

Registered Voters:	203	Ballots Cast:	67	Blank Race:	7
Race Turnout Percentage:	33.00%	Possible Votes	67	OverVoted Races:	0
Number Elected	1	Total Votes	60	UnderVoted Races:	0

### **V-Table Grv Trust**

JEFFREY HILLYER (CIT)	24
PHILLIP RICHMOND (CIT)	36
JAMIE WHITE (CIT)	14
NICHOLAS FRANCE (PEO)	49
STACEY STEELE (PEO)	36
ROBIN HOLLENBACK (PEO)	19

#### **Race Statistics**

Registered Voters:	203	Ballots Cast:	67	Blank Race:	0
Race Turnout Percentage:	33.00%	Possible Votes	201	OverVoted Races:	0
Number Elected	3	Total Votes	67	UnderVoted Races:	23

# Twp Farmers Super

CARA L. YOCUM (R)	82
NO CANDIDATE (NP)	

#### **Race Statistics**

Registered Voters:	295	Ballots Cast:	92	Blank Race:	10
Race Turnout Percentage:	31.19%	Possible Votes	92	OverVoted Races:	0
Number Elected	1	Total Votes	82	UnderVoted Races:	0

# **Twp Farmers Clerk**

JUDITH MALOTT (R)	88
NO CANDIDATE (NP)	

### **Race Statistics**

Registered Voters:	295	Ballots Cast:	92	Blank Race:	4
Race Turnout Percentage:	31.19%	Possible Votes	92	OverVoted Races:	0
Number Elected	1	Total Votes	88	UnderVoted Races:	0

# **Twp Farmers Hwy**

KEVIN CHENOWETH (R)	85
NO CANDIDATE (NP)	

Registered Voters:	295	Ballots Cast:	92	Blank Race:	7
Race Turnout Percentage:	31.19%	Possible Votes	92	OverVoted Races:	0
Number Elected	1	Total Votes	85	UnderVoted Races:	0





### **FARMERS**

	<b>Twp</b>	<b>Farmers</b>	Trust
--	------------	----------------	-------

ROD W. WILSON (R)	72
KENNETH KAUFMAN (R)	69
DAN A. FARR (R)	69
JOE P. BURKETTA (R)	61

NO CANDIDATE (NP)

#### **Race Statistics**

Registered Voters:	295	Ballots Cast:	92	Blank Race:	7
Race Turnout Percentage:	31.19%	Possible Votes	368	OverVoted Races:	0
Number Elected	4	Total Votes	85	UnderVoted Races:	69

### MTA Dist 3

NANCY J. RODDIS (D) 76

#### **Race Statistics**

Registered Voters:	295	Ballots Cast:	92	Blank Race:	16
Race Turnout Percentage:	31.19%	Possible Votes	92	OverVoted Races:	0
Number Elected	1	Total Votes	76	UnderVoted Races:	0

### CUSD 2 VIT

Vermont Township 4N (NP)

BOB COULTER (NP)	74
Farmers Township 5N (NP)	
LARRY E. PAYNE (NP)	82
Pleasant Township 4N (NP)	
ROBERT LASCELLES (NP)	67

### **Race Statistics**

Registered Voters:	295	Ballots Cast:	92	Blank Race:	5
Race Turnout Percentage:	31.19%	Possible Votes	276	OverVoted Races:	0
Number Elected	3	Total Votes	87	UnderVoted Races:	38

# CC534 Spoon Rvr 6yr

JOHN LOEBACH (NP)	15
KENT SCHLEICH (NP)	46
JERRY CREMER (NP)	36
GAYLE BLODGETT (NP)	38

### **Race Statistics**

Registered Voters:	295	Ballots Cast:	92	Blank Race:	19
Race Turnout Percentage:	31.19%	Possible Votes	184	OverVoted Races:	0
Number Elected	2	Total Votes	73	UnderVoted Races:	11

# CC534 Spoon Rvr 2yr

BETTY TAYLOR (NP) 75

Registered Voters:	295	Ballots Cast:	92	Blank Race:	17
Race Turnout Percentage:	31.19%	Possible Votes	92	OverVoted Races:	0
Number Elected	1	Total Votes	75	UnderVoted Races:	0





# **FARMERS**

# **ESR Fulton Schuyler**

SALLY S. BAIR (NP)	63
DELORES POSTIN (NP)	63
FRANCIS WILSON (NP)	50

### **Race Statistics**

Registered Voters:	295	Ballots Cast:	92	Blank Race:	17
Race Turnout Percentage:	31.19%	Possible Votes	276	OverVoted Races:	0
Number Elected	3	Total Votes	75	UnderVoted Races:	49

# **Cnty School Tax**

YES (NP)	34
NO (NP)	53

#### **Race Statistics**

Registered Voters:	295	Ballots Cast:	92	Blank Race:	5
Race Turnout Percentage:	31.19%	Possible Votes	92	OverVoted Races:	0
Number Elected	1	Total Votes	87	UnderVoted Races:	0



89 FARMERS

### **FARMINGTON 1**

### **C-Frmngtn Mayor**

KENN STUFFLEBEAM (IND) 135

#### **Race Statistics**

Registered Voters:	664	Ballots Cast:	149	Blank Race:	14
Race Turnout Percentage:	22.44%	Possible Votes	149	OverVoted Races:	0
Number Elected	1	Total Votes	135	UnderVoted Races:	0

# **C-Farmington Clerk**

NANCY REED (IND)	87
LEIGH ANN STEPHENS (IND)	47

#### **Race Statistics**

Registered Voters:	664	Ballots Cast:	149	Blank Race:	15
Race Turnout Percentage:	22.44%	Possible Votes	149	OverVoted Races:	0
Number Elected	1	Total Votes	134	UnderVoted Races:	0

### C-Farmington Wd 2

LESLYE D. SMITH (IND) 119

#### **Race Statistics**

Registered Voters:	664	Ballots Cast:	149	Blank Race:	30
Race Turnout Percentage:	22.44%	Possible Votes	149	OverVoted Races:	0
Number Elected	1	Total Votes	119	UnderVoted Races:	0

### **Twp Frmngtn Super**

DEBRA S. NEAL (D)	127
NO CANDIDATE (NP)	

#### **Race Statistics**

Registered Voters:	681	Ballots Cast:	152	Blank Race:	25
Race Turnout Percentage:	22.32%	Possible Votes	152	OverVoted Races:	0
Number Elected	1	Total Votes	127	UnderVoted Races:	0

# **Twp Frmngtn Clerk**

SANDRA K. HORN (D)	109
NO CANDIDATE (NP)	

### **Race Statistics**

Registered Voters:	681	Ballots Cast:	152	Blank Race:	43
Race Turnout Percentage:	22.32%	Possible Votes	152	OverVoted Races:	0
Number Elected	1	Total Votes	109	UnderVoted Races:	0

### **Twp Frmngtn Assess**

JOAN HOLMES (D)	107
NO CANDIDATE (NP)	

Registered Voters:	681	Ballots Cast:	152	Blank Race:	45
Race Turnout Percentage:	22.32%	Possible Votes	152	OverVoted Races:	0
Number Elected	1	Total Votes	107	UnderVoted Races:	0



# **FARMINGTON 1**

### **Twp Frmington Hwy**

PAUL BALAGNA (D) 118 NO CANDIDATE (NP)

#### **Race Statistics**

Registered Voters:	681	Ballots Cast:	152	Blank Race:	34
Race Turnout Percentage:	22.32%	Possible Votes	152	OverVoted Races:	0
Number Elected	1	Total Votes	118	UnderVoted Races:	0

# **Twp Frmngtn Trust**

LINDA BEARDEN (D)	64
RICHARD L. HITCHCOCK (D)	95
LARRY L. ULM (D)	109
KEVIN WYANT (D)	88
ROBERT A. DELOST (R)	66

#### **Race Statistics**

Registered Voters:	681	Ballots Cast:	152	Blank Race:	12
Race Turnout Percentage:	22.32%	Possible Votes	608	OverVoted Races:	0
Number Elected	4	Total Votes	140	UnderVoted Races:	138

# **Park Farmington**

NO CANDIDATE (NP)

#### **Race Statistics**

Registered Voters:		Ballots Cast:	Blank Race:
Race Turnout Percentage:	%	Possible Votes	OverVoted Races:
Number Elected		Total Votes	UnderVoted Races:

### **Lib Farmington**

KIM LUNA (NP)	64
MARETTE L. PLUMER (NP)	85
MYRNA C. KLATT (NP)	48
CANDY S. JOHNSON (NP)	80
CHERYL CLARDY (NP)	73

#### **Race Statistics**

Registered Voters:	681	Ballots Cast:	152	Blank Race:	6
Race Turnout Percentage:	22.32%	Possible Votes	456	OverVoted Races:	0
Number Elected	3	Total Votes	146	UnderVoted Races:	88

# **CUSD 265 Frmgtn Cen**

B.J. OLDFIELD (NP)	67
CHAD JOHNSON (NP)	82
WENDY CLARK (NP)	92
JOHN MARTIN (NP)	71
DEBRA ISBELL (NP)	61

### **Race Statistics**

Registered Voters:	681	Ballots Cast:	152	Blank Race:	8
Race Turnout Percentage:	22.32%	Possible Votes	456	OverVoted Races:	0
Number Elected	3	Total Votes	144	UnderVoted Races:	59



# **FARMINGTON 1**

CC534 Spoon	Rvr	6yr
-------------	-----	-----

JOHN LOEBACH (NP)	29
KENT SCHLEICH (NP)	83
JERRY CREMER (NP)	23
GAYLE BLODGETT (NP)	73

#### **Race Statistics**

Registered Voters:	681	Ballots Cast:	152	Blank Race:	37
Race Turnout Percentage:	22.32%	Possible Votes	304	OverVoted Races:	0
Number Elected	2	Total Votes	115	UnderVoted Races:	22

### CC534 Spoon Rvr 2yr

BETTY TAYLOR (NP) 109

#### **Race Statistics**

Registered Voters:	681	Ballots Cast:	152	Blank Race:	43
Race Turnout Percentage:	22.32%	Possible Votes	152	OverVoted Races:	0
Number Elected	1	Total Votes	109	UnderVoted Races:	0

# **ESR 6yr Peoria**

Write-in (NP) 0

#### **Race Statistics**

Registered Voters:	681	Ballots Cast:	152	Blank Race:	152
Race Turnout Percentage:	22.32%	Possible Votes	304	OverVoted Races:	0
Number Elected	2	Total Votes	0	UnderVoted Races:	0

### **ESR 4yr Peoria**

MARK KEMPER	(NP) 103	3
Write-in (NP)		1

### **Race Statistics**

Registered Voters:	681	Ballots Cast:	152	Blank Race:	49
Race Turnout Percentage:	22.32%	Possible Votes	304	OverVoted Races:	0
Number Elected	2	Total Votes	103	UnderVoted Races:	102

# **Cnty School Tax**

YES (NP)	66	
NO (NP)	77	

#### **Race Statistics**

Registered Voters:	681	Ballots Cast:	152	Blank Race:	9
Race Turnout Percentage:	22.32%	Possible Votes	152	OverVoted Races:	0
Number Elected	1	Total Votes	143	UnderVoted Races:	0



# **FARMINGTON 2**

C-Frmngtn May	vor
---------------	-----

KENN STUFFLEBEAM (IND) 23

#### **Race Statistics**

Registered Voters:	142	Ballots Cast:	24	Blank Race:	1
Race Turnout Percentage:	16.90%	Possible Votes	24	OverVoted Races:	0
Number Elected	1	Total Votes	23	UnderVoted Races:	0

# **C-Farmington Clerk**

NANCY REED (IND)	15
LEIGH ANN STEPHENS (IND)	7

#### **Race Statistics**

Registered Voters:	142	Ballots Cast:	24	Blank Race:	2
Race Turnout Percentage:	16.90%	Possible Votes	24	OverVoted Races:	0
Number Elected	1	Total Votes	22	UnderVoted Races:	0

### **C-Farmington Wd 1**

MATTHEW ULM (IND) 24

#### **Race Statistics**

Registered Voters:	142	Ballots Cast:	24	Blank Race:	0
Race Turnout Percentage:	16.90%	Possible Votes	24	OverVoted Races:	0
Number Elected	1	Total Votes	24	UnderVoted Races:	0

# **Twp Frmngtn Super**

DEBRA S. NEAL (D)	30
NO CANDIDATE (NP)	

#### **Race Statistics**

Registered Voters:	214	Ballots Cast:	37	Blank Race:	7
Race Turnout Percentage:	17.29%	Possible Votes	37	OverVoted Races:	0
Number Elected	1	Total Votes	30	UnderVoted Races:	0

# Twp Frmngtn Clerk

SANDRA K. HORN (D)	25
NO CANDIDATE (NP)	

#### **Race Statistics**

Registered Voters:	214	Ballots Cast:	37	Blank Race:	12
Race Turnout Percentage:	17.29%	Possible Votes	37	OverVoted Races:	0
Number Elected	1	Total Votes	25	UnderVoted Races:	0

### **Twp Frmngtn Assess**

JOAN HOLMES (D)	25
NO CANDIDATE (NP)	

### **Race Statistics**

Registered Voters:	214	Ballots Cast:	37	Blank Race:	12
Race Turnout Percentage:	17.29%	Possible Votes	37	OverVoted Races:	0
Number Elected	1	Total Votes	25	UnderVoted Races:	0



# **FARMINGTON 2**

### **Twp Frmington Hwy**

PAUL BALAGNA (D) 33 NO CANDIDATE (NP)

#### **Race Statistics**

Registered Voters:	214	Ballots Cast:	37	Blank Race:	4
Race Turnout Percentage:	17.29%	Possible Votes	37	OverVoted Races:	0
Number Elected	1	Total Votes	33	UnderVoted Races:	0

# **Twp Frmngtn Trust**

LINDA BEARDEN (D)	23
RICHARD L. HITCHCOCK (D)	29
LARRY L. ULM (D)	28
KEVIN WYANT (D)	25
ROBERT A. DELOST (R)	13

#### **Race Statistics**

Registered Voters:	214	Ballots Cast:	37	Blank Race:	0
Race Turnout Percentage:	17.29%	Possible Votes	148	OverVoted Races:	0
Number Elected	4	Total Votes	37	UnderVoted Races:	30

# **Park Farmington**

NO CANDIDATE (NP)

#### **Race Statistics**

Registered Voters:		Ballots Cast:	Blank Race:
Race Turnout Percentage:	%	Possible Votes	OverVoted Races:
Number Elected		Total Votes	UnderVoted Races:

### **Lib Farmington**

KIM LUNA (NP)	11
MARETTE L. PLUMER (N	NP) 19
MYRNA C. KLATT (NP)	13
CANDY S. JOHNSON (N	P) 15
CHERYL CLARDY (NP)	19

#### **Race Statistics**

Registered Voters:	214	Ballots Cast:	37	Blank Race:	4
Race Turnout Percentage:	17.29%	Possible Votes	111	OverVoted Races:	0
Number Elected	3	Total Votes	33	UnderVoted Races:	22

# **CUSD 265 Frmgtn Cen**

B.J. OLDFIELD (NP)	25
CHAD JOHNSON (NP)	14
WENDY CLARK (NP)	22
JOHN MARTIN (NP)	20
DEBRA ISBELL (NP)	14

### **Race Statistics**

Registered Voters:	214	Ballots Cast:	37	Blank Race:	0
Race Turnout Percentage:	17.29%	Possible Votes	111	OverVoted Races:	0
Number Elected	3	Total Votes	37	UnderVoted Races:	16



# **FARMINGTON 2**

	_	_	_
CC534	Spoon	Rvr	6vr
CCJJT	ODUUII	1111	UVI

JOHN LOEBACH (NP)	5
KENT SCHLEICH (NP)	19
JERRY CREMER (NP)	4
GAYLE BLODGETT (NP)	18

#### **Race Statistics**

Registered Voters:	214	Ballots Cast:	37	Blank Race:	11
Race Turnout Percentage:	17.29%	Possible Votes	74	OverVoted Races:	0
Number Elected	2	Total Votes	26	UnderVoted Races:	6

### CC534 Spoon Rvr 2yr

BETTY TAYLOR (NP) 22

#### **Race Statistics**

Registered Voters:	214	Ballots Cast:	37	Blank Race:	15
Race Turnout Percentage:	17.29%	Possible Votes	37	OverVoted Races:	0
Number Elected	1	Total Votes	22	UnderVoted Races:	0

# **ESR 6yr Peoria**

Write-in (NP) 0

#### **Race Statistics**

Registered Voters:	214	Ballots Cast:	37	Blank Race:	37
Race Turnout Percentage:	17.29%	Possible Votes	74	OverVoted Races:	0
Number Elected	2	Total Votes	0	UnderVoted Races:	0

### **ESR 4yr Peoria**

MARK KEMPER (NP)	20
Write-in (NP)	0

### **Race Statistics**

Registered Voters:	214	Ballots Cast:	37	Blank Race:	17
9			- ·		17
Race Turnout Percentage:	17.29%	Possible Votes	74	OverVoted Races:	0
Number Elected	2	Total Votes	20	UnderVoted Races:	20

# **Cnty School Tax**

YES (NP)	9
NO (NP)	28

#### **Race Statistics**

Registered Voters:	214	Ballots Cast:	37	Blank Race:	0
Race Turnout Percentage:	17.29%	Possible Votes	37	OverVoted Races:	0
Number Elected	1	Total Votes	37	UnderVoted Races:	0



# **FARMINGTON 3**

•					_	
١	/_	N	l۸	rrie	Pre	C

RICHARD L. MYERS (IND) 19

#### **Race Statistics**

Registered Voters:	92	Ballots Cast:	25	Blank Race:	6
Race Turnout Percentage:	27.17%	Possible Votes	25	OverVoted Races:	0
Number Elected	1	Total Votes	19	UnderVoted Races:	0

### **V-Norris Clerk**

KENDEE DELONG (IND) 21

#### **Race Statistics**

Registered Voters:	92	Ballots Cast:	25	Blank Race:	4
Race Turnout Percentage:	27.17%	Possible Votes	25	OverVoted Races:	0
Number Elected	1	Total Votes	21	UnderVoted Races:	0

### V-Norris Trust 4yr

GREGORY S. WARD (IND)	16
BRENDA STANLEY (IND)	18
BOBBIE J. FULLER (IND)	10
DAVID C. ATCHLEY (IND)	14

#### **Race Statistics**

Registered Voters:	92	Ballots Cast:	25	Blank Race:	0
Race Turnout Percentage:	27.17%	Possible Votes	75	OverVoted Races:	0
Number Elected	3	Total Votes	25	UnderVoted Races:	17

### V-Norris Trust 2yr

DAVID AULD (IND) 21

#### **Race Statistics**

Registered Voters:	92	Ballots Cast:	25	Blank Race:	4
Race Turnout Percentage:	27.17%	Possible Votes	25	OverVoted Races:	0
Number Elected	1	Total Votes	21	UnderVoted Races:	0

# **Twp Frmngtn Super**

DE	BRA S. NEAL (D)	41
NO	CANDIDATE (NP)	

#### **Race Statistics**

Registered Voters:	200	Ballots Cast:	55	Blank Race:	14
Race Turnout Perce	ntage: 27.50%	Possible Votes	55	OverVoted Races:	0
Number Elected	1	Total Votes	41	UnderVoted Races:	0

# **Twp Frmngtn Clerk**

SANDRA K. HORN (D)	37
NO CANDIDATE (NP)	

### **Race Statistics**

Registered Voters:	200	Ballots Cast:	55	Blank Race:	18
Race Turnout Percentage:	27.50%	Possible Votes	55	OverVoted Races:	0
Number Elected	1	Total Votes	37	UnderVoted Races:	0



# **FARMINGTON 3**

qwT	Frmngtn Assess

JOAN HOLMES (D) 39 NO CANDIDATE (NP)

#### **Race Statistics**

Registered Voters:	200	Ballots Cast:	55	Blank Race:	16
Race Turnout Percentage:	27.50%	Possible Votes	55	OverVoted Races:	0
Number Elected	1	Total Votes	39	UnderVoted Races:	0

# **Twp Frmington Hwy**

PAUL BALAGNA (D) 41 NO CANDIDATE (NP)

#### **Race Statistics**

Registered Voters:	200	Ballots Cast:	55	Blank Race:	14
Race Turnout Percentage:	27.50%	Possible Votes	55	OverVoted Races:	0
Number Elected	1	Total Votes	41	UnderVoted Races:	0

# **Twp Frmngtn Trust**

LINDA BEARDEN (D)	14
RICHARD L. HITCHCOCK (D)	27
LARRY L. ULM (D)	30
KEVIN WYANT (D)	25
ROBERT A. DELOST (R)	40

#### **Race Statistics**

Registered Voters:	200	Ballots Cast:	55	Blank Race:	3
Race Turnout Percentage:	27.50%	Possible Votes	220	OverVoted Races:	0
Number Elected	4	Total Votes	52	UnderVoted Races:	72

### **Park Farmington**

NO CANDIDATE (NP)

#### **Race Statistics**

Registered Voters:		Ballots Cast:	Blank Race:
Race Turnout Percentage:	%	Possible Votes	OverVoted Races:
Number Elected		Total Votes	UnderVoted Races:

### **Lib Farmington**

KIM LUNA (NP)	18
MARETTE L. PLUMER (NP)	19
MYRNA C. KLATT (NP)	11
CANDY S. JOHNSON (NP)	19
CHERYL CLARDY (NP)	28

#### **Race Statistics**

Registered Voters:	200	Ballots Cast:	55	Blank Race:	12
Race Turnout Percentage:	27.50%	Possible Votes	165	OverVoted Races:	0
Number Elected	3	Total Votes	43	UnderVoted Races:	34

### **SD 66 Canton Union**

LEONARD BARNARD (NP)	23
PETER FRANCISKOVICH (NP)	17

#### **Race Statistics**

Registered Voters:	103	Ballots Cast:	28	Blank Race:	3
Race Turnout Percentage:	27.18%	Possible Votes	56	OverVoted Races:	0
Number Elected	2	Total Votes	25	UnderVoted Races:	10



# **FARMINGTON 3**

B.J. OLDFIELD (NP)	14
CHAD JOHNSON (NP)	11
WENDY CLARK (NP)	9
JOHN MARTIN (NP)	13
DEBRA ISBELL (NP)	8

#### **Race Statistics**

Registered Voters:	97	Ballots Cast:	27	Blank Race:	6
Race Turnout Percentage:	27.84%	Possible Votes	81	OverVoted Races:	0
Number Elected	3	Total Votes	21	UnderVoted Races:	8

### CC534 Spoon Rvr 6yr

JOHN LOEBACH (NP)	13
KENT SCHLEICH (NP)	28
JERRY CREMER (NP)	17
GAYLE BLODGETT (NP)	17

#### **Race Statistics**

Registered Voters:	200	Ballots Cast:	55	Blank Race:	14
Race Turnout Percentage:	27.50%	Possible Votes	110	OverVoted Races:	0
Number Elected	2	Total Votes	41	UnderVoted Races:	7

### CC534 Spoon Rvr 2yr

BETTY TAYLOR (NP) 40

#### **Race Statistics**

Registered Voters:	200	Ballots Cast:	55	Blank Race:	15
Race Turnout Percentage:	27.50%	Possible Votes	55	OverVoted Races:	0
Number Elected	1	Total Votes	40	UnderVoted Races:	0

# **ESR 6yr Peoria**

Write-in (NP)

### **Race Statistics**

Registered Voters:	97	Ballots Cast:	27	Blank Race:	26
Race Turnout Percentage:	27.84%	Possible Votes	54	OverVoted Races:	0
Number Elected	2	Total Votes	1	UnderVoted Races:	1

# **ESR 4yr Peoria**

MARK KEMPER (NP)	13
Write-in (NP)	0

### Race Statistics

Registered Voters:	97	Ballots Cast:	27	Blank Race:	14
Race Turnout Percentage:	27.84%	Possible Votes	54	OverVoted Races:	0
Number Elected	2	Total Votes	13	UnderVoted Races:	13

# **Cnty School Tax**

YES (NP)	16
NO (NP)	37

### **Race Statistics**

Registered Voters:	200	Ballots Cast:	55	Blank Race:	2
Race Turnout Percentage:	27.50%	Possible Votes	55	OverVoted Races:	0
Number Elected	1	Total Votes	53	UnderVoted Races:	0



### **FARMINGTON 4**

### **Twp Frmngtn Super**

DEBRA S. NEAL (D) 16 NO CANDIDATE (NP)

#### **Race Statistics**

Registered Voters:	164	Ballots Cast:	21	Blank Race:	5
Race Turnout Percentage:	12.80%	Possible Votes	21	OverVoted Races:	0
Number Elected	1	Total Votes	16	UnderVoted Races:	0

### **Twp Frmngtn Clerk**

SANDRA K. HORN (D) 17
NO CANDIDATE (NP)

#### **Race Statistics**

Registered Voters:	164	Ballots Cast:	21	Blank Race:	4
Race Turnout Percentage:	12.80%	Possible Votes	21	OverVoted Races:	0
Number Elected	1	Total Votes	17	UnderVoted Races:	0

### **Twp Frmngtn Assess**

JOAN HOLMES (D) 17 NO CANDIDATE (NP)

#### **Race Statistics**

Registered Voters:	164	Ballots Cast:	21	Blank Race:	4
Race Turnout Percentage:	12.80%	Possible Votes	21	OverVoted Races:	0
Number Elected	1	Total Votes	17	UnderVoted Races:	0

### **Twp Frmington Hwy**

PAUL BALAGNA (D) 18 NO CANDIDATE (NP)

### **Race Statistics**

Registered Voters:	164	Ballots Cast:	21	Blank Race:	3
Race Turnout Percentage:	12.80%	Possible Votes	21	OverVoted Races:	0
Number Elected	1	Total Votes	18	UnderVoted Races:	0

### **Twp Frmngtn Trust**

LINDA BEARDEN (D)	8
RICHARD L. HITCHCOCK (D)	13
LARRY L. ULM (D)	14
KEVIN WYANT (D)	14
ROBERT A. DELOST (R)	11

#### **Race Statistics**


Registered Voters:	164	Ballots Cast:	21	Blank Race:	1
Race Turnout Percentage:	12.80%	Possible Votes	84	OverVoted Races:	0
Number Elected	4	Total Votes	20	UnderVoted Races:	20

### **Park Farmington**

NO CANDIDATE (NP)

99

Registered Voters:		Ballots Cast:	Blank Race:
Race Turnout Percentage:	%	Possible Votes	OverVoted Races:
Number Elected		Total Votes	UnderVoted Races:



# **FARMINGTON 4**

	rmi	

KIM LUNA (NP)	4
MARETTE L. PLUMER (NP)	16
MYRNA C. KLATT (NP)	4
CANDY S. JOHNSON (NP)	11
CHERYL CLARDY (NP)	9

#### **Race Statistics**

Registered Voters:	164	Ballots Cast:	21	Blank Race:	2
Race Turnout Percentage:	12.80%	Possible Votes	63	OverVoted Races:	0
Number Elected	3	Total Votes	19	UnderVoted Races:	13

### **CUSD 265 Frmgtn Cen**

B.J. OLDFIELD (NP)	14
CHAD JOHNSON (NP)	7
WENDY CLARK (NP)	11
JOHN MARTIN (NP)	7
DEBRA ISBELL (NP)	10

#### **Race Statistics**

Registered Voters:	164	Ballots Cast:	21	Blank Race:	0
Race Turnout Percentage:	12.80%	Possible Votes	63	OverVoted Races:	0
Number Elected	3	Total Votes	21	UnderVoted Races:	14

# CC534 Spoon Rvr 6yr

JOHN LOEBACH (NP)	7
KENT SCHLEICH (NP)	11
JERRY CREMER (NP)	3
GAYLE BLODGETT (NP)	11

#### **Race Statistics**

Registered Voters:	164	Ballots Cast:	21	Blank Race:	2
Race Turnout Percentage:	12.80%	Possible Votes	42	OverVoted Races:	0
Number Elected	2	Total Votes	19	UnderVoted Races:	6

# CC534 Spoon Rvr 2yr

BETTY TAYLOR (NP) 17

#### **Race Statistics**

Registered Voters:	164	Ballots Cast:	21	Blank Race:	4
Race Turnout Percentage:	12.80%	Possible Votes	21	OverVoted Races:	0
Number Elected	1	Total Votes	17	UnderVoted Races:	0

# **ESR 6yr Peoria**

Write-in (NP)

Registered Voters:	164	Ballots Cast:	21	Blank Race:	20
Race Turnout Percentage:	12.80%	Possible Votes	42	OverVoted Races:	0
Number Elected	2	Total Votes	1	UnderVoted Races:	1





# **FARMINGTON 4**

# **ESR 4yr Peoria**

MARK KEMPER (NP)	14
Write-in (NP)	0

#### **Race Statistics**

Registered Voters:	164	Ballots Cast:	21	Blank Race:	7
Race Turnout Percentage:	12.80%	Possible Votes	42	OverVoted Races:	0
Number Elected	2	Total Votes	14	UnderVoted Races:	14

# **Cnty School Tax**

YES (NP)	8
NO (NP)	13

#### **Race Statistics**

Registered Voters:	164	Ballots Cast:	21	Blank Race:	0
Race Turnout Percentage:	12.80%	Possible Votes	21	OverVoted Races:	0
Number Elected	1	Total Votes	21	UnderVoted Races:	0



### **FARMINGTON 5**

C-Frmngtn May	or
---------------	----

KENN STUFFLEBEAM (IND) 119

**Race Statistics** 

Registered Voters:	554	Ballots Cast:	131	Blank Race:	12
Race Turnout Percentage:	23.65%	Possible Votes	131	OverVoted Races:	0
Number Elected	1	Total Votes	119	UnderVoted Races:	0

### **C-Farmington Clerk**

NANCY REED (IND) 80 LEIGH ANN STEPHENS (IND) 46

#### **Race Statistics**

Registered Voters:	554	Ballots Cast:	131	Blank Race:	5
Race Turnout Percentage:	23.65%	Possible Votes	131	OverVoted Races:	0
Number Elected	1	Total Votes	126	UnderVoted Races:	0

### **C-Farmington Wd 3**

KENT R. KOWAL (IND) 125

#### **Race Statistics**

Registered Voters:	554	Ballots Cast:	131	Blank Race:	6
Race Turnout Percentage:	23.65%	Possible Votes	131	OverVoted Races:	0
Number Elected	1	Total Votes	125	UnderVoted Races:	0

### **Twp Frmngtn Super**

DEBRA S. NEAL (D) 135 NO CANDIDATE (NP)

#### **Race Statistics**

Registered Voters:	634	Ballots Cast:	151	Blank Race:	16
Race Turnout Percentage:	23.82%	Possible Votes	151	OverVoted Races:	0
Number Elected	1	Total Votes	135	UnderVoted Races:	0

### **Twp Frmngtn Clerk**

SANDRA K. HORN (D) 132 NO CANDIDATE (NP)

### **Race Statistics**

Registered Voters:	634	Ballots Cast:	151	Blank Race:	19
Race Turnout Percentage:	23.82%	Possible Votes	151	OverVoted Races:	0
Number Elected	1	Total Votes	132	UnderVoted Races:	0

# **Twp Frmngtn Assess**

JOAN HOLMES (D) 122 NO CANDIDATE (NP)

Registered Voters:	634	Ballots Cast:	151	Blank Race:	29
Race Turnout Percentage:	23.82%	Possible Votes	151	OverVoted Races:	0
Number Elected	1	Total Votes	122	UnderVoted Races:	0





# **FARMINGTON 5**

### **Twp Frmington Hwy**

PAUL BALAGNA (D) 133 NO CANDIDATE (NP)

#### **Race Statistics**

Registered Voters:	634	Ballots Cast:	151	Blank Race:	18
Race Turnout Percentage:	23.82%	Possible Votes	151	OverVoted Races:	0
Number Elected	1	Total Votes	133	UnderVoted Races:	0

# **Twp Frmngtn Trust**

LINDA BEARDEN (D)	80
RICHARD L. HITCHCOCK (D)	91
LARRY L. ULM (D)	123
KEVIN WYANT (D)	94
ROBERT A. DELOST (R)	80

#### **Race Statistics**

Registered Voters:	634	Ballots Cast:	151	Blank Race:	3
Race Turnout Percentage:	23.82%	Possible Votes	604	OverVoted Races:	0
Number Elected	4	Total Votes	148	UnderVoted Races:	124

# **Park Farmington**

NO CANDIDATE (NP)

#### **Race Statistics**

Registered Voters:		Ballots Cast:	Blank Race:
Race Turnout Percentage:	%	Possible Votes	OverVoted Races:
Number Elected		Total Votes	UnderVoted Races:

### **Lib Farmington**

KIM LUNA (NP)	72
MARETTE L. PLUMER (NP)	83
MYRNA C. KLATT (NP)	41
CANDY S. JOHNSON (NP)	86
CHERYL CLARDY (NP)	75

#### **Race Statistics**

Registered Voters:	634	Ballots Cast:	151	Blank Race:	6
Race Turnout Percentage:	23.82%	Possible Votes	453	OverVoted Races:	0
Number Elected	3	Total Votes	145	UnderVoted Races:	78

### **CUSD 265 Frmgtn Cen**

B.J. OLDFIELD (NP)	70
CHAD JOHNSON (NP)	82
WENDY CLARK (NP)	103
JOHN MARTIN (NP)	65
DEBRA ISBELL (NP)	70

Registered Voters:	634	Ballots Cast:	151	Blank Race:	1
Race Turnout Percentage:	23.82%	Possible Votes	453	OverVoted Races:	0
Number Elected	3	Total Votes	150	UnderVoted Races:	60



# **FARMINGTON 5**

CC534 Spoon	Rvr	6yr
-------------	-----	-----

JOHN LOEBACH (NP)	23
KENT SCHLEICH (NP)	87
JERRY CREMER (NP)	33
GAYLE BLODGETT (NP)	70

#### **Race Statistics**

Registered Voters:	634	Ballots Cast:	151	Blank Race:	33
Race Turnout Percentage:	23.82%	Possible Votes	302	OverVoted Races:	0
Number Elected	2	Total Votes	118	UnderVoted Races:	23

### CC534 Spoon Rvr 2yr

BETTY TAYLOR (NP) 119

#### **Race Statistics**

Registered Voters:	634	Ballots Cast:	151	Blank Race:	32
Race Turnout Percentage:	23.82%	Possible Votes	151	OverVoted Races:	0
Number Elected	1	Total Votes	119	UnderVoted Races:	0

# **ESR 6yr Peoria**

Write-in (NP) 9

#### **Race Statistics**

Registered Voters:	634	Ballots Cast:	151	Blank Race:	142
Race Turnout Percentage:	23.82%	Possible Votes	302	OverVoted Races:	0
Number Elected	2	Total Votes	9	UnderVoted Races:	9

### **ESR 4yr Peoria**

MARK KEMPER (NP)	110
Write-in (NP)	0

### **Race Statistics**

Registered Voters:	634	Ballots Cast:	151	Blank Race:	41
Race Turnout Percentage:	23.82%	Possible Votes	302	OverVoted Races:	0
Number Elected	2	Total Votes	110	UnderVoted Races:	110

# **Cnty School Tax**

YES (NP)	52
NO (NP)	93

#### **Race Statistics**

Registered Voters:	634	Ballots Cast:	151	Blank Race:	6
Race Turnout Percentage:	23.82%	Possible Votes	151	OverVoted Races:	0
Number Elected	1	Total Votes	145	UnderVoted Races:	0



### **FARMINGTON 6**

### **C-Frmngtn Mayor**

KENN STUFFLEBEAM (IND) 49

#### **Race Statistics**

Registered Voters:	397	Ballots Cast:	56	Blank Race:	7
Race Turnout Percentage:	14.11%	Possible Votes	56	OverVoted Races:	0
Number Elected	1	Total Votes	49	UnderVoted Races:	0

# **C-Farmington Clerk**

NANCY REED (IND)	36
LEIGH ANN STEPHENS (IND)	19

#### **Race Statistics**

Registered Voters:	397	Ballots Cast:	56	Blank Race:	1
Race Turnout Percentage:	14.11%	Possible Votes	56	OverVoted Races:	0
Number Elected	1	Total Votes	55	UnderVoted Races:	0

### **C-Farmington Wd 1**

MATTHEW ULM (IND) 45

#### **Race Statistics**

Registered Voters:	397	Ballots Cast:	56	Blank Race:	11
Race Turnout Percentage:	14.11%	Possible Votes	56	OverVoted Races:	0
Number Elected	1	Total Votes	45	UnderVoted Races:	0

# **Twp Frmngtn Super**

DEBRA S. NEAL (D)	75
NO CANDIDATE (NP)	

#### **Race Statistics**

Registered Voters:	485	Ballots Cast:	82	Blank Race:	7
Race Turnout Percentage:	16.91%	Possible Votes	82	OverVoted Races:	0
Number Elected	1	Total Votes	75	UnderVoted Races:	0

# **Twp Frmngtn Clerk**

SANDRA K. HORN (D)	67
NO CANDIDATE (NP)	

### **Race Statistics**

Registered Voters:	485	Ballots Cast:	82	Blank Race:	15
Race Turnout Percentage:	16.91%	Possible Votes	82	OverVoted Races:	0
Number Elected	1	Total Votes	67	UnderVoted Races:	0

### **Twp Frmngtn Assess**

JOAN HOLMES (D)	64
NO CANDIDATE (NP)	

Registered Voters:	485	Ballots Cast:	82	Blank Race:	18
Race Turnout Percentage:	16.91%	Possible Votes	82	OverVoted Races:	0
Number Elected	1	Total Votes	64	UnderVoted Races:	0





# **FARMINGTON 6**

### **Twp Frmington Hwy**

PAUL BALAGNA (D) 68 NO CANDIDATE (NP)

#### **Race Statistics**

Registered Voters:	485	Ballots Cast:	82	Blank Race:	14
Race Turnout Percentage:	16.91%	Possible Votes	82	OverVoted Races:	0
Number Elected	1	Total Votes	68	UnderVoted Races:	0

# **Twp Frmngtn Trust**

LINDA BEARDEN (D)	31
RICHARD L. HITCHCOCK (D)	51
LARRY L. ULM (D)	61
KEVIN WYANT (D)	56
ROBERT A. DELOST (R)	41

#### **Race Statistics**

Registered Voters:	485	Ballots Cast:	82	Blank Race:	3
Race Turnout Percentage:	16.91%	Possible Votes	328	OverVoted Races:	0
Number Elected	4	Total Votes	79	UnderVoted Races:	76

# **Park Farmington**

NO CANDIDATE (NP)

#### **Race Statistics**

Registered Voters:		Ballots Cast:	Blank Race:
Race Turnout Percentage:	%	Possible Votes	OverVoted Races:
Number Elected		Total Votes	UnderVoted Races:

### **Lib Farmington**

KIM LUNA (NP)	24
MARETTE L. PLUMER	(NP) 39
MYRNA C. KLATT (NP)	15
CANDY S. JOHNSON (	NP) 53
CHERYL CLARDY (NP)	46

#### **Race Statistics**

Registered Voters:	485	Ballots Cast:	82	Blank Race:	4
Race Turnout Percentage:	16.91%	Possible Votes	246	OverVoted Races:	0
Number Elected	3	Total Votes	78	UnderVoted Races:	57

# **CUSD 265 Frmgtn Cen**

B.J. OLDFIELD (NP)	38
CHAD JOHNSON (NP)	49
WENDY CLARK (NP)	54
JOHN MARTIN (NP)	37
DEBRA ISBELL (NP)	34

Registered Voters:	485	Ballots Cast:	82	Blank Race:	1
Race Turnout Percentage:	16.91%	Possible Votes	246	OverVoted Races:	0
Number Elected	3	Total Votes	81	UnderVoted Races:	31



# **FARMINGTON 6**

CC534 Spoo	n Rvr 6yr
------------	-----------

JOHN LOEBACH (NP)	12
KENT SCHLEICH (NP)	42
JERRY CREMER (NP)	14
GAYLE BLODGETT (NP)	41

#### **Race Statistics**

Registered Voters:	485	Ballots Cast:	82	Blank Race:	19
Race Turnout Percentage:	16.91%	Possible Votes	164	OverVoted Races:	0
Number Elected	2	Total Votes	63	UnderVoted Races:	17

### CC534 Spoon Rvr 2yr

BETTY TAYLOR (NP)

#### **Race Statistics**

Registered Voters:	485	Ballots Cast:	82	Blank Race:	23
Race Turnout Percentage:	16.91%	Possible Votes	82	OverVoted Races:	0
Number Elected	1	Total Votes	59	UnderVoted Races:	0

# **ESR 6yr Peoria**

Write-in (NP)

#### **Race Statistics**

Registered Voters:	485	Ballots Cast:	82	Blank Race:	81
Race Turnout Percentage:	16.91%	Possible Votes	164	OverVoted Races:	0
Number Elected	2	Total Votes	1	UnderVoted Races:	1

### **ESR 4yr Peoria**

MARK KEMPER (NP)	58
Write-in (NP)	0

### **Race Statistics**

Registered Voters:	485	Ballots Cast:	82	Blank Race:	24
Race Turnout Percentage:	16.91%	Possible Votes	164	OverVoted Races:	0
Number Elected	2	Total Votes	58	UnderVoted Races:	58

# **Cnty School Tax**

YES (NP)	33
NO (NP)	49

#### **Race Statistics**

Registered Voters:	485	Ballots Cast:	82	Blank Race:	0
Race Turnout Percentage:	16.91%	Possible Votes	82	OverVoted Races:	0
Number Elected	1	Total Votes	82	UnderVoted Races:	0



# **HARRIS**

١	,	N	1_	ri a	440	D	res
١	/ =	IV	ıa	rie	enta!	Р	res

Write-in (NP) 21

**Race Statistics** 

Registered Voters:	84	Ballots Cast:	26	Blank Race:	5
Race Turnout Percentage:	30.95%	Possible Votes	26	OverVoted Races:	0
Number Elected	1	Total Votes	21	UnderVoted Races:	0

### V-Marietta Clerk

Write-in (NP) 9

**Race Statistics** 

Registered Voters:	84	Ballots Cast:	26	Blank Race:	17
Race Turnout Percentage:	30.95%	Possible Votes	26	OverVoted Races:	0
Number Elected	1	Total Votes	9	UnderVoted Races:	0

### **V-Marietta Trust**

HERB DILTS (IND)	20
JANET ENGLISH (IND)	23
DAVID FENNER (IND)	18

#### **Race Statistics**

Registered Voters:	84	Ballots Cast:	26	Blank Race:	1
Race Turnout Percentage:	30.95%	Possible Votes	78	OverVoted Races:	0
Number Elected	3	Total Votes	25	UnderVoted Races:	14

### **Twp Harris Super**

JERRY WALKER (IND) 96

#### **Race Statistics**

Registered Voters:	283	Ballots Cast:	118	Blank Race:	22
Race Turnout Percentage:	41.70%	Possible Votes	118	OverVoted Races:	0
Number Elected	1	Total Votes	96	UnderVoted Races:	0

# **Twp Harris Clerk**

MELISSA BOWMAN (IND) 89


**Race Statistics** 

Registered Voters:	283	Ballots Cast:	118	Blank Race:	29
Race Turnout Percentage:	41.70%	Possible Votes	118	OverVoted Races:	0
Number Elected	1	Total Votes	89	UnderVoted Races:	0

### **Twp Harris Hwy**

JOE HAVENS (IND)	85
CHRIS WALKER (IND)	31

Registered Voters:	283	Ballots Cast:	118	Blank Race:	2
Race Turnout Percentage:	41.70%	Possible Votes	118	OverVoted Races:	0
Number Elected	1	Total Votes	116	UnderVoted Races:	0





# **HARRIS**

### **Twp Harris Trust**

BRUCE SPANGLER (IND) 76 STEVE HART (IND) 77

#### **Race Statistics**

Registered Voters:	283	Ballots Cast:	118	Blank Race:	8
Race Turnout Percentage:	41.70%	Possible Votes	472	OverVoted Races:	0
Number Elected	4	Total Votes	110	UnderVoted Races:	287

### MTA Dist 3

NANCY J. RODDIS (D) 94

#### **Race Statistics**

Registered Voters:	283	Ballots Cast:	118	Blank Race:	24
Race Turnout Percentage:	41.70%	Possible Votes	118	OverVoted Races:	0
Number Elected	1	Total Votes	94	UnderVoted Races:	0

### Lib Spoon Rvr Full

E. BRUCE STARBUCK (NP) 67

#### **Race Statistics**

Registered Voters:	196	Ballots Cast:	84	Blank Race:	17
Race Turnout Percentage:	42.86%	Possible Votes	168	OverVoted Races:	0
Number Elected	2	Total Votes	67	UnderVoted Races:	67

# Lib Spoon Rvr 2yr

ALICE KUZNIAR (NP) 66

#### **Race Statistics**

Registered Voters:	196	Ballots Cast:	84	Blank Race:	18
Race Turnout Percentage:	42.86%	Possible Votes	168	OverVoted Races:	0
Number Elected	2	Total Votes	66	UnderVoted Races:	66

### CUSD 2 VIT

Vermont Township 4N (NP)

BOB COULTER (NP)	2
Farmers Township 5N (NP)	
LARRY E. PAYNE (NP)	2
Pleasant Township 4N (NP)	
ROBERT LASCELLES (NP)	2

Registered Voters:	12	Ballots Cast:	3	Blank Race:	1
Race Turnout Percentage:	25.00%	Possible Votes	9	OverVoted Races:	0
Number Elected	3	Total Votes	2	UnderVoted Races:	0



# **HARRIS**

### **CUSD 3 Fulton**

Cass Township 6N Ran (NP	Cass	Township	6NR	Ran (NP	)
--------------------------	------	----------	-----	---------	---

DEBORA DEAKIN (NP)	59
Bernadotte Township (NP)	
DAWN STAMBAUGH (NP)	57
Putman Township 6N R (NP)	
CONNIE DAVIS (NP)	50
Joshua Township 7N R (NP)	
SUE MCCANCE (NP)	63

#### **Race Statistics**

Registered Voters:	196	Ballots Cast:	84	Blank Race:	12
Race Turnout Percentage:	42.86%	Possible Votes	336	OverVoted Races:	0
Number Elected	4	Total Votes	72	UnderVoted Races:	59

### **CUSD 170 Bushnell**

Bushnell-Prairie Cit (NP)

CRAIG F. PIERCE (NP)	14
JEFF PENDARVIS (NP)	7
DANIEL R. MAHR (NP)	9

#### **Race Statistics**

Registered Voters:	75	Ballots Cast:	31	Blank Race:	1
Race Turnout Percentage:	41.33%	Possible Votes	31	OverVoted Races:	0
Number Elected	1	Total Votes	30	UnderVoted Races:	0

### CUSD 170 Rem

The remaining Congre (NP)

JERRIE ANN WALTERS (NP)	22
STEVE HESS (NP)	11
JONATHAN MILLER (NP)	18

#### **Race Statistics**

Registered Voters:	75	Ballots Cast:	31	Blank Race:	0
Race Turnout Percentage:	41.33%	Possible Votes	62	OverVoted Races:	0
Number Elected	2	Total Votes	31	UnderVoted Races:	11

# CC534 Spoon Rvr 6yr

JOHN LOEBACH (NP)	34
KENT SCHLEICH (NP)	55
JERRY CREMER (NP)	40
GAYLE BLODGETT (NP)	59

### Race Statistics

Registered Voters:	283	Ballots Cast:	118	Blank Race:	15
Race Turnout Percentage:	41.70%	Possible Votes	236	OverVoted Races:	0
Number Elected	2	Total Votes	103	UnderVoted Races:	18

# CC534 Spoon Rvr 2yr

BETTY TAYLOR (NP) 94

#### **Race Statistics**

Registered Voters:	283	Ballots Cast:	118	Blank Race:	24
Race Turnout Percentage:	41.70%	Possible Votes	118	OverVoted Races:	0
Number Elected	1	Total Votes	94	UnderVoted Races:	0

110 HARRIS



# **HARRIS**

# **ESR Fulton Schuyler**

SALLY S. BAIR (NP)	52
DELORES POSTIN (NP)	64
FRANCIS WILSON (NP)	41

#### **Race Statistics**

Registered Voters:	208	Ballots Cast:	87	Blank Race:	15
Race Turnout Percentage:	41.83%	Possible Votes	261	OverVoted Races:	0
Number Elected	3	Total Votes	72	UnderVoted Races:	59

# ESR 6yr Han McDon

MERLIN REDENIUS (NP)	16
GERALD WHITE (NP)	19

#### **Race Statistics**

Registered Voters:	75	Ballots Cast:	31	Blank Race:	7
Race Turnout Percentage:	41.33%	Possible Votes	62	OverVoted Races:	0
Number Elected	2	Total Votes	24	UnderVoted Races:	13

# ESR 2yr Han McDon

NO CANDIDATE (NP)

#### **Race Statistics**

Registered Voters:		Ballots Cast:	Blank Race:
Race Turnout Percentage:	%	Possible Votes	OverVoted Races:
Number Elected		Total Votes	UnderVoted Races:

# **Cnty School Tax**

YES (NP)	29
NO (NP)	82

#### **Race Statistics**

Registered Voters:	283	Ballots Cast:	118	Blank Race:	7
Race Turnout Percentage:	41.70%	Possible Votes	118	OverVoted Races:	0
Number Elected	1	Total Votes	111	UnderVoted Races:	0

# Fire Smithfld Prop

YES (NP)	33
NO (NP)	52

Registered Voters:	225	Ballots Cast:	93	Blank Race:	8
Race Turnout Percentage:	41.33%	Possible Votes	93	OverVoted Races:	0
Number Elected	1	Total Votes	85	UnderVoted Races:	0



### **ISABEL**

### Twp Isabel Super

NO CANDIDATE (NP)

NO CANDIDATE (NP)
GREGORY S. JUERGENS (IND) 80

**Race Statistics** 

Registered Voters:	169	Ballots Cast:	108	Blank Race:	28
Race Turnout Percentage:	63.91%	Possible Votes	108	OverVoted Races:	0
Number Elected	1	Total Votes	80	UnderVoted Races:	0

### **Twp Isabel Clerk**

JANICE COLGLAZIER (D) 82 NO CANDIDATE (NP)

#### **Race Statistics**

Registered Voters:	169	Ballots Cast:	108	Blank Race:	26
Race Turnout Percentage:	63.91%	Possible Votes	108	OverVoted Races:	0
Number Elected	1	Total Votes	82	UnderVoted Races:	0

# Twp Isabel Hwy

NO CANDIDATE (NP)

NO CANDIDATE (NP)	
MATTHEW C. STEPHENS (IND)	40
DENNIS E. BARR (IND)	36
BOB KESSLER (IND)	32

#### **Race Statistics**

Registered Voters:	169	Ballots Cast:	108	Blank Race:	0
Race Turnout Percentage:	63.91%	Possible Votes	108	OverVoted Races:	0
Number Elected	1	Total Votes	108	UnderVoted Races:	0

# **Twp Isabel Trust**

CRAIG PORTER (D)	66
MONTE GRAHAM (D)	71
PATRICK COLGLAZIER (D)	60
NO CANDIDATE (NP)	
ROSE E. JUERGENS (IND)	55

#### **Race Statistics**

Registered Voters:	169	Ballots Cast:	108	Blank Race:	6
Race Turnout Percentage:	63.91%	Possible Votes	432	OverVoted Races:	0
Number Elected	4	Total Votes	102	UnderVoted Races:	156

### MTA Dist 5

SAM SWICKARD (D) 86

#### **Race Statistics**

Registered Voters:	169	Ballots Cast:	108	Blank Race:	22
Race Turnout Percentage:	63.91%	Possible Votes	108	OverVoted Races:	0
Number Elected	1	Total Votes	86	UnderVoted Races:	0

### **Lib Lewistown**

CHRIS HAGIE (NP) 79

#### **Race Statistics**

Registered Voters:	169	Ballots Cast:	108	Blank Race:	29
Race Turnout Percentage:	63.91%	Possible Votes	216	OverVoted Races:	0
Number Elected	2	Total Votes	79	UnderVoted Races:	79

112 ISABEL



# **ISABEL**

<b>A</b> II		^-	
	ISI)	<b>4</b> /	Lewistown

TED MYETICH (NP)	51
SCOTT E. CRIPE (NP)	57
STEVE JOHNSON (NP)	34
TOM SHAFER (NP)	55
DALE SHAEFFER (NP)	45
DIANA HUFF (NP)	65
DAVID LEGRANDE (NP)	29

#### **Race Statistics**

Registered Voters:	169	Ballots Cast:	108	Blank Race:	10
Race Turnout Percentage:	63.91%	Possible Votes	432	OverVoted Races:	0
Number Elected	4	Total Votes	98	UnderVoted Races:	56

# CC534 Spoon Rvr 6yr

JOHN LOEBACH (NP)	29
KENT SCHLEICH (NP)	40
JERRY CREMER (NP)	37
GAYLE BLODGETT (NP)	46

#### **Race Statistics**

Registered Voters:	169	Ballots Cast:	108	Blank Race:	27
Race Turnout Percentage:	63.91%	Possible Votes	216	OverVoted Races:	0
Number Elected	2	Total Votes	81	UnderVoted Races:	10

# CC534 Spoon Rvr 2yr

BETTY TAYLOR (NP) 76

#### **Race Statistics**

Registered Voters:	169	Ballots Cast:	108	Blank Race:	32
Race Turnout Percentage:	63.91%	Possible Votes	108	OverVoted Races:	0
Number Elected	1	Total Votes	76	UnderVoted Races:	0

# **ESR Fulton Schuyler**

SALLY S. BAIR (NP)	61
DELORES POSTIN (NP)	76
FRANCIS WILSON (NP)	47

#### **Race Statistics**

Registered Voters:	169	Ballots Cast:	108	Blank Race:	26
Race Turnout Percentage:	63.91%	Possible Votes	324	OverVoted Races:	0
Number Elected	3	Total Votes	82	UnderVoted Races:	62

# **Cnty School Tax**

YES (NP)	48
NO (NP)	50

Registered Voters:	169	Ballots Cast:	108	Blank Race:	10
Race Turnout Percentage:	63.91%	Possible Votes	108	OverVoted Races:	0
Number Elected	1	Total Votes	98	UnderVoted Races:	0





# **JOSHUA**

### **Twp Joshua Super**

GARY SHELBY (R) 112 NO CANDIDATE (NP)

#### **Race Statistics**

Registered Voters:	383	Ballots Cast:	128	Blank Race:	16
Race Turnout Percentage:	33.42%	Possible Votes	128	OverVoted Races:	0
Number Elected	1	Total Votes	112	UnderVoted Races:	0

# Twp Joshua Clerk

GARY JACOBUS (R) 100 NO CANDIDATE (NP)

#### **Race Statistics**

Registered Voters:	383	Ballots Cast:	128	Blank Race:	28
Race Turnout Percentage:	33.42%	Possible Votes	128	OverVoted Races:	0
Number Elected	1	Total Votes	100	UnderVoted Races:	0

# Twp Joshua Hwy

DANNY LOCK (R)	50
NO CANDIDATE (NP)	
Write-in (NP)	67

#### **Race Statistics**

Registered Voters:	383	Ballots Cast:	128	Blank Race:	11
Race Turnout Percentage:	33.42%	Possible Votes	128	OverVoted Races:	0
Number Elected	1	Total Votes	117	UnderVoted Races:	0

# **Twp Joshua Trust**

STEVE BEAIRD (R)	84
WILLIAM H. BEOLETTO (R)	89
TIM NEGLEY (D)	103
GEORGE TOMPKINS (D)	86

#### **Race Statistics**

Registered Voters:	383	Ballots Cast:	128	Blank Race:	5
Race Turnout Percentage:	33.42%	Possible Votes	512	OverVoted Races:	0
Number Elected	4	Total Votes	123	UnderVoted Races:	130

### **Park Valley**

JOHN OLSON (NP) 59

### **Race Statistics**

Registered Voters:	166	Ballots Cast:	77	Blank Race:	18
Race Turnout Percentage:	46.39%	Possible Votes	77	OverVoted Races:	0
Number Elected	1	Total Votes	59	UnderVoted Races:	0

# Lib Spoon Rvr Full

E. BRUCE STARBUCK (NP) 38

Registered Voters:	161	Ballots Cast:	49	Blank Race:	11
Race Turnout Percentage:	30.43%	Possible Votes	98	OverVoted Races:	0
Number Elected	2	Total Votes	38	UnderVoted Races:	38





# **JOSHUA**

### Lib Spoon Rvr 2yr

ALICE KUZNIAR (NP) 38

#### **Race Statistics**

Registered Voters:	161	Ballots Cast:	49	Blank Race:	11
Race Turnout Percentage:	30.43%	Possible Votes	98	OverVoted Races:	0
Number Elected	2	Total Votes	38	UnderVoted Races:	38

### **CUSD 3 Fulton**

Cass Township 6N Ran (NP)	
DEBORA DEAKIN (NP)	29
Bernadotte Township (NP)	
DAWN STAMBAUGH (NP)	33
Putman Township 6N R (NP)	
CONNIE DAVIS (NP)	36
Joshua Township 7N R (NP)	

#### **Race Statistics**

Registered Voters:	161	Ballots Cast:	49	Blank Race:	3
Race Turnout Percentage:	30.43%	Possible Votes	196	OverVoted Races:	0
Number Elected	4	Total Votes	46	UnderVoted Races:	49

37

### **CUSD 4 Spoon Rvr**

Fairview Township 8N (NP)

SUE MCCANCE (NP)

,	
SCOTT W. PERRILLES (NP)	39
GARY TOMPKINS (NP)	42
Young Hickory Townsh (NP)	
JOHN L. DAVIS III (NP)	25
LANCE TAROCHIONE (NP)	28

#### **Race Statistics**

Registered Voters:	128	Ballots Cast:	63	Blank Race:	7
Race Turnout Percentage:	49.22%	Possible Votes	189	OverVoted Races:	0
Number Elected	3	Total Votes	56	UnderVoted Races:	34

# **SD 66 Canton Union**

LEONARD BARNARD (NP)	12
PETER FRANCISKOVICH (NP)	11

#### **Race Statistics**

Registered Voters:	94	Ballots Cast:	16	Blank Race:	4
Race Turnout Percentage:	17.02%	Possible Votes	32	OverVoted Races:	0
Number Elected	2	Total Votes	12	UnderVoted Races:	1

# CC534 Spoon Rvr 6yr

JOHN LOEBACH (NP)	37
KENT SCHLEICH (NP)	88
JERRY CREMER (NP)	22
GAYLE BLODGETT (NP)	65

#### **Race Statistics**

Registered Voters:	383	Ballots Cast:	128	Blank Race:	15
Race Turnout Percentage:	33.42%	Possible Votes	256	OverVoted Races:	0
Number Elected	2	Total Votes	113	UnderVoted Races:	14

115 JOSHUA



# **JOSHUA**

# CC534 Spoon Rvr 2yr

BETTY TAYLOR (NP) 98

#### **Race Statistics**

Registered Voters:	383	Ballots Cast:	128	Blank Race:	30
Race Turnout Percentage:	33.42%	Possible Votes	128	OverVoted Races:	0
Number Elected	1	Total Votes	98	UnderVoted Races:	0

# **ESR Fulton Schuyler**

SALLY S. BAIR (NP)	66
DELORES POSTIN (NP)	79
FRANCIS WILSON (NP)	46

#### **Race Statistics**

Registered Voters:	289	Ballots Cast:	112	Blank Race:	25
Race Turnout Percentage:	38.75%	Possible Votes	336	OverVoted Races:	0
Number Elected	3	Total Votes	87	UnderVoted Races:	70

# **Cnty School Tax**

YES (NP)	39
NO (NP)	76

#### **Race Statistics**

Registered Voters:	383	Ballots Cast:	128	Blank Race:	13
Race Turnout Percentage:	33.42%	Possible Votes	128	OverVoted Races:	0
Number Elected	1	Total Votes	115	UnderVoted Races:	0



116 JOSHUA

# **KERTON**

### **Twp Kerton Super**

NO	CANDIDATE	(NP)
----	-----------	------

KAREN HOLMES (D) 18

#### **Race Statistics**

Registered Voters:	98	Ballots Cast:	22	Blank Race:	4
Race Turnout Percentage:	22.45%	Possible Votes	22	OverVoted Races:	0
Number Elected	1	Total Votes	18	UnderVoted Races:	0

# **Twp Kerton Clerk**

CHERI KOSTER (R) 19 NO CANDIDATE (NP)

#### **Race Statistics**

Registered Voters:	98	Ballots Cast:	22	Blank Race:	3
Race Turnout Percentage:	22.45%	Possible Votes	22	OverVoted Races:	0
Number Elected	1	Total Votes	19	UnderVoted Races:	0

# **Twp Kerton Hwy**

JOHN KOSTER (R) 20 NO CANDIDATE (NP)

#### **Race Statistics**

Registered Voters:	98	Ballots Cast:	22	Blank Race:	2
Race Turnout Percentage:	22.45%	Possible Votes	22	OverVoted Races:	0
Number Elected	1	Total Votes	20	UnderVoted Races:	0

# **Twp Kerton Trust**

DONNA K. SHIRLEY (R)	19
CAROLINE S. TARVIN (D)	17
KATHLEEN RAUEN (D)	16
MARTINA WESTLAKE (D)	18

#### **Race Statistics**

Registered Voters:	98	Ballots Cast:	22	Blank Race:	1
Race Turnout Percentage:	22.45%	Possible Votes	88	OverVoted Races:	0
Number Elected	4	Total Votes	21	UnderVoted Races:	14

### MTA Dist 5

SAM SWICKARD (D) 18

#### **Race Statistics**

Registered Voters:	98	Ballots Cast:	22	Blank Race:	4
Race Turnout Percentage:	22.45%	Possible Votes	22	OverVoted Races:	0
Number Elected	1	Total Votes	18	UnderVoted Races:	0

#### Lib Lewistown

CHRIS HAGIE (NP) 20

Registered Voters:	98	Ballots Cast:	22	Blank Race:	2
Race Turnout Percentage:	22.45%	Possible Votes	44	OverVoted Races:	0
Number Elected	2	Total Votes	20	UnderVoted Races:	20





# **KERTON**

### **CUSD 97 Lewistown**

TED MYETICH (NP)	12
SCOTT E. CRIPE (NP)	17
STEVE JOHNSON (NP)	8
TOM SHAFER (NP)	11
DALE SHAEFFER (NP)	10
DIANA HUFF (NP)	12
DAVID LEGRANDE (NP)	8

#### **Race Statistics**

Registered Voters:	98	Ballots Cast:	22	Blank Race:	0
Race Turnout Percentage:	22.45%	Possible Votes	88	OverVoted Races:	0
Number Elected	4	Total Votes	22	UnderVoted Races:	10

# CC534 Spoon Rvr 6yr

JOHN LOEBACH (NP)	6
KENT SCHLEICH (NP)	11
JERRY CREMER (NP)	8
GAYLE BLODGETT (NP)	11

#### **Race Statistics**

Registered Voters:	98	Ballots Cast:	22	Blank Race:	3
Race Turnout Percentage:	22.45%	Possible Votes	44	OverVoted Races:	0
Number Elected	2	Total Votes	19	UnderVoted Races:	2

# CC534 Spoon Rvr 2yr

BETTY TAYLOR (NP) 20

#### **Race Statistics**

Registered Voters:	98	Ballots Cast:	22	Blank Race:	2
Race Turnout Percentage:	22.45%	Possible Votes	22	OverVoted Races:	0
Number Elected	1	Total Votes	20	UnderVoted Races:	0

# **ESR Fulton Schuyler**

SALLY S. BAIR (NP)	17
DELORES POSTIN (NP)	19
FRANCIS WILSON (NP)	12

#### **Race Statistics**

Registered Voters:	98	Ballots Cast:	22	Blank Race:	2
Race Turnout Percentage:	22.45%	Possible Votes	66	OverVoted Races:	0
Number Elected	3	Total Votes	20	UnderVoted Races:	12

# **Cnty School Tax**

YES (NP)	8
NO (NP)	14

#### **Race Statistics**

Registered Voters:	98	Ballots Cast:	22	Blank Race:	0
Race Turnout Percentage:	22.45%	Possible Votes	22	OverVoted Races:	0
Number Elected	1	Total Votes	22	UnderVoted Races:	0

118 KERTON



# **LEE TWP**

### **Twp Lee Super**

NO CANDIDATE (NP)

GARY OSBORN (R) 67

#### **Race Statistics**

Registered Voters:	205	Ballots Cast:	71	Blank Race:	4
Race Turnout Percentage:	34.63%	Possible Votes	71	OverVoted Races:	0
Number Elected	1	Total Votes	67	UnderVoted Races:	0

# **Twp Lee Clerk**

NO CANDIDATE (NP)

LAURA EVERLY (R) 67

#### **Race Statistics**

Registered Voters:	205	Ballots Cast:	71	Blank Race:	4
Race Turnout Percentage:	34.63%	Possible Votes	71	OverVoted Races:	0
Number Elected	1	Total Votes	67	UnderVoted Races:	0

# Twp Lee Hwy

JACOB OSBORN (D)	20
RICHARD WILCOXEN (R)	50

#### **Race Statistics**

Registered Voters:	205	Ballots Cast:	71	Blank Race:	1
Race Turnout Percentage:	34.63%	Possible Votes	71	OverVoted Races:	0
Number Elected	1	Total Votes	70	UnderVoted Races:	0

# **Twp Lee Trust**

MARCENA KLINEDINST (D)	57
GARY WHITE (D)	48
WAYNE RIDLE (R)	61
CHRISTINE WILCOXEN (R)	57

#### **Race Statistics**

Registered Voters:	205	Ballots Cast:	71	Blank Race:	2
Race Turnout Percentage:	34.63%	Possible Votes	284	OverVoted Races:	0
Number Elected	4	Total Votes	69	UnderVoted Races:	53

### MTA Dist 1

No Candidate (NP)

#### **Race Statistics**

Registered Voters:		Ballots Cast:	Blank Race:
Race Turnout Percentage:	%	Possible Votes	OverVoted Races:
Number Elected		Total Votes	UnderVoted Races:

# **CUSD 4 Spoon Rvr**

Fairview Township 8N (NP)

SCOTT W. PERRILLES (NP)	0
GARY TOMPKINS (NP)	3
Young Hickory Townsh (NP)	
JOHN L. DAVIS III (NP)	3
LANCE TAROCHIONE (NP)	1

#### **Race Statistics**

Registered Voters:	18	Ballots Cast:	3	Blank Race:	0
Race Turnout Percentage:	16.67%	Possible Votes	9	OverVoted Races:	0
Number Elected	3	Total Votes	3	UnderVoted Races:	2

119 LEE TWP



# **LEE TWP**

### **CUSD 170 Bushnell**

Bushnell-Prairie	Cit	(NP)
------------------	-----	------

CRAIG F. PIERCE (NP)	21
JEFF PENDARVIS (NP)	15
DANIEL R. MAHR (NP)	23

#### **Race Statistics**

Registered Voters:	157	Ballots Cast:	64	Blank Race:	5
Race Turnout Percentage:	40.76%	Possible Votes	64	OverVoted Races:	0
Number Elected	1	Total Votes	59	UnderVoted Races:	0

### CUSD 170 Rem

The remaining Congre (NP)

JERRIE ANN WALTERS (NP)	49
STEVE HESS (NP)	29
JONATHAN MILLER (NP)	36

#### **Race Statistics**

Registered Voters:	157	Ballots Cast:	64	Blank Race:	3
Race Turnout Percentage:	40.76%	Possible Votes	128	OverVoted Races:	0
Number Elected	2	Total Votes	61	UnderVoted Races:	8

# CC518 Sandburg 6yr

JON A. SIBLEY, SR. (NP)	1
LEE E. JOHNSON (NP)	2
MICHAEL T BAVERY (NP)	3

#### **Race Statistics**

Registered Voters:	38	Ballots Cast:	5	Blank Race:	2
Race Turnout Percentage:	13.16%	Possible Votes	10	OverVoted Races:	0
Number Elected	2	Total Votes	3	UnderVoted Races:	0

# CC518 Sandburg 4yr

SANDRA L. WOOD (NP) 4

#### **Race Statistics**

Registered Voters:	38	Ballots Cast:	5	Blank Race:	1
Race Turnout Percentage:	13.16%	Possible Votes	5	OverVoted Races:	0
Number Elected	1	Total Votes	4	UnderVoted Races:	0

# CC534 Spoon Rvr 6yr

JOHN LOEBACH (NP)	11
KENT SCHLEICH (NP)	37
JERRY CREMER (NP)	29
GAYLE BLODGETT (NP)	26

#### **Race Statistics**

Registered Voters:	167	Ballots Cast:	66	Blank Race:	8
Race Turnout Percentage:	39.52%	Possible Votes	132	OverVoted Races:	0
Number Elected	2	Total Votes	58	UnderVoted Races:	13

# CC534 Spoon Rvr 2yr

BETTY TAYLOR (NP) 55

#### **Race Statistics**

Registered Voters:	167	Ballots Cast:	66	Blank Race:	11
Race Turnout Percentage:	39.52%	Possible Votes	66	OverVoted Races:	0
Number Elected	1	Total Votes	55	UnderVoted Races:	0

120 LEE TWP



# LEE TWP

# **ESR Fulton Schuyler**

SALLY S. BAIR (NP)	4
DELORES POSTIN (NP)	7
FRANCIS WILSON (NP)	4

#### **Race Statistics**

Registered Voters:	48	Ballots Cast:	7	Blank Race:	0
Race Turnout Percentage:	14.58%	Possible Votes	21	OverVoted Races:	0
Number Elected	3	Total Votes	7	UnderVoted Races:	6

# ESR 6yr Han McDon

MERLIN REDENIUS (NP)	28
GERALD WHITE (NP)	53

#### **Race Statistics**

Registered Voters:	157	Ballots Cast:	64	Blank Race:	11
Race Turnout Percentage:	40.76%	Possible Votes	128	OverVoted Races:	0
Number Elected	2	Total Votes	53	UnderVoted Races:	25

# ESR 2yr Han McDon

NO CANDIDATE (NP)

#### **Race Statistics**

Registered Voters:		Ballots Cast:	Blank Race:
Race Turnout Percentage:	%	Possible Votes	OverVoted Races:
Number Elected		Total Votes	UnderVoted Races:

# **Cnty School Tax**

YES (NP)	32	2
NO (NP)	36	ŝ

#### **Race Statistics**

Registered Voters:	205	Ballots Cast:	71	Blank Race:	3
Race Turnout Percentage:	34.63%	Possible Votes	71	OverVoted Races:	0
Number Elected	1	Total Votes	68	UnderVoted Races:	0



121 LEE TWP

# **LEWISTOWN 1**

C-Lewistown May	or/
-----------------	-----

RALPH STOCKHAM (IND) 15 R. JOHN KING (IND) 52

#### **Race Statistics**

Registered Voters:	169	Ballots Cast:	71	Blank Race:	4
Race Turnout Percentage:	42.01%	Possible Votes	71	OverVoted Races:	0
Number Elected	1	Total Votes	67	UnderVoted Races:	0

### **C-Lewistown Clerk**

MELODEE RUDOLPH (IND) 60

#### **Race Statistics**

Registered Voters:	169	Ballots Cast:	71	Blank Race:	11
Race Turnout Percentage:	42.01%	Possible Votes	71	OverVoted Races:	0
Number Elected	1	Total Votes	60	UnderVoted Races:	0

### **C-Lewistown Treas**

DEBBIE BROWN (IND) 55

#### **Race Statistics**

Registered Voters:	169	Ballots Cast:	71	Blank Race:	16
Race Turnout Percentage:	42.01%	Possible Votes	71	OverVoted Races:	0
Number Elected	1	Total Votes	55	UnderVoted Races:	0

# C-Lewistown Wd 2

JOHN MCKENZIE (IND)	41
JOHN C. BARCLAY, JR. (IND)	25

#### **Race Statistics**

Registered Voters:	169	Ballots Cast:	71	Blank Race:	5
Race Turnout Percentage:	42.01%	Possible Votes	71	OverVoted Races:	0
Number Elected	1	Total Votes	66	UnderVoted Races:	0

# **Twp Lwstwn Super**

BILLIE K. SIMMONS (D)	83
NO CANDIDATE (NP)	

### **Race Statistics**

Registered Voters:	300	Ballots Cast:	108	Blank Race:	25
Race Turnout Percentage:	36.00%	Possible Votes	108	OverVoted Races:	0
Number Elected	1	Total Votes	83	UnderVoted Races:	0

# **Twp Lwstwn Clerk**

ELIZABETH TIMMONS (D)	79
NO CANDIDATE (NP)	

Registered Voters:	300	Ballots Cast:	108	Blank Race:	29
Race Turnout Percentage:	36.00%	Possible Votes	108	OverVoted Races:	0
Number Elected	1	Total Votes	79	UnderVoted Races:	0





### **LEWISTOWN 1**

### Twp Lwstwn Assess

NO CANDIDATE (NP)

NO CANDIDATE (NP)

#### **Race Statistics**

Registered Voters: Ballots Cast: Blank Race:
Race Turnout Percentage: % Possible Votes OverVoted Races:
Number Elected Total Votes UnderVoted Races:

### Twp Lwstwn Hwy

EDWARD E. HELLE (D) 85
NO CANDIDATE (NP)

#### **Race Statistics**

300 Ballots Cast: 108 Registered Voters: Blank Race: 23 Race Turnout Percentage: 36.00% Possible Votes 108 OverVoted Races: 0 **Total Votes** UnderVoted Races: Number Elected 85 0

### **Twp Lwstwn Trust**

SCOTT TIPPEY (D)	64
RON PHILLIPS (D)	69
STEPHEN WICKERT (D)	64
DENNIS TURNER (D)	48
NO CANDIDATE (NP)	
DEREK JACOBUS (IND)	45

#### **Race Statistics**

Registered Voters:	300	Ballots Cast:	108	Blank Race:	10
Race Turnout Percentage:	36.00%	Possible Votes	432	OverVoted Races:	0
Number Elected	4	Total Votes	98	UnderVoted Races:	102

### Park Lewistown Full

DAVID STELL (NP) 72

#### **Race Statistics**

Registered Voters:	300	Ballots Cast:	108	Blank Race:	36
Race Turnout Percentage:	36.00%	Possible Votes	108	OverVoted Races:	0
Number Elected	1	Total Votes	72	UnderVoted Races:	0

### Park Lewistown 4yr

No Candidate (NP)

#### **Race Statistics**

Registered Voters: Ballots Cast: Blank Race:
Race Turnout Percentage: % Possible Votes OverVoted Races:
Number Elected Total Votes UnderVoted Races:

#### Lib Lewistown

CHRIS HAGIE (NP) 72

Registered Voters:	300	Ballots Cast:	108	Blank Race:	36
Race Turnout Percentage:	36.00%	Possible Votes	216	OverVoted Races:	0
Number Elected	2	Total Votes	72	UnderVoted Races:	72





# **LEWISTOWN 1**

### **CUSD 97 Lewistown**

TED MYETICH (NP)	44
SCOTT E. CRIPE (NP)	53
STEVE JOHNSON (NP)	56
TOM SHAFER (NP)	62
DALE SHAEFFER (NP)	54
DIANA HUFF (NP)	62
DAVID LEGRANDE (NP)	26

#### **Race Statistics**

Registered Voters:	300	Ballots Cast:	108	Blank Race:	4
Race Turnout Percentage:	36.00%	Possible Votes	432	OverVoted Races:	0
Number Elected	4	Total Votes	104	UnderVoted Races:	59

# CC534 Spoon Rvr 6yr

JOHN LOEBACH (NP)	16
KENT SCHLEICH (NP)	42
JERRY CREMER (NP)	27
GAYLE BLODGETT (NP)	46

#### **Race Statistics**

Registered Voters:	300	Ballots Cast:	108	Blank Race:	35
Race Turnout Percentage:	36.00%	Possible Votes	216	OverVoted Races:	0
Number Elected	2	Total Votes	73	UnderVoted Races:	15

# CC534 Spoon Rvr 2yr

BETTY TAYLOR (NP) 66

#### **Race Statistics**

Registered Voters:	300	Ballots Cast:	108	Blank Race:	42
Race Turnout Percentage:	36.00%	Possible Votes	108	OverVoted Races:	0
Number Elected	1	Total Votes	66	UnderVoted Races:	0

# **ESR Fulton Schuyler**

SALLY S. BAIR (NP)	53
DELORES POSTIN (NP)	65
FRANCIS WILSON (NP)	39

#### **Race Statistics**

Registered Voters:	300	Ballots Cast:	108	Blank Race:	32
Race Turnout Percentage:	36.00%	Possible Votes	324	OverVoted Races:	0
Number Elected	3	Total Votes	76	UnderVoted Races:	71

# **Cnty School Tax**

YES (NP)	65
NO (NP)	39

Registered Voters:	300	Ballots Cast:	108	Blank Race:	4
Race Turnout Percentage:	36.00%	Possible Votes	108	OverVoted Races:	0
Number Elected	1	Total Votes	104	UnderVoted Races:	0





# **LEWISTOWN 1**

### **C-Lewistwn Electric**

YES (NP) 37 NO (NP) 27

#### **Race Statistics**

Registered Voters:	169	Ballots Cast:	71	Blank Race:	7
Race Turnout Percentage:	42.01%	Possible Votes	71	OverVoted Races:	0
Number Elected	1	Total Votes	64	UnderVoted Races:	0



125 LEWISTOWN 1

# **LEWISTOWN 2**

C-Lewistown Mayor	C-I	Lewi	stow	n M	avor
-------------------	-----	------	------	-----	------

RALPH STOCKHAM (IND) 27 R. JOHN KING (IND) 79

#### **Race Statistics**

Registered Voters:	282	Ballots Cast:	108	Blank Race:	2
Race Turnout Percentage:	38.30%	Possible Votes	108	OverVoted Races:	0
Number Elected	1	Total Votes	106	UnderVoted Races:	0

#### **C-Lewistown Clerk**

MELODEE RUDOLPH (IND) 103

#### **Race Statistics**

Registered Voters:	282	Ballots Cast:	108	Blank Race:	5
Race Turnout Percentage:	38.30%	Possible Votes	108	OverVoted Races:	0
Number Elected	1	Total Votes	103	UnderVoted Races:	0

### **C-Lewistown Treas**

DEBBIE BROWN (IND) 89

#### **Race Statistics**

Registered Voters:	282	Ballots Cast:	108	Blank Race:	19
Race Turnout Percentage:	38.30%	Possible Votes	108	OverVoted Races:	0
Number Elected	1	Total Votes	89	UnderVoted Races:	0

# C-Lewistown Wd 1

REBA S. FORD (IND) 86

#### **Race Statistics**

Registered Voters:	282	Ballots Cast:	108	Blank Race:	22
Race Turnout Percentage:	38.30%	Possible Votes	108	OverVoted Races:	0
Number Elected	1	Total Votes	86	UnderVoted Races:	0

### **Twp Lwstwn Super**

BILLIE K. SIMMONS (D) 96 NO CANDIDATE (NP)

#### **Race Statistics**

Registered Voters:	324	Ballots Cast:	118	Blank Race:	22
Race Turnout Percentage:	36.42%	Possible Votes	118	OverVoted Races:	0
Number Elected	1	Total Votes	96	UnderVoted Races:	0

### **Twp Lwstwn Clerk**

ELIZABETH TIMMONS (D) 94 NO CANDIDATE (NP)

Registered Voters:	324	Ballots Cast:	118	Blank Race:	24
Race Turnout Percentage:	36.42%	Possible Votes	118	OverVoted Races:	0
Number Elected	1	Total Votes	94	UnderVoted Races:	0



# **LEWISTOWN 2**

### **Twp Lwstwn Assess**

NO CANDIDATE (NP)
NO CANDIDATE (NP)

#### **Race Statistics**

Registered Voters:		Ballots Cast:	Blank Race:
Race Turnout Percentage:	%	Possible Votes	OverVoted Races:
Number Elected		Total Votes	UnderVoted Races:

# **Twp Lwstwn Hwy**

EDWARD E. HELLE (D)	97
NO CANDIDATE (NP)	

#### **Race Statistics**

Registered Voters:	324	Ballots Cast:	118	Blank Race:	21
Race Turnout Percentage:	36.42%	Possible Votes	118	OverVoted Races:	0
Number Elected	1	Total Votes	97	UnderVoted Races:	0

# **Twp Lwstwn Trust**

SCOTT TIPPEY (D)	87
RON PHILLIPS (D)	79
STEPHEN WICKERT (D)	69
DENNIS TURNER (D)	62
NO CANDIDATE (NP)	
DEREK JACOBUS (IND)	51

#### **Race Statistics**

Registered Voters:	324	Ballots Cast:	118	Blank Race:	9
Race Turnout Percentage:	36.42%	Possible Votes	472	OverVoted Races:	0
Number Elected	4	Total Votes	109	UnderVoted Races:	88

### **Park Lewistown Full**

DAVID STELL (NP) 90

#### **Race Statistics**

Registered Voters:	324	Ballots Cast:	118	Blank Race:	28
Race Turnout Percentage:	36.42%	Possible Votes	118	OverVoted Races:	0
Number Elected	1	Total Votes	90	UnderVoted Races:	0

### Park Lewistown 4yr

No Candidate (NP)

### **Race Statistics**

Registered Voters:		Ballots Cast:	Blank Race:
Race Turnout Percentage:	%	Possible Votes	OverVoted Races:
Number Elected		Total Votes	UnderVoted Races:

### **Lib Lewistown**

CHRIS HAGIE (NP) 89

Registered Voters:	324	Ballots Cast:	118	Blank Race:	29
Race Turnout Percentage:	36.42%	Possible Votes	236	OverVoted Races:	0
Number Elected	2	Total Votes	89	UnderVoted Races:	89



# **LEWISTOWN 2**

### **CUSD 97 Lewistown**

TED MYETICH (NP)	47
SCOTT E. CRIPE (NP)	66
STEVE JOHNSON (NP)	56
TOM SHAFER (NP)	64
DALE SHAEFFER (NP)	75
DIANA HUFF (NP)	69
DAVID LEGRANDE (NP)	34

#### **Race Statistics**

Registered Voters:	324	Ballots Cast:	118	Blank Race:	1
Race Turnout Percentage:	36.42%	Possible Votes	472	OverVoted Races:	0
Number Elected	4	Total Votes	117	UnderVoted Races:	57

# CC534 Spoon Rvr 6yr

JOHN LOEBACH (NP)	30
KENT SCHLEICH (NP)	50
JERRY CREMER (NP)	40
GAYLE BLODGETT (NP)	50

#### **Race Statistics**

Registered Voters:	324	Ballots Cast:	118	Blank Race:	25
Race Turnout Percentage:	36.42%	Possible Votes	236	OverVoted Races:	0
Number Elected	2	Total Votes	93	UnderVoted Races:	16

# CC534 Spoon Rvr 2yr

BETTY TAYLOR (NP) 89

#### **Race Statistics**

Registered Voters:	324	Ballots Cast:	118	Blank Race:	29
Race Turnout Percentage:	36.42%	Possible Votes	118	OverVoted Races:	0
Number Elected	1	Total Votes	89	UnderVoted Races:	0

# **ESR Fulton Schuyler**

SALLY S. BAIR (NP)	69
DELORES POSTIN (NP)	82
FRANCIS WILSON (NP)	55

#### **Race Statistics**

Registered Voters:	324	Ballots Cast:	118	Blank Race:	28
Race Turnout Percentage:	36.42%	Possible Votes	354	OverVoted Races:	0
Number Elected	3	Total Votes	90	UnderVoted Races:	64

# **Cnty School Tax**

YES (NP)	63
NO (NP)	50

Registered Voters:	324	Ballots Cast:	118	Blank Race:	5
Race Turnout Percentage:	36.42%	Possible Votes	118	OverVoted Races:	0
Number Elected	1	Total Votes	113	UnderVoted Races:	0



# **LEWISTOWN 2**

### **C-Lewistwn Electric**

YES (NP) 55 NO (NP) 44

#### **Race Statistics**

Registered Voters:	282	Ballots Cast:	108	Blank Race:	9
Race Turnout Percentage:	38.30%	Possible Votes	108	OverVoted Races:	0
Number Elected	1	Total Votes	99	UnderVoted Races:	0



129 LEWISTOWN 2

# **LEWISTOWN 3**

C-Lewistown Mayor	C-I	Lewi	stow	n M	avor
-------------------	-----	------	------	-----	------

RALPH STOCKHAM (IND) 19 R. JOHN KING (IND) 52

#### **Race Statistics**

Registered Voters:	248	Ballots Cast:	75	Blank Race:	4
Race Turnout Percentage:	30.24%	Possible Votes	75	OverVoted Races:	0
Number Elected	1	Total Votes	71	UnderVoted Races:	0

#### **C-Lewistown Clerk**

MELODEE RUDOLPH (IND) 70

#### **Race Statistics**

Registered Voters:	248	Ballots Cast:	75	Blank Race:	5
Race Turnout Percentage:	30.24%	Possible Votes	75	OverVoted Races:	0
Number Elected	1	Total Votes	70	UnderVoted Races:	0

### **C-Lewistown Treas**

DEBBIE BROWN (IND) 65

#### **Race Statistics**

Registered Voters:	248	Ballots Cast:	75	Blank Race:	10
Race Turnout Percentage:	30.24%	Possible Votes	75	OverVoted Races:	0
Number Elected	1	Total Votes	65	UnderVoted Races:	0

# C-Lewistown Wd 1

REBA S. FORD (IND) 65

#### **Race Statistics**

Registered Voters:	248	Ballots Cast:	75	Blank Race:	10
Race Turnout Percentage:	30.24%	Possible Votes	75	OverVoted Races:	0
Number Elected	1	Total Votes	65	UnderVoted Races:	0

### **Twp Lwstwn Super**

BILLIE K. SIMMONS (D) 88
NO CANDIDATE (NP)

#### **Race Statistics**

Registered Voters:	323	Ballots Cast:	104	Blank Race:	16
Race Turnout Percentage:	32.20%	Possible Votes	104	OverVoted Races:	0
Number Elected	1	Total Votes	88	UnderVoted Races:	0

### **Twp Lwstwn Clerk**

ELIZABETH TIMMONS (D) 84 NO CANDIDATE (NP)

Registered Voters:	323	Ballots Cast:	104	Blank Race:	20
Race Turnout Percentage:	32.20%	Possible Votes	104	OverVoted Races:	0
Number Elected	1	Total Votes	84	UnderVoted Races:	0





### **LEWISTOWN 3**

### Twp Lwstwn Assess

NO CANDIDATE (NP)
NO CANDIDATE (NP)

#### **Race Statistics**

Registered Voters: Ballots Cast: Blank Race:
Race Turnout Percentage: % Possible Votes OverVoted Races:
Number Elected Total Votes UnderVoted Races:

### **Twp Lwstwn Hwy**

EDWARD E. HELLE (D) 88
NO CANDIDATE (NP)

#### **Race Statistics**

Ballots Cast: 104 Registered Voters: 323 Blank Race: 16 Race Turnout Percentage: 32.20% Possible Votes 104 OverVoted Races: 0 **Total Votes** 88 UnderVoted Races: Number Elected 0

### **Twp Lwstwn Trust**

SCOTT TIPPEY (D)	69
RON PHILLIPS (D)	73
STEPHEN WICKERT (D)	62
DENNIS TURNER (D)	57
NO CANDIDATE (NP)	
DEREK JACOBUS (IND)	49

#### **Race Statistics**

Registered Voters:	323	Ballots Cast:	104	Blank Race:	3
Race Turnout Percentage:	32.20%	Possible Votes	416	OverVoted Races:	0
Number Elected	4	Total Votes	101	UnderVoted Races:	94

### Park Lewistown Full

DAVID STELL (NP) 90

#### **Race Statistics**

Registered Voters:	323	Ballots Cast:	104	Blank Race:	14
Race Turnout Percentage:	32.20%	Possible Votes	104	OverVoted Races:	0
Number Elected	1	Total Votes	90	UnderVoted Races:	0

### Park Lewistown 4yr

No Candidate (NP)

#### **Race Statistics**

Registered Voters: Ballots Cast: Blank Race:
Race Turnout Percentage: % Possible Votes OverVoted Races:
Number Elected Total Votes UnderVoted Races:

#### Lib Lewistown

CHRIS HAGIE (NP) 85

Registered Voters:	323	Ballots Cast:	104	Blank Race:	19
Race Turnout Percentage:	32.20%	Possible Votes	208	OverVoted Races:	0
Number Elected	2	Total Votes	85	UnderVoted Races:	85





# **LEWISTOWN 3**

### **CUSD 97 Lewistown**

TED MYETICH (NP)	53
SCOTT E. CRIPE (NP)	46
STEVE JOHNSON (NP)	44
TOM SHAFER (NP)	65
DALE SHAEFFER (NP)	54
DIANA HUFF (NP)	68
DAVID LEGRANDE (NP)	32

#### **Race Statistics**

Registered Voters:	323	Ballots Cast:	104	Blank Race:	3
Race Turnout Percentage:	32.20%	Possible Votes	416	OverVoted Races:	0
Number Elected	4	Total Votes	101	UnderVoted Races:	42

### CC534 Spoon Rvr 6yr

JOHN LOEBACH (NP)	31
KENT SCHLEICH (NP)	48
JERRY CREMER (NP)	27
GAYLE BLODGETT (NP)	55

#### **Race Statistics**

Registered Voters:	323	Ballots Cast:	104	Blank Race:	18
Race Turnout Percentage:	32.20%	Possible Votes	208	OverVoted Races:	0
Number Elected	2	Total Votes	86	UnderVoted Races:	11

# CC534 Spoon Rvr 2yr

BETTY TAYLOR (NP) 82

#### **Race Statistics**

Registered Voters:	323	Ballots Cast:	104	Blank Race:	22
Race Turnout Percentage:	32.20%	Possible Votes	104	OverVoted Races:	0
Number Elected	1	Total Votes	82	UnderVoted Races:	0

# **ESR Fulton Schuyler**

SALLY S. BAIR (NP)	69
DELORES POSTIN (NP)	72
FRANCIS WILSON (NP)	49

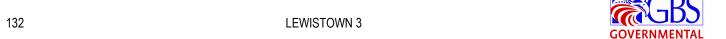
#### **Race Statistics**

Registered Voters:	323	Ballots Cast:	104	Blank Race:	24
Race Turnout Percentage:	32.20%	Possible Votes	312	OverVoted Races:	0
Number Elected	3	Total Votes	80	UnderVoted Races:	50

# **Cnty School Tax**

YES (NP)	55
NO (NP)	43

Registered Voters:	323	Ballots Cast:	104	Blank Race:	6
Race Turnout Percentage:	32.20%	Possible Votes	104	OverVoted Races:	0
Number Elected	1	Total Votes	98	UnderVoted Races:	0



# **LEWISTOWN 3**

### **C-Lewistwn Electric**

YES (NP) 37 NO (NP) 36

#### **Race Statistics**

Registered Voters:	248	Ballots Cast:	75	Blank Race:	2
Race Turnout Percentage:	30.24%	Possible Votes	75	OverVoted Races:	0
Number Elected	1	Total Votes	73	UnderVoted Races:	0



133 LEWISTOWN 3

# **LEWISTOWN 4**

C-Lewistown Mayor	C-I	Lewi	stow	n M	avor
-------------------	-----	------	------	-----	------

RALPH STOCKHAM (IND) 26 R. JOHN KING (IND) 48

#### **Race Statistics**

Registered Voters:	215	Ballots Cast:	75	Blank Race:	1
Race Turnout Percentage:	34.88%	Possible Votes	75	OverVoted Races:	0
Number Elected	1	Total Votes	74	UnderVoted Races:	0

### **C-Lewistown Clerk**

MELODEE RUDOLPH (IND) 67

#### **Race Statistics**

Registered Voters:	215	Ballots Cast:	75	Blank Race:	8
Race Turnout Percentage:	34.88%	Possible Votes	75	OverVoted Races:	0
Number Elected	1	Total Votes	67	UnderVoted Races:	0

### **C-Lewistown Treas**

DEBBIE BROWN (IND) 58

#### **Race Statistics**

Registered Voters:	215	Ballots Cast:	75	Blank Race:	17
Race Turnout Percentage:	34.88%	Possible Votes	75	OverVoted Races:	0
Number Elected	1	Total Votes	58	UnderVoted Races:	0

### C-Lewistown Wd 3

JOHN M. SPOTLOE (IND) 59

#### **Race Statistics**

Registered Voters:	215	Ballots Cast:	75	Blank Race:	16
Race Turnout Percentage:	34.88%	Possible Votes	75	OverVoted Races:	0
Number Elected	1	Total Votes	59	UnderVoted Races:	0

### **Twp Lwstwn Super**

BILLIE K. SIMMONS (D) 124 NO CANDIDATE (NP)

#### **Race Statistics**

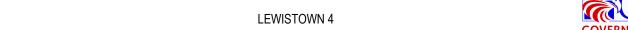
Registered Voters:	410	Ballots Cast:	155	Blank Race:	31
Race Turnout Percentage:	37.80%	Possible Votes	155	OverVoted Races:	0
Number Elected	1	Total Votes	124	UnderVoted Races:	0

### **Twp Lwstwn Clerk**

ELIZABETH TIMMONS (D) 120 NO CANDIDATE (NP)

#### **Race Statistics**

Registered Voters:	410	Ballots Cast:	155	Blank Race:	35
Race Turnout Percentage:	37.80%	Possible Votes	155	OverVoted Races:	0
Number Elected	1	Total Votes	120	UnderVoted Races:	0



134



### **LEWISTOWN 4**

### Twp Lwstwn Assess

NO CANDIDATE (NP)

NO CANDIDATE (NP)

#### **Race Statistics**

Registered Voters: Ballots Cast: Blank Race:
Race Turnout Percentage: % Possible Votes OverVoted Races:
Number Elected Total Votes UnderVoted Races:

### **Twp Lwstwn Hwy**

EDWARD E. HELLE (D) 126 NO CANDIDATE (NP)

#### **Race Statistics**

410 Ballots Cast: Registered Voters: 155 Blank Race: 29 Race Turnout Percentage: 37.80% Possible Votes 155 OverVoted Races: 0 **Total Votes** 126 UnderVoted Races: Number Elected 0

### **Twp Lwstwn Trust**

SCOTT TIPPEY (D)	95
RON PHILLIPS (D)	100
STEPHEN WICKERT (D)	97
DENNIS TURNER (D)	81
NO CANDIDATE (NP)	
DEREK JACOBUS (IND)	76

#### **Race Statistics**

Registered Voters:	410	Ballots Cast:	155	Blank Race:	12
Race Turnout Percentage:	37.80%	Possible Votes	620	OverVoted Races:	0
Number Elected	4	Total Votes	143	UnderVoted Races:	123

### Park Lewistown Full

DAVID STELL (NP) 115

#### **Race Statistics**

Registered Voters:	410	Ballots Cast:	155	Blank Race:	40
Race Turnout Percentage:	37.80%	Possible Votes	155	OverVoted Races:	0
Number Elected	1	Total Votes	115	UnderVoted Races:	0

### Park Lewistown 4yr

No Candidate (NP)

#### **Race Statistics**

Registered Voters: Ballots Cast: Blank Race:
Race Turnout Percentage: % Possible Votes OverVoted Races:
Number Elected Total Votes UnderVoted Races:

#### Lib Lewistown

CHRIS HAGIE (NP) 118

Registered Voters:	410	Ballots Cast:	155	Blank Race:	37
Race Turnout Percentage:	37.80%	Possible Votes	310	OverVoted Races:	0
Number Elected	2	Total Votes	118	UnderVoted Races:	118





# **LEWISTOWN 4**

### **CUSD 97 Lewistown**

TED MYETICH (NP)	66
SCOTT E. CRIPE (NP)	80
STEVE JOHNSON (NP)	59
TOM SHAFER (NP)	94
DALE SHAEFFER (NP)	90
DIANA HUFF (NP)	96
DAVID LEGRANDE (NP)	30

#### **Race Statistics**

Registered Voters:	410	Ballots Cast:	155	Blank Race:	0
Race Turnout Percentage:	37.80%	Possible Votes	620	OverVoted Races:	0
Number Elected	4	Total Votes	155	UnderVoted Races:	105

### CC534 Spoon Rvr 6yr

JOHN LOEBACH (NP)	37
KENT SCHLEICH (NP)	59
JERRY CREMER (NP)	46
GAYLE BLODGETT (NP)	72

#### **Race Statistics**

Registered Voters:	410	Ballots Cast:	155	Blank Race:	32
Race Turnout Percentage:	37.80%	Possible Votes	310	OverVoted Races:	0
Number Elected	2	Total Votes	123	UnderVoted Races:	32

# CC534 Spoon Rvr 2yr

BETTY TAYLOR (NP) 109

#### **Race Statistics**

Registered Voters:	410	Ballots Cast:	155	Blank Race:	46
Race Turnout Percentage:	37.80%	Possible Votes	155	OverVoted Races:	0
Number Elected	1	Total Votes	109	UnderVoted Races:	0

# **ESR Fulton Schuyler**

SALLY S. BAIR (NP)	87
DELORES POSTIN (NP)	98
FRANCIS WII SON (NP)	63

#### **Race Statistics**

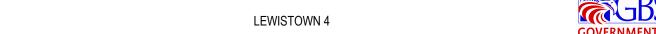
Registered Voters:	410	Ballots Cast:	155	Blank Race:	45
Race Turnout Percentage:	37.80%	Possible Votes	465	OverVoted Races:	0
Number Elected	3	Total Votes	110	UnderVoted Races:	82

# **Cnty School Tax**

YES (NP)	99
NO (NP)	46

#### **Race Statistics**

Registered Voters:	410	Ballots Cast:	155	Blank Race:	10
Race Turnout Percentage:	37.80%	Possible Votes	155	OverVoted Races:	0
Number Elected	1	Total Votes	145	UnderVoted Races:	0



136



# **LEWISTOWN 4**

### **C-Lewistwn Electric**

YES (NP) 38 NO (NP) 32

#### **Race Statistics**

Registered Voters:	215	Ballots Cast:	75	Blank Race:	5
Race Turnout Percentage:	34.88%	Possible Votes	75	OverVoted Races:	0
Number Elected	1	Total Votes	70	UnderVoted Races:	0



137 LEWISTOWN 4

# **LEWISTOWN 5**

C-Lewistown Mayor	C-I	Lewi	stow	n M	avor
-------------------	-----	------	------	-----	------

RALPH STOCKHAM (IND) 33 R. JOHN KING (IND) 70

#### **Race Statistics**

Registered Voters:	290	Ballots Cast:	110	Blank Race:	7
Race Turnout Percentage:	37.93%	Possible Votes	110	OverVoted Races:	0
Number Elected	1	Total Votes	103	UnderVoted Races:	0

#### **C-Lewistown Clerk**

MELODEE RUDOLPH (IND) 101

#### **Race Statistics**

Registered Voters:	290	Ballots Cast:	110	Blank Race:	9
Race Turnout Percentage:	37.93%	Possible Votes	110	OverVoted Races:	0
Number Elected	1	Total Votes	101	UnderVoted Races:	0

### **C-Lewistown Treas**

DEBBIE BROWN (IND) 85

#### **Race Statistics**

Registered Voters:	290	Ballots Cast:	110	Blank Race:	25
Race Turnout Percentage:	37.93%	Possible Votes	110	OverVoted Races:	0
Number Elected	1	Total Votes	85	UnderVoted Races:	0

### C-Lewistown Wd 3

JOHN M. SPOTLOE (IND) 90

#### **Race Statistics**

Registered Voters:	290	Ballots Cast:	110	Blank Race:	20
Race Turnout Percentage:	37.93%	Possible Votes	110	OverVoted Races:	0
Number Elected	1	Total Votes	90	UnderVoted Races:	0

### **Twp Lwstwn Super**

BILLIE K. SIMMONS (D) 93 NO CANDIDATE (NP)

#### **Race Statistics**

Registered Voters:	322	Ballots Cast:	119	Blank Race:	26
Race Turnout Percentage:	36.96%	Possible Votes	119	OverVoted Races:	0
Number Elected	1	Total Votes	93	UnderVoted Races:	0

### **Twp Lwstwn Clerk**

ELIZABETH TIMMONS (D) 90
NO CANDIDATE (NP)

Registered Voters:	322	Ballots Cast:	119	Blank Race:	29
Race Turnout Percentage:	36.96%	Possible Votes	119	OverVoted Races:	0
Number Elected	1	Total Votes	90	UnderVoted Races:	0



# **LEWISTOWN 5**

### Twp Lwstwn Assess

NO CANDIDATE (NP)
NO CANDIDATE (NP)

Race Statistics

Registered Voters:
Race Turnout Percentage:

Number Elected

Ballots Cast:

Possible Votes

OverVoted Races:

UnderVoted Races:

**Twp Lwstwn Hwy** 

EDWARD E. HELLE (D) 96
NO CANDIDATE (NP)

**Race Statistics** 

Ballots Cast: Registered Voters: 322 119 Blank Race: 23 Race Turnout Percentage: 36.96% Possible Votes 119 OverVoted Races: 0 **Total Votes** Number Elected 96 UnderVoted Races: 0

**Twp Lwstwn Trust** 

SCOTT TIPPEY (D) 70
RON PHILLIPS (D) 68
STEPHEN WICKERT (D) 54
DENNIS TURNER (D) 46
NO CANDIDATE (NP)
DEREK JACOBUS (IND) 75

**Race Statistics** 

Registered Voters: 322 **Ballots Cast:** 119 Blank Race: 10 Race Turnout Percentage: 36.96% Possible Votes 476 OverVoted Races: 0 Number Elected **Total Votes** 109 UnderVoted Races: 123

Park Lewistown Full

DAVID STELL (NP) 83

**Race Statistics** 

Registered Voters: 322 Ballots Cast: 119 Blank Race: 36 Race Turnout Percentage: 36.96% Possible Votes OverVoted Races: 119 0 Total Votes UnderVoted Races: Number Elected 83 0

Park Lewistown 4yr

No Candidate (NP)

**Race Statistics** 

Registered Voters: Ballots Cast: Blank Race:
Race Turnout Percentage: % Possible Votes OverVoted Races:
Number Elected Total Votes UnderVoted Races:

Lib Lewistown

CHRIS HAGIE (NP) 86

**Race Statistics** 

Registered Voters: 322 Ballots Cast: 119 Blank Race: 33 Race Turnout Percentage: 36.96% Possible Votes 238 OverVoted Races: 0 Number Elected **Total Votes** 86 UnderVoted Races: 86



# **LEWISTOWN 5**

### **CUSD 97 Lewistown**

TED MYETICH (NP)	54
SCOTT E. CRIPE (NP)	50
STEVE JOHNSON (NP)	55
TOM SHAFER (NP)	64
DALE SHAEFFER (NP)	56
DIANA HUFF (NP)	79
DAVID LEGRANDE (NP)	23

#### **Race Statistics**

Registered Voters:	322	Ballots Cast:	119	Blank Race:	2
Race Turnout Percentage:	36.96%	Possible Votes	476	OverVoted Races:	0
Number Elected	4	Total Votes	117	UnderVoted Races:	87

# CC534 Spoon Rvr 6yr

	JOHN LOEBACH (NP)	28
I	KENT SCHLEICH (NP)	42
	JERRY CREMER (NP)	29
	GAYLE BLODGETT (NP)	52

#### **Race Statistics**

Registered Voters:	322	Ballots Cast:	119	Blank Race:	34
Race Turnout Percentage:	36.96%	Possible Votes	238	OverVoted Races:	0
Number Elected	2	Total Votes	85	UnderVoted Races:	19

# CC534 Spoon Rvr 2yr

BETTY TAYLOR (NP) 75

#### **Race Statistics**

Registered Voters:	322	Ballots Cast:	119	Blank Race:	44
Race Turnout Percentage:	36.96%	Possible Votes	119	OverVoted Races:	0
Number Elected	1	Total Votes	75	UnderVoted Races:	0

# **ESR Fulton Schuyler**

SALLY S. BAIR (NP)	66
DELORES POSTIN (NP)	71
FRANCIS WILSON (NP)	51

#### **Race Statistics**

Registered Voters:	322	Ballots Cast:	119	Blank Race:	42
Race Turnout Percentage:	36.96%	Possible Votes	357	OverVoted Races:	0
Number Elected	3	Total Votes	77	UnderVoted Races:	43

# **Cnty School Tax**

YES (NP)	79
NO (NP)	38

Registered Voters:	322	Ballots Cast:	119	Blank Race:	2
Race Turnout Percentage:	36.96%	Possible Votes	119	OverVoted Races:	0
Number Elected	1	Total Votes	117	UnderVoted Races:	0



# **LEWISTOWN 5**

### **C-Lewistwn Electric**

YES (NP) 65 NO (NP) 42

#### **Race Statistics**

Registered Voters:	290	Ballots Cast:	110	Blank Race:	3
Race Turnout Percentage:	37.93%	Possible Votes	110	OverVoted Races:	0
Number Elected	1	Total Votes	107	UnderVoted Races:	0



141 LEWISTOWN 5

# **LEWISTOWN 6**

### **C-Lewistown Mayor**

RALPH STOCKHAM (IND) 67 R. JOHN KING (IND) 108

#### **Race Statistics**

Registered Voters:	423	Ballots Cast:	180	Blank Race:	5
Race Turnout Percentage:	42.55%	Possible Votes	180	OverVoted Races:	0
Number Elected	1	Total Votes	175	UnderVoted Races:	0

#### **C-Lewistown Clerk**

MELODEE RUDOLPH (IND) 163

#### **Race Statistics**

Registered Voters:	423	Ballots Cast:	180	Blank Race:	17
Race Turnout Percentage:	42.55%	Possible Votes	180	OverVoted Races:	0
Number Elected	1	Total Votes	163	UnderVoted Races:	0

### **C-Lewistown Treas**

DEBBIE BROWN (IND) 161

#### **Race Statistics**

Registered Voters:	423	Ballots Cast:	180	Blank Race:	19
Race Turnout Percentage:	42.55%	Possible Votes	180	OverVoted Races:	0
Number Elected	1	Total Votes	161	UnderVoted Races:	0

# C-Lewistown Wd 2

JOHN MCKENZIE (IND)	74
JOHN C. BARCLAY, JR. (IND)	101

#### **Race Statistics**

Registered Voters:	423	Ballots Cast:	180	Blank Race:	5
Race Turnout Percentage:	42.55%	Possible Votes	180	OverVoted Races:	0
Number Elected	1	Total Votes	175	UnderVoted Races:	0

# **Twp Lwstwn Super**

BILLIE K. SIMMONS (D)	175
NO CANDIDATE (NP)	

### **Race Statistics**

Registered Voters:	454	Ballots Cast:	200	Blank Race:	25
Race Turnout Percentage:	44.05%	Possible Votes	200	OverVoted Races:	0
Number Elected	1	Total Votes	175	UnderVoted Races:	0

# Twp Lwstwn Clerk

ELIZABETH TIMMONS (D)	166
NO CANDIDATE (NP)	

#### **Race Statistics**

Registered Voters:	454	Ballots Cast:	200	Blank Race:	34
Race Turnout Percentage:	44.05%	Possible Votes	200	OverVoted Races:	0
Number Elected	1	Total Votes	166	UnderVoted Races:	0



142



### **LEWISTOWN 6**

### **Twp Lwstwn Assess**

NO CANDIDATE (NP)
NO CANDIDATE (NP)

#### **Race Statistics**

Registered Voters: Ballots Cast: Blank Race:
Race Turnout Percentage: % Possible Votes OverVoted Races:
Number Elected Total Votes UnderVoted Races:

### **Twp Lwstwn Hwy**

EDWARD E. HELLE (D) 160
NO CANDIDATE (NP)

#### **Race Statistics**

Ballots Cast: 200 Registered Voters: 454 Blank Race: 40 Race Turnout Percentage: 44.05% Possible Votes 200 OverVoted Races: 0 **Total Votes** 160 UnderVoted Races: Number Elected 0

### **Twp Lwstwn Trust**

SCOTT TIPPEY (D)	141
RON PHILLIPS (D)	136
STEPHEN WICKERT (D)	117
DENNIS TURNER (D)	96
NO CANDIDATE (NP)	
DEREK JACOBUS (IND)	105

#### **Race Statistics**

Registered Voters:	454	Ballots Cast:	200	Blank Race:	7
Race Turnout Percentage:	44.05%	Possible Votes	800	OverVoted Races:	0
Number Elected	4	Total Votes	193	UnderVoted Races:	177

#### Park Lewistown Full

DAVID STELL (NP) 157

#### **Race Statistics**

Registered Voters:	454	Ballots Cast:	200	Blank Race:	43
Race Turnout Percentage:	44.05%	Possible Votes	200	OverVoted Races:	0
Number Elected	1	Total Votes	157	UnderVoted Races:	0

### Park Lewistown 4yr

No Candidate (NP)

#### **Race Statistics**

Registered Voters: Ballots Cast: Blank Race:
Race Turnout Percentage: % Possible Votes OverVoted Races:
Number Elected Total Votes UnderVoted Races:

#### Lib Lewistown

CHRIS HAGIE (NP) 155

Registered Voters:	454	Ballots Cast:	200	Blank Race:	45
Race Turnout Percentage:	44.05%	Possible Votes	400	OverVoted Races:	0
Number Elected	2	Total Votes	155	UnderVoted Races:	155





# **LEWISTOWN 6**

### **CUSD 97 Lewistown**

TED MYETICH (NP)	89
SCOTT E. CRIPE (NP)	105
STEVE JOHNSON (NP)	78
TOM SHAFER (NP)	122
DALE SHAEFFER (NP)	120
DIANA HUFF (NP)	134
DAVID LEGRANDE (NP)	54

#### **Race Statistics**

Registered Voters:	454	Ballots Cast:	200	Blank Race:	5
Race Turnout Percentage:	44.05%	Possible Votes	800	OverVoted Races:	0
Number Elected	4	Total Votes	195	UnderVoted Races:	78

# CC534 Spoon Rvr 6yr

JOHN LOEBACH (NP)	53
KENT SCHLEICH (NP)	88
JERRY CREMER (NP)	63
GAYLE BLODGETT (NP)	94

#### **Race Statistics**

Registered Voters:	454	Ballots Cast:	200	Blank Race:	40
Race Turnout Percentage:	44.05%	Possible Votes	400	OverVoted Races:	0
Number Elected	2	Total Votes	160	UnderVoted Races:	22

# CC534 Spoon Rvr 2yr

BETTY TAYLOR (NP) 146

#### **Race Statistics**

Registered Voters:	454	Ballots Cast:	200	Blank Race:	54
Race Turnout Percentage:	44.05%	Possible Votes	200	OverVoted Races:	0
Number Elected	1	Total Votes	146	UnderVoted Races:	0

# **ESR Fulton Schuyler**

SALLY S. BAIR (NP)	125
DELORES POSTIN (NP)	140
FRANCIS WILSON (NP)	80

#### **Race Statistics**

Registered Voters:	454	Ballots Cast:	200	Blank Race:	39
Race Turnout Percentage:	44.05%	Possible Votes	600	OverVoted Races:	0
Number Elected	3	Total Votes	161	UnderVoted Races:	138

# **Cnty School Tax**

YES (NP)	120
NO (NP)	73

Registered Voters:	454	Ballots Cast:	200	Blank Race:	7
Race Turnout Percentage:	44.05%	Possible Votes	200	OverVoted Races:	0
Number Elected	1	Total Votes	193	UnderVoted Races:	0



# **LEWISTOWN 6**

### **C-Lewistwn Electric**

YES (NP) 94 NO (NP) 76

### **Race Statistics**

Registered Voters:	423	Ballots Cast:	180	Blank Race:	10
Race Turnout Percentage:	42.55%	Possible Votes	180	OverVoted Races:	0
Number Elected	1	Total Votes	170	UnderVoted Races:	0



145 LEWISTOWN 6

# **LIVERPOOL**

۷-	Liver	pool	<b>Pres</b>
----	-------	------	-------------

REBECCA HUMPHREY (IND) 7

### **Race Statistics**

Registered Voters:	95	Ballots Cast:	9	Blank Race:	2
Race Turnout Percentage:	9.47%	Possible Votes	9	OverVoted Races:	0
Number Elected	1	Total Votes	7	UnderVoted Races:	0

# V-Liverpool Clerk

LORI KNOWLES (IND) 8

### **Race Statistics**

Registered Voters:	95	Ballots Cast:	9	Blank Race:	1
Race Turnout Percentage:	9.47%	Possible Votes	9	OverVoted Races:	0
Number Elected	1	Total Votes	8	UnderVoted Races:	0

# **V-Liverpool Trust**

ANTONIO TURK (IND)	9
DONALD HIBBETTS (IND)	9
DENNIS UTSLER (IND)	9

### **Race Statistics**

Registered Voters:	95	Ballots Cast:	9	Blank Race:	0
Race Turnout Percentage:	9.47%	Possible Votes	27	OverVoted Races:	0
Number Elected	3	Total Votes	9	UnderVoted Races:	0

# **Twp Lvrpool Super**

TOM SHAFER (D)	111
NO CANDIDATE (NP)	

### **Race Statistics**

Registered Voters:	494	Ballots Cast:	131	Blank Race:	20
Race Turnout Percentage:	26.52%	Possible Votes	131	OverVoted Races:	0
Number Elected	1	Total Votes	111	UnderVoted Races:	0

# **Twp Lvrpool Clerk**

NO CANDIDATE (NP)

BRUCE SHAEFFER (R) 112

#### **Race Statistics**

Registered Voters:	494	Ballots Cast:	131	Blank Race:	19
Race Turnout Percentage:	26.52%	Possible Votes	131	OverVoted Races:	0
Number Elected	1	Total Votes	112	UnderVoted Races:	0

# **Twp Lvrpool Hwy**

TOM SETTLES (D)	112
NO CANDIDATE (NP)	

Registered Voters:	494	Ballots Cast:	131	Blank Race:	19
Race Turnout Percentage:	26.52%	Possible Votes	131	OverVoted Races:	0
Number Elected	1	Total Votes	112	UnderVoted Races:	0





# **LIVERPOOL**

# **Twp Lvrpool Trust**

ROBERT WEAVER (D)	100
VICTOR MILLER (D)	95
EUGENE STUFFLEBEAM (D)	94
EDDY GINGER (R)	82

#### **Race Statistics**

Registered Voters:	494	Ballots Cast:	131	Blank Race:	8
Race Turnout Percentage:	26.52%	Possible Votes	524	OverVoted Races:	0
Number Elected	4	Total Votes	123	UnderVoted Races:	121

# Lib Lewistown

CHRIS HAGIE (NP) 71

### **Race Statistics**

Registered Voters:	415	Ballots Cast:	109	Blank Race:	38
Race Turnout Percentage:	26.27%	Possible Votes	218	OverVoted Races:	0
Number Elected	2	Total Votes	71	UnderVoted Races:	71

### **SD 66 Canton Union**

LEONARD BARNARD (NP)	19
PETER FRANCISKOVICH (NP)	16

### **Race Statistics**

Registered Voters:	79	Ballots Cast:	22	Blank Race:	1
Race Turnout Percentage:	27.85%	Possible Votes	44	OverVoted Races:	0
Number Elected	2	Total Votes	21	UnderVoted Races:	7

### **CUSD 97 Lewistown**

TED MYETICH (NP)	30
SCOTT E. CRIPE (NP)	40
STEVE JOHNSON (NP)	25
TOM SHAFER (NP)	84
DALE SHAEFFER (NP)	76
DIANA HUFF (NP)	85
DAVID LEGRANDE (NP)	21

### **Race Statistics**

Registered Voters:	415	Ballots Cast:	109	Blank Race:	2
Race Turnout Percentage:	26.27%	Possible Votes	436	OverVoted Races:	0
Number Elected	4	Total Votes	107	UnderVoted Races:	67

# CC534 Spoon Rvr 6yr

JOHN LOEBACH (NP)	63
KENT SCHLEICH (NP)	58
JERRY CREMER (NP)	34
GAYLE BLODGETT (NP)	44

Registered Voters:	494	Ballots Cast:	131	Blank Race:	20
Race Turnout Percentage:	26.52%	Possible Votes	262	OverVoted Races:	0
Number Elected	2	Total Votes	111	UnderVoted Races:	23





# **LIVERPOOL**

# CC534 Spoon Rvr 2yr

BETTY TAYLOR (NP) 94

### **Race Statistics**

Registered Voters:	494	Ballots Cast:	131	Blank Race:	37
Race Turnout Percentage:	26.52%	Possible Votes	131	OverVoted Races:	0
Number Elected	1	Total Votes	94	UnderVoted Races:	0

# **ESR Fulton Schuyler**

SALLY S. BAIR (NP)	62
DELORES POSTIN (NP)	78
FRANCIS WILSON (NP)	50

### **Race Statistics**

Registered Voters:	415	Ballots Cast:	109	Blank Race:	25
Race Turnout Percentage:	26.27%	Possible Votes	327	OverVoted Races:	0
Number Elected	3	Total Votes	84	UnderVoted Races:	62

# **Cnty School Tax**

YES (NP)	80
NO (NP)	50

### **Race Statistics**

Registered Voters:	494	Ballots Cast:	131	Blank Race:	1
Race Turnout Percentage:	26.52%	Possible Votes	131	OverVoted Races:	0
Number Elected	1	Total Votes	130	UnderVoted Races:	0



148 LIVERPOOL

# **ORION**

### **Twp Orion Super**

LOUISE WHITE (D) 128 NO CANDIDATE (NP)

#### **Race Statistics**

Registered Voters:	950	Ballots Cast:	164	Blank Race:	36
Race Turnout Percentage:	17.26%	Possible Votes	164	OverVoted Races:	0
Number Elected	1	Total Votes	128	UnderVoted Races:	0

# **Twp Orion Clerk**

KELLY WILCOXEN (D) 132 NO CANDIDATE (NP)

#### **Race Statistics**

Registered Voters:	950	Ballots Cast:	164	Blank Race:	32
Race Turnout Percentage:	17.26%	Possible Votes	164	OverVoted Races:	0
Number Elected	1	Total Votes	132	UnderVoted Races:	0

# **Twp Orion Assess**

No Candidate (NP)

### **Race Statistics**

Registered Voters:		Ballots Cast:	Blank Race:
Race Turnout Percentage:	%	Possible Votes	OverVoted Races:
Number Elected		Total Votes	UnderVoted Races:

# **Twp Orion Hwy**

RODNEY CROWE (D)	119
NO CANDIDATE (NP)	

### **Race Statistics**

Registered Voters:	950	Ballots Cast:	164	Blank Race:	45
Race Turnout Percentage:	17.26%	Possible Votes	164	OverVoted Races:	0
Number Elected	1	Total Votes	119	UnderVoted Races:	0

# **Twp Orion Trust**

JOHN A. BERRY (D)	90
MICHAEL RABE (D)	83
LAURA WHITMORE (D)	59
DOLORES TAYLOR (D)	69
WILLIAM K. SHOOP (R)	91
TIM VANMIDDLESWORTH (R)	66
RAY A. CLEER (R)	57

### **Race Statistics**

Registered Voters:	950	Ballots Cast:	164	Blank Race:	5
Race Turnout Percentage:	17.26%	Possible Votes	656	OverVoted Races:	0
Number Elected	4	Total Votes	159	UnderVoted Races:	121

# Lib Alpha Park

TAMARA RUTH (NP)	3
Write-in (NP)	0

Registered Voters:	31	Ballots Cast:	4	Blank Race:	1
Race Turnout Percentage:	12.90%	Possible Votes	8	OverVoted Races:	0
Number Elected	2	Total Votes	3	UnderVoted Races:	3





### **ORION**

Farmington

KIM LUNA (NP)	0
MARETTE L. PLUMER (NP)	0
MYRNA C. KLATT (NP)	0
CANDY S. JOHNSON (NP)	1
CHERYL CLARDY (NP)	1

### **Race Statistics**

Registered Voters:	17	Ballots Cast:	2	Blank Race:	0
Race Turnout Percentage:	11.76%	Possible Votes	6	OverVoted Races:	0
Number Elected	3	Total Votes	2	UnderVoted Races:	4

### **SD 66 Canton Union**

LEONARD BARNARD (NP)	120
PETER FRANCISKOVICH (NP)	99

### **Race Statistics**

Registered Voters:	902	Ballots Cast:	158	Blank Race:	21
Race Turnout Percentage:	17.52%	Possible Votes	316	OverVoted Races:	0
Number Elected	2	Total Votes	137	UnderVoted Races:	55

# **CUSD 265 Frmgtn Cen**

B.J. OLDFIELD (NP)	0
CHAD JOHNSON (NP)	1
WENDY CLARK (NP)	0
JOHN MARTIN (NP)	0
DEBRA ISBELL (NP)	1

### **Race Statistics**

Registered Voters:	17	Ballots Cast:	2	Blank Race:	0
Race Turnout Percentage:	11.76%	Possible Votes	6	OverVoted Races:	0
Number Elected	3	Total Votes	2	UnderVoted Races:	4

# CUSD 327 Illini 2yr

BYRON SONDGEROTH (NP) 3

### **Race Statistics**

Registered Voters:	31	Ballots Cast:	4	Blank Race:	1
Race Turnout Percentage:	12.90%	Possible Votes	4	OverVoted Races:	0
Number Elected	1	Total Votes	3	UnderVoted Races:	0

# CUSD 327 Illini 4yr

DANIEL HORDESKY (NP)	2
MATT RADEMAKER (NP)	3
STEPHEN NOFSINGER (NP)	1
DENNIS BROWN (NP)	1
ALEX GIFTOS (NP)	2
STAN SCOTT (NP)	1

### **Race Statistics**

Registered Voters:	31	Ballots Cast:	4	Blank Race:	0
Race Turnout Percenta	age: 12.90%	Possible Votes	12	OverVoted Races:	0
Number Elected	3	Total Votes	4	UnderVoted Races:	2

150 ORION



# **ORION**

# CC534 Spoon Rvr 6yr

JOHN LOEBACH (NP)	56
KENT SCHLEICH (NP)	77
JERRY CREMER (NP)	48
GAYLE BLODGETT (NP)	79

#### **Race Statistics**

Registered Voters:	950	Ballots Cast:	164	Blank Race:	18
Race Turnout Percentage:	17.26%	Possible Votes	328	OverVoted Races:	0
Number Elected	2	Total Votes	146	UnderVoted Races:	32

# CC534 Spoon Rvr 2yr

BETTY TAYLOR (NP) 126

### **Race Statistics**

Registered Voters:	950	Ballots Cast:	164	Blank Race:	38
Race Turnout Percentage:	17.26%	Possible Votes	164	OverVoted Races:	0
Number Elected	1	Total Votes	126	UnderVoted Races:	0

# **ESR 6yr Peoria**

Write-in (NP) 0

### **Race Statistics**

Registered Voters:	48	Ballots Cast:	6	Blank Race:	6
Race Turnout Percentage:	12.50%	Possible Votes	12	OverVoted Races:	0
Number Elected	2	Total Votes	0	UnderVoted Races:	0

# **ESR 4yr Peoria**

MARK KEMPER (NP)	3
Write-in (NP)	0

### **Race Statistics**

Registered Voters:	48	Ballots Cast:	6	Blank Race:	3
Race Turnout Percentage:	12.50%	Possible Votes	12	OverVoted Races:	0
Number Elected	2	Total Votes	3	UnderVoted Races:	3

# **Cnty School Tax**

YES (NP)	62
NO (NP)	101

Registered Voters:	950	Ballots Cast:	164	Blank Race:	1
Race Turnout Percentage:	17.26%	Possible Votes	164	OverVoted Races:	0
Number Elected	1	Total Votes	163	UnderVoted Races:	0



# **PLEASANT**

### V-Ipava Pres

NO CANDIDATE (NP)

MIKE MCCLOSKEY (CIT) 67

### **Race Statistics**

Registered Voters:	382	Ballots Cast:	80	Blank Race:	13
Race Turnout Percentage:	20.94%	Possible Votes	80	OverVoted Races:	0
Number Elected	1	Total Votes	67	UnderVoted Races:	0

### V-Ipava Clerk

NO CANDIDATE (NP)

PHYLLIS LAMM (CIT) 68

#### **Race Statistics**

Registered Voters:	382	Ballots Cast:	80	Blank Race:	12
Race Turnout Percentage:	20.94%	Possible Votes	80	OverVoted Races:	0
Number Elected	1	Total Votes	68	UnderVoted Races:	0

# V-Ipava Trust 4yr

MIKE WAGAHOFF (PEO)	58
TOM HAYES (PEO)	71
MICHAEL LANNERY (PEO)	68
NO CANDIDATE (NP)	

### **Race Statistics**

Registered Voters:	382	Ballots Cast:	80	Blank Race:	2
Race Turnout Percentage:	20.94%	Possible Votes	240	OverVoted Races:	0
Number Elected	3	Total Votes	78	UnderVoted Races:	37

# V-lpava Trust 2yr

JENNY WINDER (PEO)	51
MARTIN DANNER (PEO)	71
NO CANDIDATE (NP)	

### **Race Statistics**

Registered Voters:	382	Ballots Cast:	80	Blank Race:	5
Race Turnout Percentage:	20.94%	Possible Votes	160	OverVoted Races:	0
Number Elected	2	Total Votes	75	UnderVoted Races:	28

### **Twp Pleasant Super**

PAULA MARKLEY (R)	132
NO CANDIDATE (NP)	

### Race Statistics

Registered Voters:	577	Ballots Cast:	145	Blank Race:	13
Race Turnout Percentage:	25.13%	Possible Votes	145	OverVoted Races:	0
Number Elected	1	Total Votes	132	UnderVoted Races:	0

### **Twp Pleasant Clerk**

NO CANDIDATE (NP)

SHIRLEY MAYALL (D) 122

Registered Voters:	577	Ballots Cast:	145	Blank Race:	23
Race Turnout Percentage:	25.13%	Possible Votes	145	OverVoted Races:	0
Number Elected	1	Total Votes	122	UnderVoted Races:	0





# **PLEASANT**

# **Twp Pleasant Hwy**

TERRY PALM (R) 122 NO CANDIDATE (NP)

### **Race Statistics**

Registered Voters:	577	Ballots Cast:	145	Blank Race:	23
Race Turnout Percentage:	25.13%	Possible Votes	145	OverVoted Races:	0
Number Elected	1	Total Votes	122	UnderVoted Races:	0

# **Twp Pleasant Trust**

GALE E. ROOSA (R)	84
BRIAN PORTER (D)	115
CAROLINE YAZVEC (D)	94

### **Race Statistics**

Registered Voters:	577	Ballots Cast:	145	Blank Race:	6
Race Turnout Percentage:	25.13%	Possible Votes	580	OverVoted Races:	0
Number Elected	4	Total Votes	139	UnderVoted Races:	263

### MTA Dist 5

SAM SWICKARD (D) 101

### **Race Statistics**

Registered Voters:	577	Ballots Cast:	145	Blank Race:	44
Race Turnout Percentage:	25.13%	Possible Votes	145	OverVoted Races:	0
Number Elected	1	Total Votes	101	UnderVoted Races:	0

### **Lib Astoria Full**

EMILY MILLER (NP)	18
TAMMY PETERMAN (NP)	14

### **Race Statistics**

Registered Voters:	48	Ballots Cast:	23	Blank Race:	3
Race Turnout Percentage:	47.92%	Possible Votes	46	OverVoted Races:	0
Number Elected	2	Total Votes	20	UnderVoted Races:	8

### Lib Astoria 4yr

BARBARA MILLER (NP)	19
ROSEMARY PERDEW (NP)	9

Registered Voters:	48	Ballots Cast:	23	Blank Race:	3
Race Turnout Percentage:	47.92%	Possible Votes	46	OverVoted Races:	0
Number Elected	2	Total Votes	20	UnderVoted Races:	12



# **PLEASANT**

### **CUSD 1 Astoria**

Woodland	Township	3N	(NP)
----------	----------	----	------

CHRIS SHAW (NP)	18
ROBERT BLICKENSTAFF (NP)	10
Astoria Township 3N (NP)	
PETER EGLETON (NP)	19
R. DEAN SOUTHERD (NP)	10
JENNIFER BRINEY (NP)	8
Pleasant Township 4N (NP)	
ROBIN J. DUNBAR (NP)	15

#### **Race Statistics**

Registered Voters:	48	Ballots Cast:	23	Blank Race:	0
Race Turnout Percentage:	47.92%	Possible Votes	92	OverVoted Races:	0
Number Elected	4	Total Votes	23	UnderVoted Races:	12

### CUSD 2 VIT

Vermont Township 4N (NP)

BOB COULTER (NP)	78
Farmers Township 5N (NP)	
LARRY E. PAYNE (NP)	85
Pleasant Township 4N (NP)	
ROBERT LASCELLES (NP)	92

#### **Race Statistics**

Registered Voters:	529	Ballots Cast:	122	Blank Race:	10
Race Turnout Percentage:	23.06%	Possible Votes	366	OverVoted Races:	0
Number Elected	3	Total Votes	112	UnderVoted Races:	81

# CC534 Spoon Rvr 6yr

JOHN LOEBACH (NP)	21
KENT SCHLEICH (NP)	62
JERRY CREMER (NP)	48
GAYLE BLODGETT (NP)	71

### **Race Statistics**

Registered Voters:	577	Ballots Cast:	145	Blank Race:	32
Race Turnout Percentage:	25.13%	Possible Votes	290	OverVoted Races:	0
Number Elected	2	Total Votes	113	UnderVoted Races:	24

# CC534 Spoon Rvr 2yr

BETTY TAYLOR (NP) 108

### **Race Statistics**

Registered Voters:	577	Ballots Cast:	145	Blank Race:	37
Race Turnout Percentage:	25.13%	Possible Votes	145	OverVoted Races:	0
Number Elected	1	Total Votes	108	UnderVoted Races:	0

### **ESR Fulton Schuyler**

SALLY S. BAIR (NP)	107
DELORES POSTIN (NP)	91
FRANCIS WILSON (NP)	71

Registered Voters:	577	Ballots Cast:	145	Blank Race:	21
Race Turnout Percentage:	25.13%	Possible Votes	435	OverVoted Races:	0
Number Elected	3	Total Votes	124	UnderVoted Races:	103





# **PLEASANT**

# **Cnty School Tax**

YES (NP) 66 NO (NP) 70

### **Race Statistics**

Registered Voters:	577	Ballots Cast:	145	Blank Race:	9
Race Turnout Percentage:	25.13%	Possible Votes	145	OverVoted Races:	0
Number Elected	1	Total Votes	136	UnderVoted Races:	0



155 PLEASANT

# **PUTMAN 1**

<b>C-</b> (	Cu	ba	May	vor

KEVIN W. WEAVER (IND) 34

**Race Statistics** 

Registered Voters:	391	Ballots Cast:	43	Blank Race:	9
Race Turnout Percentage:	11.00%	Possible Votes	43	OverVoted Races:	0
Number Elected	1	Total Votes	34	UnderVoted Races:	0

### C-Cuba Clerk

KATHRYN S. DEMLER (IND) 36

**Race Statistics** 

Registered Voters:	391	Ballots Cast:	43	Blank Race:	7
Race Turnout Percentage:	11.00%	Possible Votes	43	OverVoted Races:	0
Number Elected	1	Total Votes	36	UnderVoted Races:	0

### **C-Cuba Treas**

CATHY M. WILLIS (IND) 33

**Race Statistics** 

Registered Voters:	391	Ballots Cast:	43	Blank Race:	10
Race Turnout Percentage:	11.00%	Possible Votes	43	OverVoted Races:	0
Number Elected	1	Total Votes	33	UnderVoted Races:	0

### C-Cuba Ward 1

TODD THOMAS (IND) 26

**Race Statistics** 

Registered Voters:	297	Ballots Cast:	39	Blank Race:	13
Race Turnout Percentage:	13.13%	Possible Votes	39	OverVoted Races:	0
Number Elected	1	Total Votes	26	UnderVoted Races:	0

### C-Cuba Ward 2

RODNEY A. LYNCH (IND) 3

Race Statistics

Registered Voters:	94	Ballots Cast:	4	Blank Race:	1
Race Turnout Percentage:	4.26%	Possible Votes	4	OverVoted Races:	0
Number Elected	1	Total Votes	3	UnderVoted Races:	0

# **Twp Putman Super**

JEANNIE ROWE (D)	58
NO CANDIDATE (NP)	
BARBARA SINCLAIR (IND)	99

### **Race Statistics**

Registered Voters:	931	Ballots Cast:	167	Blank Race:	10
Race Turnout Percentage	e: 17.94%	Possible Votes	167	OverVoted Races:	0
Number Elected	1	Total Votes	157	UnderVoted Races:	0

### **Twp Putman Clerk**

NO CANDIDATE (NP)

WILBUR MCCLAUGHRY (R) 134

**Race Statistics** 

Registered Voters:	931	Ballots Cast:	167	Blank Race:	33
Race Turnout Percentage:	17.94%	Possible Votes	167	OverVoted Races:	0
Number Elected	1	Total Votes	134	UnderVoted Races:	0



156 PUTMAN 1

### **PUTMAN 1**

### **Twp Putman Assess**

NO CANDIDATE (NP)

NO CANDIDATE (NP)

### **Race Statistics**

Registered Voters: Ballots Cast: Blank Race:
Race Turnout Percentage: % Possible Votes OverVoted Races:
Number Elected Total Votes UnderVoted Races:

### **Twp Putman Hwy**

ALLAN WOODRUFF (D) 112 NO CANDIDATE (NP)

#### **Race Statistics**

931 Ballots Cast: Registered Voters: 167 Blank Race: 55 Race Turnout Percentage: 17.94% Possible Votes 167 OverVoted Races: 0 **Total Votes** UnderVoted Races: Number Elected 112 0

### **Twp Putman Trust**

NICHOLE ROWE (D)	69
CHRIS STRONG (D)	108
NOELLE WOODRUFF (D)	61
CAROL J. LOFFTUS (R)	65
JAMES J. PADOWAN (IND)	110

#### **Race Statistics**

Registered Voters:	931	Ballots Cast:	167	Blank Race:	13
Race Turnout Percentage:	17.94%	Possible Votes	668	OverVoted Races:	0
Number Elected	4	Total Votes	154	UnderVoted Races:	203

### **Park Putman Twp**

CAROL VLAHOVICH (NP) 131

#### **Race Statistics**

Registered Voters: 931 Ballots Cast: 167 Blank Race: 36 Race Turnout Percentage: 17.94% Possible Votes 167 OverVoted Races: 0 Number Elected 1 Total Votes 131 UnderVoted Races: 0

### Lib Spoon Rvr Full

E. BRUCE STARBUCK (NP) 130

### **Race Statistics**

Registered Voters:	931	Ballots Cast:	167	Blank Race:	37
Race Turnout Percentage:	17.94%	Possible Votes	334	OverVoted Races:	0
Number Elected	2	Total Votes	130	UnderVoted Races:	130

### Lib Spoon Rvr 2yr

ALICE KUZNIAR (NP) 136

### **Race Statistics**

Registered Voters:	931	Ballots Cast:	167	Blank Race:	31
Race Turnout Percentage:	17.94%	Possible Votes	334	OverVoted Races:	0
Number Elected	2	Total Votes	136	UnderVoted Races:	136

157 PUTMAN 1



# **PUTMAN 1**

### **CUSD 3 Fulton**

Cass Township 6N Ran (NP)	
DEBORA DEAKIN (NP)	

93 Bernadotte Township (NP) DAWN STAMBAUGH (NP) 117 Putman Township 6N R (NP) CONNIE DAVIS (NP) 114

Joshua Township 7N R (NP) SUE MCCANCE (NP) 120

### **Race Statistics**

Registered Voters:	931	Ballots Cast:	167	Blank Race:	21
Race Turnout Percentage:	17.94%	Possible Votes	668	OverVoted Races:	0
Number Elected	4	Total Votes	146	UnderVoted Races:	140

### CC534 Spoon Rvr 6yr

JOHN LOEBACH (NP)	79
KENT SCHLEICH (NP)	55
JERRY CREMER (NP)	36
GAYLE BLODGETT (NP)	98

### **Race Statistics**

Registered Voters:	931	Ballots Cast:	167	Blank Race:	12
Race Turnout Percentage:	17.94%	Possible Votes	334	OverVoted Races:	0
Number Elected	2	Total Votes	155	UnderVoted Races:	42

### CC534 Spoon Rvr 2yr

BETTY TAYLOR (NP) 125

### **Race Statistics**

Registered Voters:	931	Ballots Cast:	167	Blank Race:	42
Race Turnout Percentage:	17.94%	Possible Votes	167	OverVoted Races:	0
Number Elected	1	Total Votes	125	UnderVoted Races:	0

# **ESR Fulton Schuyler**

SALLY S. BAIR (NP)	104
DELORES POSTIN (NP)	119
FRANCIS WILSON (NP)	74

### **Race Statistics**

Registered Voters:	931	Ballots Cast:	167	Blank Race:	32
Race Turnout Percentage:	17.94%	Possible Votes	501	OverVoted Races:	0
Number Elected	3	Total Votes	135	UnderVoted Races:	108

# **Cnty School Tax**

YES (NP)	71
NO (NP)	92

Registered Voters:	931	Ballots Cast:	167	Blank Race:	4
Race Turnout Percentage:	17.94%	Possible Votes	167	OverVoted Races:	0
Number Elected	1	Total Votes	163	UnderVoted Races:	0





# **PUTMAN 2**

### **C-Cuba Mayor**

KEVIN W. WEAVER (IND) 84

#### **Race Statistics**

Registered Voters:	538	Ballots Cast:	100	Blank Race:	16
Race Turnout Percentage:	18.59%	Possible Votes	100	OverVoted Races:	0
Number Elected	1	Total Votes	84	UnderVoted Races:	0

### **C-Cuba Clerk**

KATHRYN S. DEMLER (IND) 98

### **Race Statistics**

Registered Voters:	538	Ballots Cast:	100	Blank Race:	2
Race Turnout Percentage:	18.59%	Possible Votes	100	OverVoted Races:	0
Number Elected	1	Total Votes	98	UnderVoted Races:	0

### **C-Cuba Treas**

CATHY M. WILLIS (IND) 83

### **Race Statistics**

Registered Voters:	538	Ballots Cast:	100	Blank Race:	17
Race Turnout Percentage:	18.59%	Possible Votes	100	OverVoted Races:	0
Number Elected	1	Total Votes	83	UnderVoted Races:	0

### C-Cuba Ward 1

TODD THOMAS (IND) 2

### **Race Statistics**

Registered Voters:	33	Ballots Cast:	3	Blank Race:	1
Race Turnout Percentage:	9.09%	Possible Votes	3	OverVoted Races:	0
Number Elected	1	Total Votes	2	UnderVoted Races:	0

### C-Cuba Ward 2

RODNEY A. LYNCH (IND) 18

### **Race Statistics**

Registered Voters:	118	Ballots Cast:	21	Blank Race:	3
Race Turnout Percentage:	17.80%	Possible Votes	21	OverVoted Races:	0
Number Elected	1	Total Votes	18	UnderVoted Races:	0

### C-Cuba Ward 3

DOUGLAS R. FALK (IND) 70

### **Race Statistics**

Registered Voters:	387	Ballots Cast:	76	Blank Race:	6
Race Turnout Percentage:	19.64%	Possible Votes	76	OverVoted Races:	0
Number Elected	1	Total Votes	70	UnderVoted Races:	0

# **Twp Putman Super**

JEANNIE ROWE (D)	43
NO CANDIDATE (NP)	
BARBARA SINCLAIR (IND)	88

Registered Voters:	680	Ballots Cast:	137	Blank Race:	6
Race Turnout Percentage:	20.15%	Possible Votes	137	OverVoted Races:	0
Number Elected	1	Total Votes	131	UnderVoted Races:	0





# **PUTMAN 2**

### **Twp Putman Clerk**

NO CANDIDATE (NP)

WILBUR MCCLAUGHRY (R) 135

### **Race Statistics**

Registered Voters:	680	Ballots Cast:	137	Blank Race:	2
Race Turnout Percentage:	20.15%	Possible Votes	137	OverVoted Races:	0
Number Elected	1	Total Votes	135	UnderVoted Races:	0

### **Twp Putman Assess**

NO CANDIDATE (NP)

NO CANDIDATE (NP)

### **Race Statistics**

Registered Voters:		Ballots Cast:	Blank Race:
Race Turnout Percentage:	%	Possible Votes	OverVoted Races:
Number Elected		Total Votes	UnderVoted Races:

# **Twp Putman Hwy**

ALLAN WOODRUFF (D)	106
NO CANDIDATE (NP)	

### **Race Statistics**

Registered Voters:	680	Ballots Cast:	137	Blank Race:	31
Race Turnout Percentage:	20.15%	Possible Votes	137	OverVoted Races:	0
Number Elected	1	Total Votes	106	UnderVoted Races:	0

# **Twp Putman Trust**

NICHOLE ROWE (D)	71
CHRIS STRONG (D)	73
NOELLE WOODRUFF (D)	79
CAROL J. LOFFTUS (R)	71
JAMES J. PADOWAN (IND)	79

### **Race Statistics**

Registered Voters:	680	Ballots Cast:	137	Blank Race:	8
Race Turnout Percentage:	20.15%	Possible Votes	548	OverVoted Races:	0
Number Elected	4	Total Votes	129	UnderVoted Races:	143

### **Park Putman Twp**

CAROL VLAHOVICH (NP) 115

### **Race Statistics**

Registered Voters:	680	Ballots Cast:	137	Blank Race:	22
Race Turnout Percentage:	20.15%	Possible Votes	137	OverVoted Races:	0
Number Elected	1	Total Votes	115	UnderVoted Races:	0

### Lib Spoon Rvr Full

E. BRUCE STARBUCK (NP) 127

Registered Voters:	680	Ballots Cast:	137	Blank Race:	10
Race Turnout Percentage:	20.15%	Possible Votes	274	OverVoted Races:	0
Number Elected	2	Total Votes	127	UnderVoted Races:	127





# **PUTMAN 2**

### Lib Spoon Rvr 2yr

ALICE KUZNIAR (NP) 123

#### **Race Statistics**

Registered Voters:	680	Ballots Cast:	137	Blank Race:	14
Race Turnout Percentage:	20.15%	Possible Votes	274	OverVoted Races:	0
Number Elected	2	Total Votes	123	UnderVoted Races:	123

### **CUSD 3 Fulton**

Cass Township 6N Ran (NP)

DEBORA DEAKIN (NP)	89
Bernadotte Township (NP)	
DAWN STAMBAUGH (NP)	101
Putman Township 6N R (NP)	
CONNIE DAVIS (NP)	99
Joshua Township 7N R (NP)	
SUE MCCANCE (NP)	102

#### **Race Statistics**

Registered Voters:	646	Ballots Cast:	130	Blank Race:	5
Race Turnout Percentage:	20.12%	Possible Votes	520	OverVoted Races:	0
Number Elected	4	Total Votes	125	UnderVoted Races:	109

### **CUSD 97 Lewistown**

TED MYETICH (NP)	1
SCOTT E. CRIPE (NP)	3
STEVE JOHNSON (NP)	0
TOM SHAFER (NP)	4
DALE SHAEFFER (NP)	4
DIANA HUFF (NP)	5
DAVID LEGRANDE (NP)	0

### **Race Statistics**

Registered Voters:	34	Ballots Cast:	7	Blank Race:	2
Race Turnout Percentage:	20.59%	Possible Votes	28	OverVoted Races:	0
Number Elected	4	Total Votes	5	UnderVoted Races:	3

# CC534 Spoon Rvr 6yr

JOHN LOEBACH (NP)	41
KENT SCHLEICH (NP)	67
JERRY CREMER (NP)	35
GAYLE BLODGETT (NP)	84

### **Race Statistics**

Registered Voters:	680	Ballots Cast:	137	Blank Race:	13
Race Turnout Percentage	: 20.15%	Possible Votes	274	OverVoted Races:	0
Number Elected	2	Total Votes	124	UnderVoted Races:	21

# CC534 Spoon Rvr 2yr

BETTY TAYLOR (NP) 108

### **Race Statistics**

Registered Voters:	680	Ballots Cast:	137	Blank Race:	29
Race Turnout Percentage:	20.15%	Possible Votes	137	OverVoted Races:	0
Number Elected	1	Total Votes	108	UnderVoted Races:	0

161 PUTMAN 2



# **PUTMAN 2**

# **ESR Fulton Schuyler**

SALLY S. BAIR (NP)	96
DELORES POSTIN (NP)	105
FRANCIS WILSON (NP)	65

### **Race Statistics**

Registered Voters:	680	Ballots Cast:	137	Blank Race:	22
Race Turnout Percentage:	20.15%	Possible Votes	411	OverVoted Races:	0
Number Elected	3	Total Votes	115	UnderVoted Races:	79

# **Cnty School Tax**

YES (NP)	52	
NO (NP)	81	

### **Race Statistics**

Registered Voters:	680	Ballots Cast:	137	Blank Race:	4
Race Turnout Percentage:	20.15%	Possible Votes	137	OverVoted Races:	0
Number Elected	1	Total Votes	133	UnderVoted Races:	0



162 PUTMAN 2

# **UNION**

### **V-Avon Presi**

TERRY MINGUS (PRO) 94 JON R. PRAIN (IND) 66

#### **Race Statistics**

Registered Voters:	551	Ballots Cast:	163	Blank Race:	3
Race Turnout Percentage:	29.58%	Possible Votes	163	OverVoted Races:	0
Number Elected	1	Total Votes	160	UnderVoted Races:	0

### **V-Avon Trust**

JUDITH A. BROWN (PRO)	144
EDWIN E. STEVENS (PRO)	100
CHARLES KEITH WAGY (PRO)	98

### **Race Statistics**

Registered Voters:	551	Ballots Cast:	163	Blank Race:	9
Race Turnout Percentage	: 29.58%	Possible Votes	489	OverVoted Races:	0
Number Elected	3	Total Votes	154	UnderVoted Races:	120

### **V-Avon Lib Trust**

NO CANDIDATE (NP)

### **Race Statistics**

Registered Voters:		Ballots Cast:	Blank Race:
Race Turnout Percentage:	%	Possible Votes	OverVoted Races:
Number Elected		Total Votes	UnderVoted Races:

# **Twp Union Super**

DAVID E. PETERSON (R)	150
NO CANDIDATE (NP)	

### **Race Statistics**

Registered Voters:	692	Ballots Cast:	197	Blank Race:	47
Race Turnout Percentage:	28.47%	Possible Votes	197	OverVoted Races:	0
Number Elected	1	Total Votes	150	UnderVoted Races:	0

# **Twp Union Clerk**

NO CANDIDATE (NP)

CINDY ANDERSON (D) 150

### **Race Statistics**

Registered Voters:	692	Ballots Cast:	197	Blank Race:	47
Race Turnout Percentage:	28.47%	Possible Votes	197	OverVoted Races:	0
Number Elected	1	Total Votes	150	UnderVoted Races:	0

# **Twp Union Assess**

NO CANDIDATE (NP)

NO CANDIDATE (NP)

### **Race Statistics**

Registered Voters:		Ballots Cast:	Blank Race:
Race Turnout Percentage:	%	Possible Votes	OverVoted Races:
Number Elected		Total Votes	UnderVoted Races:

163 UNION



# **UNION**

# **Twp Union Hwy**

NO CANDIDATE (NP)

TERRY W. JOHNS (D) 167

#### **Race Statistics**

Registered Voters:	692	Ballots Cast:	197	Blank Race:	30
Race Turnout Percentage:	28.47%	Possible Votes	197	OverVoted Races:	0
Number Elected	1	Total Votes	167	UnderVoted Races:	0

# **Twp Union Trust**

ALICE M. FIDLER (R)	74
DAVID K. LAWSON (R)	129
JIM LOCK (R)	152
KEITH ROHRER (D)	136
REBECCA FRIEDRICH (D)	109

### **Race Statistics**

Registered Voters:	692	Ballots Cast:	197	Blank Race:	4
Race Turnout Percentage:	28.47%	Possible Votes	788	OverVoted Races:	0
Number Elected	4	Total Votes	193	UnderVoted Races:	172

# **CUSD 4 Spoon Rvr**

Fairview Township 8N (NP)

	. , ,	
5	SCOTT W. PERRILLES (NP)	0
(	GARY TOMPKINS (NP)	0
Y	Young Hickory Townsh (NP)	
J	JOHN L. DAVIS III (NP)	0
L	_ANCE TAROCHIONE (NP)	0

### Race Statistics

Registered Voters:		Ballots Cast:	Blank Race:
Race Turnout Percentage:	%	Possible Votes	OverVoted Races:
Number Elected		Total Votes	UnderVoted Races:

# CC518 Sandburg 6yr

JON A. SIBLEY, SR. (NP)	66
LEE E. JOHNSON (NP)	91
MICHAEL T. BAVERY (NP)	83

### **Race Statistics**

Registered Voters:	692	Ballots Cast:	197	Blank Race:	66
Race Turnout Percentage:	28.47 %	Possible Votes	394	OverVoted Races:	0
Number Elected	2	Total Votes	131	UnderVoted Races:	22

# CC518 Sandburg 4yr

SANDRA L. WOOD (NP) 134

Registered Voters:	692	Ballots Cast:	197	Blank Race:	63
Race Turnout Percentage:	28.47%	Possible Votes	197	OverVoted Races:	0
Number Elected	1	Total Votes	134	UnderVoted Races:	0





# **UNION**

# **ESR Fulton Schuyler**

SALLY S. BAIR (NP)	119
DELORES POSTIN (NP)	147
FRANCIS WILSON (NP)	87

### **Race Statistics**

Registered Voters:	692	Ballots Cast:	197	Blank Race:	37
Race Turnout Percentage:	28.47%	Possible Votes	591	OverVoted Races:	0
Number Elected	3	Total Votes	160	UnderVoted Races:	127

# **Cnty School Tax**

YES (NP)	81
NO (NP)	107

### **Race Statistics**

Registered Voters:	692	Ballots Cast:	197	Blank Race:	9
Race Turnout Percentage:	28.47%	Possible Votes	197	OverVoted Races:	0
Number Elected	1	Total Votes	188	UnderVoted Races:	0



165 UNION

### **VERMONT 1**

### **V-Vermont Pres**

NO CANDIDATE (NP)

JOSHUA MERCER (PEO) 114

**Race Statistics** 

334 Ballots Cast: 130 Registered Voters: Blank Race: 16 Race Turnout Percentage: 38.92% Possible Votes 130 OverVoted Races: 0 Number Elected **Total Votes** 114 UnderVoted Races: 0

V-Vermont Clerk

MAUREEN GREENE (CIT) 111
NO CANDIDATE (NP)

**Race Statistics** 

Registered Voters: 334 Ballots Cast: 130 Blank Race: 19 Race Turnout Percentage: 38.92% Possible Votes 130 OverVoted Races: 0 Number Elected **Total Votes** 111 UnderVoted Races: 0

**V-Vermont Trust** 

HURLEY CROSSMAN (CIT) 104
ROBERTA LYNN SPENCER (CIT) 100
ROBERT GREENE (CIT) 91
NO CANDIDATE (NP)

**Race Statistics** 

Registered Voters: 334 Ballots Cast: 130 Blank Race: 9 Race Turnout Percentage: 38.92% 390 0 Possible Votes OverVoted Races: Number Elected **Total Votes** 121 UnderVoted Races: 68

V-Vermont Lib Trust

MARDEEN SNOWDEN (NP) 112 RHEANI SNOWDEN (NP) 90

**Race Statistics** 

Registered Voters:334Ballots Cast:130Blank Race:11Race Turnout Percentage:38.92 %Possible Votes260OverVoted Races:0Number Elected2Total Votes119UnderVoted Races:36

**Twp Vermont Super** 

RENNE CRABTREE (D) 133 NO CANDIDATE (NP)

**Race Statistics** 

380 Ballots Cast: Registered Voters: 155 Blank Race: 22 Race Turnout Percentage: 40.79% Possible Votes 155 OverVoted Races: 0 Number Elected **Total Votes** 133 UnderVoted Races: 0

**Twp Vermont Clerk** 

Write-in (NP) 13

Race Statistics

Registered Voters: 380 Ballots Cast: 155 Blank Race: 142 Race Turnout Percentage: 40.79% Possible Votes 155 OverVoted Races: 0 Number Elected **Total Votes** 13 UnderVoted Races: 0





# **VERMONT 1**

### **Twp Vermont Assess**

JUDY A. WILSON (D) 128 NO CANDIDATE (NP)

#### **Race Statistics**

Registered Voters:	380	Ballots Cast:	155	Blank Race:	27
Race Turnout Percentage:	40.79%	Possible Votes	155	OverVoted Races:	0
Number Elected	1	Total Votes	128	UnderVoted Races:	0

# **Twp Vermont Hwy**

ROBERT E VAUGHN JR (D) 123 ROBERT A YOUNG JR (R) 29

### **Race Statistics**

Registered Voters:	380	Ballots Cast:	155	Blank Race:	3
Race Turnout Percentage:	40.79%	Possible Votes	155	OverVoted Races:	0
Number Elected	1	Total Votes	152	UnderVoted Races:	0

# **Twp Vermont Trust**

JAMES R. CASSIDY (D)	110
JOHN L. HAWKINS (D)	104
DONALD E. BAIR (R)	115
VERNON C THOMSON JR (R)	107

### **Race Statistics**

Registered Voters:	380	Ballots Cast:	155	Blank Race:	15
Race Turnout Percentage:	40.79%	Possible Votes	620	OverVoted Races:	0
Number Elected	4	Total Votes	140	UnderVoted Races:	124

### CUSD 2 VIT

Vermont Township 4N (NP)

BOB COULTER (NP)	114
Farmers Township 5N (NP)	
LARRY E. PAYNE (NP)	107
Pleasant Township 4N (NP)	
ROBERT LASCELLES (NP)	105

#### **Race Statistics**

Registered Voters:	376	Ballots Cast:	155	Blank Race:	25
Race Turnout Percentage:	41.22%	Possible Votes	465	OverVoted Races:	0
Number Elected	3	Total Votes	130	UnderVoted Races:	64

# **CUSD 5 Industry D1**

DISTRICT 1 (NP)

BRAD ESKRIDGE (NP)	0
CHRIS WOODSIDE (NP)	0

Registered Voters:		Ballots Cast:	Blank Race:
Race Turnout Percentage:	%	Possible Votes	OverVoted Races:
Number Elected		Total Votes	UnderVoted Races:





### **VERMONT 1**

### CC534 Spoon Rvr 6yr

JOHN LOEBACH (NP)	39
KENT SCHLEICH (NP)	53
JERRY CREMER (NP)	55
GAYLE BLODGETT (NP)	62

#### **Race Statistics**

Registered Voters:	380	Ballots Cast:	155	Blank Race:	42
Race Turnout Percentage:	40.79%	Possible Votes	310	OverVoted Races:	0
Number Elected	2	Total Votes	113	UnderVoted Races:	17

### CC534 Spoon Rvr 2yr

BETTY TAYLOR (NP) 103

#### **Race Statistics**

Registered Voters:	380	Ballots Cast:	155	Blank Race:	52
Race Turnout Percentage:	40.79%	Possible Votes	155	OverVoted Races:	0
Number Elected	1	Total Votes	103	UnderVoted Races:	0

# **ESR Fulton Schuyler**

SALLY S. BAIR (NP)	106
DELORES POSTIN (NP)	90
FRANCIS WILSON (NP)	83

#### **Race Statistics**

Registered Voters:	376	Ballots Cast:	155	Blank Race:	39
Race Turnout Percentage:	41.22%	Possible Votes	465	OverVoted Races:	0
Number Elected	3	Total Votes	116	UnderVoted Races:	69

### ESR 6yr Han McDon

MERLIN REDENIUS (NP)	0
GERALD WHITE (NP)	0

#### **Race Statistics**

Registered Voters: Ballots Cast: Blank Race:
Race Turnout Percentage: % Possible Votes OverVoted Races:
Number Elected Total Votes UnderVoted Races:

### ESR 2yr Han McDon

NO CANDIDATE (NP)

### **Race Statistics**

Registered Voters:		Ballots Cast:	Blank Race:
Race Turnout Percentage:	%	Possible Votes	OverVoted Races:
Number Elected		Total Votes	UnderVoted Races:

# **Cnty School Tax**

YES (NP)	71
NO (NP)	72

Registered Voters:	380	Ballots Cast:	155	Blank Race:	12
Race Turnout Percentage:	40.79%	Possible Votes	155	OverVoted Races:	0
Number Elected	1	Total Votes	143	UnderVoted Races:	0





# **VERMONT 2**

### **V-Vermont Pres**

NO	CANDIDATE (	(NP)

JOSHUA MERCER (PEO) 61

#### **Race Statistics**

Registered Voters:	141	Ballots Cast:	65	Blank Race:	4
Race Turnout Percentage:	46.10%	Possible Votes	65	OverVoted Races:	0
Number Elected	1	Total Votes	61	UnderVoted Races:	0

### **V-Vermont Clerk**

MAUREEN GREENE (CIT) 54
NO CANDIDATE (NP)

#### **Race Statistics**

Registered Voters:	141	Ballots Cast:	65	Blank Race:	11
Race Turnout Percentage:	46.10%	Possible Votes	65	OverVoted Races:	0
Number Elected	1	Total Votes	54	UnderVoted Races:	0

### **V-Vermont Trust**

HURLEY CROSSMAN (CIT)	50
ROBERTA LYNN SPENCER (CIT)	53
ROBERT GREENE (CIT)	44
NO CANDIDATE (NP)	

### **Race Statistics**

Registered Voters:	141	Ballots Cast:	65	Blank Race:	2
Race Turnout Percentage:	46.10%	Possible Votes	195	OverVoted Races:	0
Number Elected	3	Total Votes	63	UnderVoted Races:	42

### **V-Vermont Lib Trust**

MARDEEN SNOWDEN (NP)	58
RHEANI SNOWDEN (NP)	55

### **Race Statistics**

Registered Voters:	141	Ballots Cast:	65	Blank Race:	4
Race Turnout Percentage:	46.10%	Possible Votes	130	OverVoted Races:	0
Number Elected	2	Total Votes	61	UnderVoted Races:	9

# **Twp Vermont Super**

RENNE CRABTREE (D)	82
NO CANDIDATE (NP)	

### **Race Statistics**

Registered Voters:	202	Ballots Cast:	104	Blank Race:	22
Race Turnout Percentage:	51.49%	Possible Votes	104	OverVoted Races:	0
Number Elected	1	Total Votes	82	UnderVoted Races:	0

# **Twp Vermont Clerk**

Write-in (NP) 5

Registered Voters:	202	Ballots Cast:	104	Blank Race:	99
Race Turnout Percentage:	51.49%	Possible Votes	104	OverVoted Races:	0
Number Elected	1	Total Votes	5	UnderVoted Races:	0





# **VERMONT 2**

### **Twp Vermont Assess**

JUDY A. WILSON (D) 89 NO CANDIDATE (NP)

#### **Race Statistics**

Registered Voters:	202	Ballots Cast:	104	Blank Race:	15
Race Turnout Percentage:	51.49%	Possible Votes	104	OverVoted Races:	0
Number Elected	1	Total Votes	89	UnderVoted Races:	0

# **Twp Vermont Hwy**

ROBERT E VAUGHN JR (D) 84 ROBERT A YOUNG JR (R) 20

### **Race Statistics**

Registered Voters:	202	Ballots Cast:	104	Blank Race:	0
Race Turnout Percentage:	51.49%	Possible Votes	104	OverVoted Races:	0
Number Elected	1	Total Votes	104	UnderVoted Races:	0

# **Twp Vermont Trust**

JAMES R. CASSIDY (D)	78
JOHN L. HAWKINS (D)	79
DONALD E. BAIR (R)	91
VERNON C THOMSON JR (R)	83

### **Race Statistics**

Registered Voters:	202	Ballots Cast:	104	Blank Race:	2
Race Turnout Percentage:	51.49%	Possible Votes	416	OverVoted Races:	0
Number Elected	4	Total Votes	102	UnderVoted Races:	77

### CUSD 2 VIT

Vermont Township 4N (NP)

BOB COULTER (NP)	75
Farmers Township 5N (NP)	
LARRY E. PAYNE (NP)	73
Pleasant Township 4N (NP)	
ROBERT LASCELLES (NP)	76

#### **Race Statistics**

Registered Voters:	202	Ballots Cast:	104	Blank Race:	14
Race Turnout Percentage:	51.49%	Possible Votes	312	OverVoted Races:	0
Number Elected	3	Total Votes	90	UnderVoted Races:	46

# **CUSD 5 Industry D1**

DISTRICT 1 (NP)

BRAD ESKRIDGE (NP)	0
CHRIS WOODSIDE (NP)	0

Registered Voters:		Ballots Cast:	Blank Race:
Race Turnout Percentage:	%	Possible Votes	OverVoted Races:
Number Elected		Total Votes	UnderVoted Races:





### **VERMONT 2**

CC534 Spoon Ry	vr 6'	vr
----------------	-------	----

JOHN LOEBACH (NP)	27
KENT SCHLEICH (NP)	37
JERRY CREMER (NP)	44
GAYLE BLODGETT (NP)	45

#### **Race Statistics**

Registered Voters:	202	Ballots Cast:	104	Blank Race:	23
Race Turnout Percentage:	51.49%	Possible Votes	208	OverVoted Races:	0
Number Elected	2	Total Votes	81	UnderVoted Races:	9

### CC534 Spoon Rvr 2yr

BETTY TAYLOR (NP) 78

#### **Race Statistics**

Registered Voters:	202	Ballots Cast:	104	Blank Race:	26
Race Turnout Percentage:	51.49%	Possible Votes	104	OverVoted Races:	0
Number Elected	1	Total Votes	78	UnderVoted Races:	0

# **ESR Fulton Schuyler**

SALLY S. BAIR (NP)	82
DELORES POSTIN (NP)	67
FRANCIS WILSON (NP)	66

#### **Race Statistics**

Registered Voters:	202	Ballots Cast:	104	Blank Race:	14
Race Turnout Percentage:	51.49%	Possible Votes	312	OverVoted Races:	0
Number Elected	3	Total Votes	90	UnderVoted Races:	55

### ESR 6yr Han McDon

MERLIN REDI	ENIUS (NP)	0
<b>GERALD WHI</b>	TE (NP)	0

### **Race Statistics**

Registered Voters:
Race Turnout Percentage:

Number Elected

Ballots Cast:

Blank Race:

OverVoted Races:

UnderVoted Races:

### ESR 2yr Han McDon

NO CANDIDATE (NP)

### **Race Statistics**

Registered Voters:		Ballots Cast:	Blank Race:
Race Turnout Percentage:	%	Possible Votes	OverVoted Races:
Number Elected		Total Votes	UnderVoted Races:

# **Cnty School Tax**

YES (NP)	59
NO (NP)	42

Registered Voters:	202	Ballots Cast:	104	Blank Race:	3
Race Turnout Percentage:	51.49%	Possible Votes	104	OverVoted Races:	0
Number Elected	1	Total Votes	101	UnderVoted Races:	0





# **VERMONT 3**

١	<b>/_</b> 1	Га	h	ما	Grv	Pr	20
v	_				LJI V		_

KEITH KROHE (CIT) 28 NO CANDIDATE (NP)

#### **Race Statistics**

Registered Voters:	73	Ballots Cast:	31	Blank Race:	3
Race Turnout Percentage:	42.47%	Possible Votes	31	OverVoted Races:	0
Number Elected	1	Total Votes	28	UnderVoted Races:	0

### **V-Table Grv Trust**

JEFFREY HILLYER (CIT)	15
PHILLIP RICHMOND (CIT)	15
JAMIE WHITE (CIT)	11
NICHOLAS FRANCE (PEO)	21
STACEY STEELE (PEO)	12
ROBIN HOLLENBACK (PEO)	11

### **Race Statistics**

Registered Voters:	73	Ballots Cast:	31	Blank Race:	0
Race Turnout Percentage:	42.47%	Possible Votes	93	OverVoted Races:	0
Number Elected	3	Total Votes	31	UnderVoted Races:	8

# **Twp Vermont Super**

RENNE CRABTREE (D)	31
NO CANDIDATE (NP)	

### **Race Statistics**

Registered Voters:	115	Ballots Cast:	47	Blank Race:	16
Race Turnout Percentage:	40.87%	Possible Votes	47	OverVoted Races:	0
Number Elected	1	Total Votes	31	UnderVoted Races:	0

# **Twp Vermont Clerk**

Write-in (NP) 3

### **Race Statistics**

Registered Voters:	115	Ballots Cast:	47	Blank Race:	44
Race Turnout Percentage:	40.87%	Possible Votes	47	OverVoted Races:	0
Number Elected	1	Total Votes	3	UnderVoted Races:	0

# **Twp Vermont Assess**

JUDY /	A. WILSON (D)	34
NO CA	NDIDATE (NP)	

### **Race Statistics**

Registered Voters:	115	Ballots Cast:	47	Blank Race:	13
Race Turnout Percentage:	40.87%	Possible Votes	47	OverVoted Races:	0
Number Elected	1	Total Votes	34	UnderVoted Races:	0

# **Twp Vermont Hwy**

ROBERT E VAUGHN JR (D)	40
ROBERT A YOUNG JR (R)	6

Registered Voters:	115	Ballots Cast:	47	Blank Race:	1
Race Turnout Percentage:	40.87%	Possible Votes	47	OverVoted Races:	0
Number Elected	1	Total Votes	46	UnderVoted Races:	0





# **VERMONT 3**

I WD VCIIIOIIL IIUSI	<b>Twp</b>	Ve	rmc	nt '	Trust
----------------------	------------	----	-----	------	-------

JAMES R. CASSIDY (D)	35
JOHN L. HAWKINS (D)	22
DONALD E. BAIR (R)	37
VERNON C THOMSON JR (R)	38

#### **Race Statistics**

Registered Voters:	115	Ballots Cast:	47	Blank Race:	1
Race Turnout Percentage:	40.87%	Possible Votes	188	OverVoted Races:	0
Number Elected	4	Total Votes	46	UnderVoted Races:	52

### CUSD 2 VIT

Vermont Township 4N (NP)

BOB COULTER (NP)	29
Farmers Township 5N (NP)	
LARRY E. PAYNE (NP)	30
Pleasant Township 4N (NP)	
ROBERT LASCELLES (NP)	33

### **Race Statistics**

Registered Voters:	115	Ballots Cast:	47	Blank Race:	4
Race Turnout Percentage:	40.87%	Possible Votes	141	OverVoted Races:	0
Number Elected	3	Total Votes	43	UnderVoted Races:	37

# CC534 Spoon Rvr 6yr

JOHN LOEBACH (NP)	7
KENT SCHLEICH (NP)	15
JERRY CREMER (NP)	13
GAYLE BLODGETT (NP)	13

### **Race Statistics**

Registered Voters:	115	Ballots Cast:	47	Blank Race:	16
Race Turnout Percentage:	40.87%	Possible Votes	94	OverVoted Races:	0
Number Elected	2	Total Votes	31	UnderVoted Races:	14

# CC534 Spoon Rvr 2yr

BETTY TAYLOR (NP) 25

### **Race Statistics**

Registered Voters:	115	Ballots Cast:	47	Blank Race:	22
Race Turnout Percentage:	40.87%	Possible Votes	47	OverVoted Races:	0
Number Elected	1	Total Votes	25	UnderVoted Races:	0

# **ESR Fulton Schuyler**

SALLY S. BAIR (NP)	26
DELORES POSTIN (NP)	25
FRANCIS WILSON (NP)	15

Registered Voters:	115	Ballots Cast:	47	Blank Race:	16
Race Turnout Percentage:	40.87%	Possible Votes	141	OverVoted Races:	0
Number Elected	3	Total Votes	31	UnderVoted Races:	27





# **VERMONT 3**

# **Cnty School Tax**

YES (NP) 15 NO (NP) 28

### **Race Statistics**

Registered Voters:	115	Ballots Cast:	47	Blank Race:	4
Race Turnout Percentage:	40.87%	Possible Votes	47	OverVoted Races:	0
Number Elected	1	Total Votes	43	UnderVoted Races:	0



174 VERMONT 3

# WATERFORD

### **Twp Waterfrd Super**

NO	CANDIDATE	E (NP)
----	-----------	--------

CINDY ARNETT (R) 61

### **Race Statistics**

Registered Voters:	142	Ballots Cast:	75	Blank Race:	14
Race Turnout Percentage:	52.82%	Possible Votes	75	OverVoted Races:	0
Number Elected	1	Total Votes	61	UnderVoted Races:	0

# **Twp Waterfrd Clerk**

PENNY SMITH (D) 64 NO CANDIDATE (NP)

#### **Race Statistics**

Registered Voters:	142	Ballots Cast:	75	Blank Race:	11
Race Turnout Percentage:	52.82%	Possible Votes	75	OverVoted Races:	0
Number Elected	1	Total Votes	64	UnderVoted Races:	0

# **Twp Waterfrd Hwy**

HAROLD SHEETS (D) 62 NO CANDIDATE (NP)

### **Race Statistics**

Registered Voters:	142	Ballots Cast:	75	Blank Race:	13
Race Turnout Percentage:	52.82%	Possible Votes	75	OverVoted Races:	0
Number Elected	1	Total Votes	62	UnderVoted Races:	0

# **Twp Waterfrd Trust**

JASON BARCLAY (D)	46
LINDA SHEETS (D)	47
MATTHEW STAHL (D)	47
CARL POWELL (D)	50
NO CANDIDATE (NP)	

### Race Statistics

Registered Voters:	142	Ballots Cast:	75	Blank Race:	9
Race Turnout Percentage:	52.82%	Possible Votes	300	OverVoted Races:	0
Number Elected	4	Total Votes	66	UnderVoted Races:	74

### MTA Dist 5

SAM SWICKARD (D) 64

### **Race Statistics**

Registered Voters:	142	Ballots Cast:	75	Blank Race:	11
Race Turnout Percentage:	52.82%	Possible Votes	75	OverVoted Races:	0
Number Elected	1	Total Votes	64	UnderVoted Races:	0

### **Lib Lewistown**

CHRIS HAGIE (NP) 56

Registered Voters:	142	Ballots Cast:	75	Blank Race:	19
Race Turnout Percentage:	52.82%	Possible Votes	150	OverVoted Races:	0
Number Elected	2	Total Votes	56	UnderVoted Races:	56





# WATERFORD

### **CUSD 97 Lewistown**

TED MYETICH (NP)	32
SCOTT E. CRIPE (NP)	36
STEVE JOHNSON (NP)	27
TOM SHAFER (NP)	42
DALE SHAEFFER (NP)	40
DIANA HUFF (NP)	45
DAVID LEGRANDE (NP)	16

#### **Race Statistics**

Registered Voters:	142	Ballots Cast:	75	Blank Race:	5
Race Turnout Percentage:	52.82%	Possible Votes	300	OverVoted Races:	0
Number Elected	4	Total Votes	70	UnderVoted Races:	42

# CC534 Spoon Rvr 6yr

JOHN LOEBACH (NP)	11
KENT SCHLEICH (NP)	34
JERRY CREMER (NP)	19
GAYLE BLODGETT (NP)	31

### **Race Statistics**

Registered Voters:	142	Ballots Cast:	75	Blank Race:	25
Race Turnout Percentage:	52.82%	Possible Votes	150	OverVoted Races:	0
Number Elected	2	Total Votes	50	UnderVoted Races:	5

# CC534 Spoon Rvr 2yr

BETTY TAYLOR (NP) 51

### **Race Statistics**

Registered Voters:	142	Ballots Cast:	75	Blank Race:	24
Race Turnout Percentage:	52.82%	Possible Votes	75	OverVoted Races:	0
Number Elected	1	Total Votes	51	UnderVoted Races:	0

# **ESR Fulton Schuyler**

SALLY S. BAIR (NP)	39
DELORES POSTIN (NP)	53
FRANCIS WILSON (NP)	27

### **Race Statistics**

Registered Voters:	142	Ballots Cast:	75	Blank Race:	18
Race Turnout Percentage:	52.82%	Possible Votes	225	OverVoted Races:	0
Number Elected	3	Total Votes	57	UnderVoted Races:	52

# **Cnty School Tax**

YES (NP)	35
NO (NP)	35

Registered Voters:	142	Ballots Cast:	75	Blank Race:	5
Race Turnout Percentage:	52.82%	Possible Votes	75	OverVoted Races:	0
Number Elected	1	Total Votes	70	UnderVoted Races:	0





# **WATERFORD**

# **Twp Waterfrd Liquor**

YES (NP) 15 NO (NP) 60

### **Race Statistics**

Registered Voters:	142	Ballots Cast:	75	Blank Race:	0
Race Turnout Percentage:	52.82%	Possible Votes	75	OverVoted Races:	0
Number Elected	1	Total Votes	75	UnderVoted Races:	0



177 WATERFORD

# WOODLAND

qwT	Wo	odInd	Super
6		•	O G P O I

JUDY WINDSOR (D) 131 NO CANDIDATE (NP)

### **Race Statistics**

Registered Voters:	311	Ballots Cast:	140	Blank Race:	9
Race Turnout Percentage:	45.02%	Possible Votes	140	OverVoted Races:	0
Number Elected	1	Total Votes	131	UnderVoted Races:	0

# **Twp WoodInd Clerk**

NO CANDIDATE (NP)

NORMA J. ONION (R) 126

#### **Race Statistics**

Registered Voters:	311	Ballots Cast:	140	Blank Race:	14
Race Turnout Percentage:	45.02%	Possible Votes	140	OverVoted Races:	0
Number Elected	1	Total Votes	126	UnderVoted Races:	0

# **Twp WoodInd Hwy**

RAY ADKINS (D)	61
NO CANDIDATE (NP)	
ROSCO DANNER (IND)	76

### **Race Statistics**

Registered Voters:	311	Ballots Cast:	140	Blank Race:	3
Race Turnout Percentage:	45.02%	Possible Votes	140	OverVoted Races:	0
Number Elected	1	Total Votes	137	UnderVoted Races:	0

# **Twp WoodInd Trust**

MARSHA ADKINS (D)	65
GWENDOLYN PALMER (D)	63
OPALENE STAMBAUGH (D)	107
WILLIAM BROCKLEY (R)	82
FRED CARLTON (R)	54
RUSSELL PRATHER (R)	111

#### **Race Statistics**

Registered Voters:	311	Ballots Cast:	140	Blank Race:	0
Race Turnout Percentage:	45.02%	Possible Votes	560	OverVoted Races:	0
Number Elected	4	Total Votes	140	UnderVoted Races:	78

### MTA Dist 5

SAM SWICKARD (D) 119

### **Race Statistics**

Registered Voters:	311	Ballots Cast:	140	Blank Race:	21
Race Turnout Percentage:	45.02%	Possible Votes	140	OverVoted Races:	0
Number Elected	1	Total Votes	119	UnderVoted Races:	0

### Lib Astoria Full

EMILY MILLER (NP)	104
TAMMY PETERMAN (NP)	84

#### **Race Statistics**

Registered Voters:	308	Ballots Cast:	137	Blank Race:	12
Race Turnout Percentage:	44.48%	Possible Votes	274	OverVoted Races:	0
Number Elected	2	Total Votes	125	UnderVoted Races:	62



178 WOODLAND

# **WOODLAND**

# Lib Astoria 4yr

BARBARA MILLER (NP)	109
ROSEMARY PERDEW (NP)	85

#### **Race Statistics**

Registered Voters:	308	Ballots Cast:	137	Blank Race:	9
Race Turnout Percentage:	44.48%	Possible Votes	274	OverVoted Races:	0
Number Elected	2	Total Votes	128	UnderVoted Races:	62

### **Lib Lewistown**

CHRIS HAGIE (NP) 3

### **Race Statistics**

Registered Voters:	3	Ballots Cast:	3	Blank Race:	0
Race Turnout Percentage:	: 100.00%	Possible Votes	6	OverVoted Races:	0
Number Elected	2	Total Votes	3	UnderVoted Races:	3

### **CUSD 1 Astoria**

Woodland Township 3N (NP)

. ,	
CHRIS SHAW (NP)	104
ROBERT BLICKENSTAFF (NP)	97
Astoria Township 3N (NP)	
PETER EGLETON (NP)	77
R. DEAN SOUTHERD (NP)	68
JENNIFER BRINEY (NP)	78
Pleasant Township 4N (NP)	
ROBIN J. DUNBAR (NP)	66

### **Race Statistics**

Registered Voters:	308	Ballots Cast:	137	Blank Race:	1
Race Turnout Percentage:	44.48%	Possible Votes	548	OverVoted Races:	0
Number Elected	4	Total Votes	136	UnderVoted Races:	54

### **CUSD 97 Lewistown**

TED MYETICH (NP)	2
SCOTT E. CRIPE (NP)	3
STEVE JOHNSON (NP)	2
TOM SHAFER (NP)	1
DALE SHAEFFER (NP)	0
DIANA HUFF (NP)	3
DAVID LEGRANDE (NP)	1

### **Race Statistics**

Registered Voters:	3	Ballots Cast:	3	Blank Race:	0
Race Turnout Percentage	: 100.00%	Possible Votes	12	OverVoted Races:	0
Number Elected	4	Total Votes	3	UnderVoted Races:	0

# CC534 Spoon Rvr 6yr

JOHN LOEBACH (NP)	38
KENT SCHLEICH (NP)	63
JERRY CREMER (NP)	42
GAYLE BLODGETT (NP)	57

Registered Voters:	311	Ballots Cast:	140	Blank Race:	31
Race Turnout Percentage:	45.02%	Possible Votes	280	OverVoted Races:	0
Number Elected	2	Total Votes	109	UnderVoted Races:	18





# **WOODLAND**

# CC534 Spoon Rvr 2yr

BETTY TAYLOR (NP) 117

#### **Race Statistics**

Registered Voters:	311	Ballots Cast:	140	Blank Race:	23
Race Turnout Percentage:	45.02%	Possible Votes	140	OverVoted Races:	0
Number Elected	1	Total Votes	117	UnderVoted Races:	0

# **ESR Fulton Schuyler**

SALLY S. BAIR (NP)	115
DELORES POSTIN (NP)	81
FRANCIS WILSON (NP)	70

### **Race Statistics**

Registered Voters:	311	Ballots Cast:	140	Blank Race:	17
Race Turnout Percentage:	45.02%	Possible Votes	420	OverVoted Races:	0
Number Elected	3	Total Votes	123	UnderVoted Races:	103

# **Cnty School Tax**

YES (NP)	60
NO (NP)	76

### **Race Statistics**

Registered Voters:	311	Ballots Cast:	140	Blank Race:	4
Race Turnout Percentage:	45.02%	Possible Votes	140	OverVoted Races:	0
Number Elected	1	Total Votes	136	UnderVoted Races:	0



180 WOODLAND

# YOUNG HICKORY

### **V-London Mills Pres**

RUSSELL CRAVER (CIT) 41

#### **Race Statistics**

Registered Voters:	262	Ballots Cast:	46	Blank Race:	5
Race Turnout Percentage:	17.56%	Possible Votes	46	OverVoted Races:	0
Number Elected	1	Total Votes	41	UnderVoted Races:	0

### **V-London Mills Clerk**

REBECCA M. COX (CIT) 40

### **Race Statistics**

Registered Voters:	262	Ballots Cast:	46	Blank Race:	6
Race Turnout Percentage:	17.56%	Possible Votes	46	OverVoted Races:	0
Number Elected	1	Total Votes	40	UnderVoted Races:	0

### V-Lndn MI Trust 4yr

RODNEY E. WILLIAMS (CIT)	32
LARRY SCHATZ (CIT)	33
BUDDY PAYNE (CIT)	26

### **Race Statistics**

Registered Voters:	262	Ballots Cast:	46	Blank Race:	7
Race Turnout Percentage:	17.56%	Possible Votes	138	OverVoted Races:	0
Number Elected	3	Total Votes	39	UnderVoted Races:	26

### V-Lndn MI Trust 2yr

KEVIN ANDERSON (CIT) 34

#### **Race Statistics**

Registered Voters:	262	Ballots Cast:	46	Blank Race:	12
Race Turnout Percentage:	17.56%	Possible Votes	46	OverVoted Races:	0
Number Elected	1	Total Votes	34	UnderVoted Races:	0

# **Twp Yng Hcky Super**

NO CANDIDATE (NP)

SANDRA CRAVER (D) 75

### **Race Statistics**

Registered Voters:	441	Ballots Cast:	86	Blank Race:	11
Race Turnout Percentage:	19.50%	Possible Votes	86	OverVoted Races:	0
Number Elected	1	Total Votes	75	UnderVoted Races:	0

# **Twp Yng Hcky Clerk**

NO CANDIDATE (NP)

KATHERINE BUTLER (D) 69

### **Race Statistics**

Registered Voters:	441	Ballots Cast:	86	Blank Race:	17
Race Turnout Percentage:	19.50%	Possible Votes	86	OverVoted Races:	0
Number Elected	1	Total Votes	69	UnderVoted Races:	0



181 YOUNG HICKORY

# YOUNG HICKORY

### **Twp Yng Hcky Hwy**

RANDY BURKIETT (R) 61 NO CANDIDATE (NP)

### **Race Statistics**

Registered Voters:	441	Ballots Cast:	86	Blank Race:	25
Race Turnout Percentage:	19.50%	Possible Votes	86	OverVoted Races:	0
Number Elected	1	Total Votes	61	UnderVoted Races:	0

# **Twp Yng Hcky Trust**

PAUL NICK MARINICH (R)	59
ADRIENNE MARINICH (D)	65
VIOLET KAY WENGER (D)	52
GEORGE F. CRAVER (D)	67
LARRY WENGER (D)	43

### **Race Statistics**

Registered Voters:	441	Ballots Cast:	86	Blank Race:	0
Race Turnout Percentage:	19.50%	Possible Votes	344	OverVoted Races:	0
Number Elected	4	Total Votes	86	UnderVoted Races:	58

### MTA Dist 1

No Candidate (NP)

### **Race Statistics**

Registered Voters:		Ballots Cast:	Blank Race:
Race Turnout Percentage:	%	Possible Votes	OverVoted Races:
Number Elected		Total Votes	UnderVoted Races:

### **Park Valley**

JOHN OLSON (NP) 14

### **Race Statistics**

Registered Voters:	93	Ballots Cast:	16	Blank Race:	2
Race Turnout Percentage:	17.20%	Possible Votes	16	OverVoted Races:	0
Number Elected	1	Total Votes	14	UnderVoted Races:	0

### **CUSD 4 Spoon Rvr**

Fairview Township 8N (NP)

SCOTT W. PERRILLES (NP)	39
GARY TOMPKINS (NP)	46
Young Hickory Townsh (NP)	
JOHN L. DAVIS III (NP)	44
LANCE TAROCHIONE (NP)	58

### **Race Statistics**

Registered Voters:	441	Ballots Cast:	86	Blank Race:	7
Race Turnout Percentage:	19.50%	Possible Votes	258	OverVoted Races:	0
Number Elected	3	Total Votes	79	UnderVoted Races:	50



182 YOUNG HICKORY

# YOUNG HICKORY

# CC534 Spoon Rvr 6yr

JOHN LOEBACH (NP)	19
KENT SCHLEICH (NP)	47
JERRY CREMER (NP)	23
GAYLE BLODGETT (NP)	32

#### **Race Statistics**

Registered Voters:	441	Ballots Cast:	86	Blank Race:	17
Race Turnout Percentage:	19.50%	Possible Votes	172	OverVoted Races:	0
Number Elected	2	Total Votes	69	UnderVoted Races:	17

# CC534 Spoon Rvr 2yr

BETTY TAYLOR (NP) 62

### **Race Statistics**

Registered Voters:	441	Ballots Cast:	86	Blank Race:	24
Race Turnout Percentage:	19.50%	Possible Votes	86	OverVoted Races:	0
Number Elected	1	Total Votes	62	UnderVoted Races:	0

# **ESR Fulton Schuyler**

SALLY S. BAIR (NP)	39
DELORES POSTIN (NP)	64
FRANCIS WILSON (NP)	31

#### **Race Statistics**

Registered Voters:	441	Ballots Cast:	86	Blank Race:	16
Race Turnout Percentage:	19.50%	Possible Votes	258	OverVoted Races:	0
Number Elected	3	Total Votes	70	UnderVoted Races:	76

# **Cnty School Tax**

YES (NP)	50
NO (NP)	33

### **Race Statistics**

Registered Voters:	441	Ballots Cast:	86	Blank Race:	3
Race Turnout Percentage:	19.50%	Possible Votes	86	OverVoted Races:	0
Number Elected	1	Total Votes	83	UnderVoted Races:	0



183 YOUNG HICKORY