Fulton County Illinois



General Election November 2, 2010

James Nelson County Clerk and Recorder

Fulton County Illinois Precinct Summary - November 2, 2010

CANTON 1

CONST AMENDMENT

YES (NP)	123
NO (NP)	77

Race Statistics

Registered Voters:	535	Ballots Cast:	220	Blank Race:	20
Race Turnout Percentage:	41.12%	Possible Votes	220	OverVoted Races:	0
Number Elected	1	Total Votes	200	UnderVoted Races:	0

US SENATOR

MARK KIRK (R)	99
ALEXI GIANNOULIAS (D)	91
LeALAN JONES (G)	24
MIKE LABNO (LIB)	2
Write-in (NP)	0

Race Statistics

Registered Voters:	548	Ballots Cast:	221	Blank Race:	5
Race Turnout Percentage:	40.33%	Possible Votes	221	OverVoted Races:	0
Number Elected	1	Total Votes	216	UnderVoted Races:	0

US SENATOR - UNEX

MARK KIRK (R)	93
ALEXI GIANNOULIAS (D)	91
LeALAN JONES (G)	21
MIKE LABNO (LIB)	3
Write-in (NP)	0

Registered Voters:	548	Ballots Cast:	221	Blank Race:	13
Race Turnout Percentage:	40.33%	Possible Votes	221	OverVoted Races:	0
Number Elected	1	Total Votes	208	UnderVoted Races:	0





CANTON 1

GOV/LT GOVERNOR

BRADY/PLUMMER (R)	104
QUINN/SIMON (D)	86
WHITNEY/CRAWFORD (G)	12
GREEN/RUTLEDGE (LIB)	1
COHEN/SWILLEY (IND)	9
Write-in (NP)	1

Race Statistics

Registered Voters:	535	Ballots Cast:	220	Blank Race:	5
Race Turnout Percentage:	41.12%	Possible Votes	220	OverVoted Races:	2
Number Elected	1	Total Votes	215	UnderVoted Races:	0

ATTORNEY GENERAL

STEVE KIM (R)	56
LISA MADIGAN (D)	146
DAVID F. BLACK (G)	11
BILL MALAN (LIB)	2

Race Statistics

Registered Voters:	535	Ballots Cast:	220	Blank Race:	4
Race Turnout Percentage:	41.12%	Possible Votes	220	OverVoted Races:	1
Number Elected	1	Total Votes	216	UnderVoted Races:	0

SECRETARY OF STATE

ROBERT ENRIQUEZ (R)	46
JESSE WHITE (D)	165
No Candidate (NP)	
JOSH HANSON (LIB)	4

Race Statistics

Registered Voters:	535	Ballots Cast:	220	Blank Race:	5
Race Turnout Percentage:	41.12%	Possible Votes	220	OverVoted Races:	0
Number Elected	1	Total Votes	215	UnderVoted Races:	0



CANTON 1

COMPTROLLER

JUDY BAAR TOPINKA (R)	112
DAVID E. MILLER (D)	83
R. ERIKA SCHAFER (G)	14
JULIE FOX (LIB)	2

Race Statistics

Registered Voters:	535	Ballots Cast:	220	Blank Race:	9
Race Turnout Percentage:	41.12%	Possible Votes	220	OverVoted Races:	0
Number Elected	1	Total Votes	211	UnderVoted Races:	0

TREASURER

DAN RUTHERFORD (R)	101
ROBIN KELLY (D)	98
SCOTT K. SUMMERS (G)	14
JAMES PAULY (LIB)	1

Race Statistics

Registered Voters:	535	Ballots Cast:	220	Blank Race:	6
Race Turnout Percentage:	41.12%	Possible Votes	220	OverVoted Races:	0
Number Elected	1	Total Votes	214	UnderVoted Races:	0

17TH CONGRESS DIST

BOBBY SCHILLING (R)	79
PHIL HARE (D)	113
ROGER K. DAVIS (G)	20

Race Statistics

Registered Voters:	548	Ballots Cast:	221	Blank Race:	9
Race Turnout Percentage:	40.33 %	Possible Votes	221	OverVoted Races:	0
Number Elected	1	Total Votes	212	UnderVoted Races:	0

STATE SENATOR 46TH DIST

No Candidate (NP)

DAVID KOEHLER (D)	176
No Candidate (NP)	

Registered Voters:	535	Ballots Cast:	220	Blank Race:	44
Race Turnout Percentage:	41.12%	Possible Votes	220	OverVoted Races:	0
Number Elected	1	Total Votes	176	UnderVoted Races:	0





CANTON 1

91ST REP DIST

MICHAEL D. UNES (R) 102
MICHAEL K. SMITH (D) 113
No Candidate (NP)

Race Statistics

Registered Voters:	535	Ballots Cast:	220	Blank Race:	5
Race Turnout Percentage:	41.12%	Possible Votes	220	OverVoted Races:	0
Number Elected	1	Total Votes	215	UnderVoted Races:	0

COUNTY CLERK

No Candidate (NP)

JAMES NELSON (D) 188 No Candidate (NP)

Race Statistics

Registered Voters:	535	Ballots Cast:	220	Blank Race:	32
Race Turnout Percentage:	41.12%	Possible Votes	220	OverVoted Races:	0
Number Elected	1	Total Votes	188	UnderVoted Races:	0

COUNTY TREASURER

No Candidate (NP)

VICTORIA HARPER (NP) 182 No Candidate (NP)

Race Statistics

Registered Voters:	535	Ballots Cast:	220	Blank Race:	38
Race Turnout Percentage:	41.12%	Possible Votes	220	OverVoted Races:	0
Number Elected	1	Total Votes	182	UnderVoted Races:	0

COUNTY SHERIFF

No Candidate (NP)

JEFF STANDARD (D) 192 No Candidate (NP)

Race Statistics

Registered Voters:	535	Ballots Cast:	220	Blank Race:	28
Race Turnout Percentage:	41.12%	Possible Votes	220	OverVoted Races:	0
Number Elected	1	Total Votes	192	UnderVoted Races:	0



CANTON 1

REG SUPT (F/S)

No Candidate (NP)

DAVID A. DEMLER (D) 184 No Candidate (NP)

Race Statistics

Registered Voters:	535	Ballots Cast:	220	Blank Race:	36
Race Turnout Percentage:	41.12%	Possible Votes	220	OverVoted Races:	0
Number Elected	1	Total Votes	184	UnderVoted Races:	0

COUNTY BOARD DIST 1

No Candidate (NP)

CRAIG A. MEDUS (D)	136
DELBERT D. PARSON (D)	132
ED HUGGINS (D)	117
DOUGLAS E. MANOCK (D)	129
No Candidate (NP)	

Race Statistics

Registered Voters:	535	Ballots Cast:	220	Blank Race:	29
Race Turnout Percentage:	41.12%	Possible Votes	880	OverVoted Races:	0
Number Elected	4	Total Votes	191	UnderVoted Races:	250

CIRCUIT COURT JUDGE

STEVEN R. BORDNER (R)	124
JAMES H. HARRELL (D)	90
No Candidate (NP)	

Race Statistics

Registered Voters:	535	Ballots Cast:	220	Blank Race:	6
Race Turnout Percentage:	41.12%	Possible Votes	220	OverVoted Races:	0
Number Elected	1	Total Votes	214	UnderVoted Races:	0

RETEN KILBRIDE

YES (NP)	141
NO (NP)	63

Race Statistics

Registered Voters:	535	Ballots Cast:	220	Blank Race:	16
Race Turnout Percentage:	41.12%	Possible Votes	220	OverVoted Races:	0
Number Elected	1	Total Votes	204	UnderVoted Races:	0



CANTON 1

RETEN McDADE

YES (NP)	144
NO (NP)	51

Race Statistics

Registered Voters:	535	Ballots Cast:	220	Blank Race:	25
Race Turnout Percentage:	41.12%	Possible Votes	220	OverVoted Races:	0
Number Elected	1	Total Votes	195	UnderVoted Races:	0

RETEN STOVERINK

YES (NP)	142
NO (NP)	47

Race Statistics

Registered Voters:	535	Ballots Cast:	220	Blank Race:	31
Race Turnout Percentage:	41.12%	Possible Votes	220	OverVoted Races:	0
Number Elected	1	Total Votes	189	UnderVoted Races:	0

COUNTY SALES TAX

YES (NP)	81
NO (NP)	132

Race Statistics

Registered Voters:	535	Ballots Cast:	220	Blank Race:	7
Race Turnout Percentage:	41.12%	Possible Votes	220	OverVoted Races:	0
Number Elected	1	Total Votes	213	UnderVoted Races:	0

CANTON RETAIL TAX

YES (NP)	85
NO (NP)	129

Race Statistics

Registered Voters:	535	Ballots Cast:	220	Blank Race:	6
Race Turnout Percentage:	41.12%	Possible Votes	220	OverVoted Races:	0
Number Elected	1	Total Votes	214	UnderVoted Races:	0



CANTON 2

CONST AMENDMENT

YES (NP)	132
NO (NP)	100

Race Statistics

Registered Voters:	579	Ballots Cast:	253	Blank Race:	21
Race Turnout Percentage:	43.70 %	Possible Votes	253	OverVoted Races:	0
Number Elected	1	Total Votes	232	UnderVoted Races:	0

US SENATOR

MARK KIRK (R)	99
ALEXI GIANNOULIAS (D)	121
LeALAN JONES (G)	17
MIKE LABNO (LIB)	13
Write-in (NP)	0

Race Statistics

Registered Voters:	601	Ballots Cast:	255	Blank Race:	5
Race Turnout Percentage:	42.43 %	Possible Votes	255	OverVoted Races:	0
Number Elected	1	Total Votes	250	UnderVoted Races:	0

US SENATOR - UNEX

MARK KIRK (R)	96
ALEXI GIANNOULIAS (D)	113
LeALAN JONES (G)	19
MIKE LABNO (LIB)	13
Write-in (NP)	0

Race Statistics

Registered Voters:	601	Ballots Cast:	255	Blank Race:	14
Race Turnout Percentage:	42.43 %	Possible Votes	255	OverVoted Races:	0
Number Elected	1	Total Votes	241	UnderVoted Races:	0



CANTON 2

GOV/LT GOVERNOR

BRADY/PLUMMER (R)	100
QUINN/SIMON (D)	117
WHITNEY/CRAWFORD (G)	14
GREEN/RUTLEDGE (LIB)	1
COHEN/SWILLEY (IND)	16
Write-in (NP)	0

Race Statistics

Registered Voters:	579	Ballots Cast:	253	Blank Race:	5
Race Turnout Percentage:	43.70 %	Possible Votes	253	OverVoted Races:	0
Number Elected	1	Total Votes	248	UnderVoted Races:	0

ATTORNEY GENERAL

STEVE KIM (R)	58
LISA MADIGAN (D)	182
DAVID F. BLACK (G)	7
BILL MALAN (LIB)	5

Race Statistics

Registered Voters:	579	Ballots Cast:	253	Blank Race:	1
Race Turnout Percentage:	43.70 %	Possible Votes	253	OverVoted Races:	0
Number Elected	1	Total Votes	252	UnderVoted Races:	0

SECRETARY OF STATE

ROBERT ENRIQUEZ (R)	52
JESSE WHITE (D)	187
No Candidate (NP)	
JOSH HANSON (LIB)	11

Race Statistics

Registered Voters:	579	Ballots Cast:	253	Blank Race:	3
Race Turnout Percentage:	43.70 %	Possible Votes	253	OverVoted Races:	0
Number Elected	1	Total Votes	250	UnderVoted Races:	0



CANTON 2

COMPTROLLER

JUDY BAAR TOPINKA (R)	107
DAVID E. MILLER (D)	121
R. ERIKA SCHAFER (G)	12
JULIE FOX (LIB)	8

Race Statistics

Registered Voters:	579	Ballots Cast:	253	Blank Race:	5
Race Turnout Percentage:	43.70 %	Possible Votes	253	OverVoted Races:	0
Number Elected	1	Total Votes	248	UnderVoted Races:	0

TREASURER

DAN RUTHERFORD (R)	103
ROBIN KELLY (D)	129
SCOTT K. SUMMERS (G)	11
JAMES PAULY (LIB)	5

Race Statistics

Registered Voters:	579	Ballots Cast:	253	Blank Race:	5
Race Turnout Percentage:	43.70 %	Possible Votes	253	OverVoted Races:	0
Number Elected	1	Total Votes	248	UnderVoted Races:	0

17TH CONGRESS DIST

BOBBY SCHILLING (R)	82
PHIL HARE (D)	154
ROGER K. DAVIS (G)	14

Race Statistics

Registered Voters:	601	Ballots Cast:	255	Blank Race:	5
Race Turnout Percentage:	42.43 %	Possible Votes	255	OverVoted Races:	0
Number Elected	1	Total Votes	250	UnderVoted Races:	0

STATE SENATOR 46TH DIST

No Candidate (NP)

DAVID KOEHLER (D)	221
No Candidate (NP)	

Race Statistics

Registered Voters:	579	Ballots Cast:	253	Blank Race:	32
Race Turnout Percentage:	43.70 %	Possible Votes	253	OverVoted Races:	0
Number Elected	1	Total Votes	221	UnderVoted Races:	0



CANTON 2

91ST REP DIST

MICHAEL D. UNES (R) 96
MICHAEL K. SMITH (D) 150

No Candidate (NP)

Race Statistics

Registered Voters:	579	Ballots Cast:	253	Blank Race:	7
Race Turnout Percentage:	43.70 %	Possible Votes	253	OverVoted Races:	0
Number Elected	1	Total Votes	246	UnderVoted Races:	0

COUNTY CLERK

No Candidate (NP)

JAMES NELSON (D) 222 No Candidate (NP)

Race Statistics

Registered Voters:	579	Ballots Cast:	253	Blank Race:	31
Race Turnout Percentage:	43.70 %	Possible Votes	253	OverVoted Races:	0
Number Elected	1	Total Votes	222	UnderVoted Races:	0

COUNTY TREASURER

No Candidate (NP)

VICTORIA HARPER (NP) 218

No Candidate (NP)

Race Statistics

Registered Voters:	579	Ballots Cast:	253	Blank Race:	35
Race Turnout Percentage:	43.70 %	Possible Votes	253	OverVoted Races:	0
Number Elected	1	Total Votes	218	UnderVoted Races:	0

COUNTY SHERIFF

No Candidate (NP)

JEFF STANDARD (D) 227 No Candidate (NP)

Registered Voters:	579	Ballots Cast:	253	Blank Race:	26
Race Turnout Percentage:	43.70 %	Possible Votes	253	OverVoted Races:	0
Number Elected	1	Total Votes	227	UnderVoted Races:	0





CANTON 2

REG SUPT (F/S)

No Candidate (NP)

DAVID A. DEMLER (D) 219

No Candidate (NP)

Race Statistics

Registered Voters:	579	Ballots Cast:	253	Blank Race:	34
Race Turnout Percentage:	43.70 %	Possible Votes	253	OverVoted Races:	0
Number Elected	1	Total Votes	219	UnderVoted Races:	0

COUNTY BOARD DIST 1

No Candidate (NP)

CRAIG A. MEDUS (D)	174
DELBERT D. PARSON (D)	153
ED HUGGINS (D)	151
DOUGLAS E. MANOCK (D)	158
No Candidate (NP)	

Race Statistics

Registered Voters:	579	Ballots Cast:	253	Blank Race:	31
Race Turnout Percentage:	43.70 %	Possible Votes	1,012	OverVoted Races:	0
Number Elected	4	Total Votes	222	UnderVoted Races:	252

CIRCUIT COURT JUDGE

STEVEN R. BORDNER (R)	120
JAMES H. HARRELL (D)	123

No Candidate (NP)

Race Statistics

Registered Voters:	579	Ballots Cast:	253	Blank Race:	10
Race Turnout Percentage:	43.70 %	Possible Votes	253	OverVoted Races:	0
Number Elected	1	Total Votes	243	UnderVoted Races:	0

RETEN KILBRIDE

YES (NP)	169
NO (NP)	64

Registered Voters:	579	Ballots Cast:	253	Blank Race:	20
Race Turnout Percentage:	43.70 %	Possible Votes	253	OverVoted Races:	0
Number Elected	1	Total Votes	233	UnderVoted Races:	0



CANTON 2

RETEN McDADE

YES (NP)	174
NO (NP)	53

Race Statistics

Registered Voters:	579	Ballots Cast:	253	Blank Race:	26
Race Turnout Percentage:	43.70 %	Possible Votes	253	OverVoted Races:	0
Number Elected	1	Total Votes	227	UnderVoted Races:	0

RETEN STOVERINK

YES (NP)	169
NO (NP)	55

Race Statistics

Registered Voters:	579	Ballots Cast:	253	Blank Race:	29
Race Turnout Percentage:	43.70 %	Possible Votes	253	OverVoted Races:	0
Number Elected	1	Total Votes	224	UnderVoted Races:	0

COUNTY SALES TAX

YES (NP)	86
NO (NP)	160

Race Statistics

Registered Voters:	579	Ballots Cast:	253	Blank Race:	6
Race Turnout Percentage:	43.70 %	Possible Votes	253	OverVoted Races:	1
Number Elected	1	Total Votes	247	UnderVoted Races:	0

CANTON RETAIL TAX

YES (NP)	84
NO (NP)	163

Race Statistics

Registered Voters:	579	Ballots Cast:	253	Blank Race:	6
Race Turnout Percentage:	43.70 %	Possible Votes	253	OverVoted Races:	0
Number Elected	1	Total Votes	247	UnderVoted Races:	0



CANTON 3

CONST AMENDMENT

YES (NP)	101
NO (NP)	60

Race Statistics

Registered Voters:	471	Ballots Cast:	180	Blank Race:	19
Race Turnout Percentage:	38.22 %	Possible Votes	180	OverVoted Races:	0
Number Elected	1	Total Votes	161	UnderVoted Races:	0

US SENATOR

MARK KIRK (R)	67
ALEXI GIANNOULIAS (D)	95
LeALAN JONES (G)	10
MIKE LABNO (LIB)	4
Write-in (NP)	0

Race Statistics

Registered Voters:	487	Ballots Cast:	180	Blank Race:	4
Race Turnout Percentage:	36.96 %	Possible Votes	180	OverVoted Races:	0
Number Elected	1	Total Votes	176	UnderVoted Races:	0

US SENATOR - UNEX

MARK KIRK (R)	61
ALEXI GIANNOULIAS (D)	94
LeALAN JONES (G)	14
MIKE LABNO (LIB)	4
Write-in (NP)	0

Race Statistics

Registered Voters:	487	Ballots Cast:	180	Blank Race:	7
Race Turnout Percentage:	36.96 %	Possible Votes	180	OverVoted Races:	0
Number Elected	1	Total Votes	173	UnderVoted Races:	0



CANTON 3

GOV/LT GOVERNOR

BRADY/PLUMMER (R)	67
QUINN/SIMON (D)	98
WHITNEY/CRAWFORD (G)	9
GREEN/RUTLEDGE (LIB)	1
COHEN/SWILLEY (IND)	4
Write-in (NP)	0

Race Statistics

Registered Voters:	471	Ballots Cast:	180	Blank Race:	1
Race Turnout Percentage:	38.22 %	Possible Votes	180	OverVoted Races:	0
Number Elected	1	Total Votes	179	UnderVoted Races:	0

ATTORNEY GENERAL

STEVE KIM (R)	36
LISA MADIGAN (D)	137
DAVID F. BLACK (G)	4
BILL MALAN (LIB)	2

Race Statistics

Registered Voters:	471	Ballots Cast:	180	Blank Race:	1
Race Turnout Percentage:	38.22 %	Possible Votes	180	OverVoted Races:	0
Number Elected	1	Total Votes	179	UnderVoted Races:	0

SECRETARY OF STATE

ROBERT ENRIQUEZ (R)	30
JESSE WHITE (D)	144
No Candidate (NP)	
JOSH HANSON (LIB)	4

Race Statistics

Registered Voters:	471	Ballots Cast:	180	Blank Race:	2
Race Turnout Percentage:	38.22 %	Possible Votes	180	OverVoted Races:	0
Number Elected	1	Total Votes	178	UnderVoted Races:	0



CANTON 3

COMPTROLLER

JUDY BAAR TOPINKA (R)	77
DAVID E. MILLER (D)	96
R. ERIKA SCHAFER (G)	3
JULIE FOX (LIB)	4

Race Statistics

Registered Voters:	471	Ballots Cast:	180	Blank Race:	0
Race Turnout Percentage:	38.22 %	Possible Votes	180	OverVoted Races:	0
Number Elected	1	Total Votes	180	UnderVoted Races:	0

TREASURER

DAN RUTHERFORD (R)	73
ROBIN KELLY (D)	101
SCOTT K. SUMMERS (G)	2
JAMES PAULY (LIB)	2

Race Statistics

Registered Voters:	471	Ballots Cast:	180	Blank Race:	2
Race Turnout Percentage:	38.22 %	Possible Votes	180	OverVoted Races:	0
Number Elected	1	Total Votes	178	UnderVoted Races:	0

17TH CONGRESS DIST

BOBBY SCHILLING (R)	55
PHIL HARE (D)	118
ROGER K. DAVIS (G)	5

Race Statistics

Registered Voters:	487	Ballots Cast:	180	Blank Race:	2
Race Turnout Percentage:	36.96 %	Possible Votes	180	OverVoted Races:	0
Number Elected	1	Total Votes	178	UnderVoted Races:	0

STATE SENATOR 46TH DIST

No Candidate (NP)

DAVID KOEHLER (D)	160
No Candidate (NP)	

Registered Voters:	471	Ballots Cast:	180	Blank Race:	20
Race Turnout Percentage:	38.22 %	Possible Votes	180	OverVoted Races:	0
Number Elected	1	Total Votes	160	UnderVoted Races:	0





CANTON 3

91ST REP DIST

MICHAEL D. UNES (R)	60
MICHAEL K. SMITH (D)	118
No Candidate (NP)	

Race Statistics

Registered Voters:	471	Ballots Cast:	180	Blank Race:	2
Race Turnout Percentage:	38.22 %	Possible Votes	180	OverVoted Races:	0
Number Elected	1	Total Votes	178	UnderVoted Races:	0

COUNTY CLERK

No Candidate (NP)

JAMES NELSON (D)	161
No Candidate (NP)	

Race Statistics

Registered Voters:	471	Ballots Cast:	180	Blank Race:	19
Race Turnout Percentage:	38.22 %	Possible Votes	180	OverVoted Races:	0
Number Elected	1	Total Votes	161	UnderVoted Races:	0

COUNTY TREASURER

No Candidate (NP)

VICTORIA HARPER (NP)	155
No Candidate (NP)	

Race Statistics

Registered Voters:	471	Ballots Cast:	180	Blank Race:	25
Race Turnout Percentage:	38.22 %	Possible Votes	180	OverVoted Races:	0
Number Elected	1	Total Votes	155	UnderVoted Races:	0

COUNTY SHERIFF

No Candidate (NP)

JEFF STANDARD (D)	162
No Candidate (NP)	

Registered Voters:	471	Ballots Cast:	180	Blank Race:	18
Race Turnout Percentage:	38.22 %	Possible Votes	180	OverVoted Races:	0
Number Elected	1	Total Votes	162	UnderVoted Races:	0



CANTON 3

REG SUPT (F/S)

No Candidate (NP)

DAVID A. DEMLER (D) 158

No Candidate (NP)

Race Statistics

Registered Voters:	471	Ballots Cast:	180	Blank Race:	22
Race Turnout Percentage:	38.22 %	Possible Votes	180	OverVoted Races:	0
Number Elected	1	Total Votes	158	UnderVoted Races:	0

COUNTY BOARD DIST 1

No Candidate (NP)

CRAIG A. MEDUS (D)	117
DELBERT D. PARSON (D)	112
ED HUGGINS (D)	104
DOUGLAS E. MANOCK (D)	105
No Candidate (NP)	

Race Statistics

Registered Voters:	471	Ballots Cast:	180	Blank Race:	26
Race Turnout Percentage:	38.22 %	Possible Votes	720	OverVoted Races:	0
Number Elected	4	Total Votes	154	UnderVoted Races:	178

CIRCUIT COURT JUDGE

STEVEN R. BORDN	ER (R) 82
JAMES H. HARRELI	L (D) 95
No Candidate (NP)	

Race Statistics

Registered Voters:	471	Ballots Cast:	180	Blank Race:	3
Race Turnout Percentage:	38.22 %	Possible Votes	180	OverVoted Races:	0
Number Elected	1	Total Votes	177	UnderVoted Races:	0

RETEN KILBRIDE

YES (NP)	123
NO (NP)	42

Registered Voters:	471	Ballots Cast:	180	Blank Race:	14
Race Turnout Percentage:	38.22 %	Possible Votes	180	OverVoted Races:	1
Number Elected	1	Total Votes	166	UnderVoted Races:	0





CANTON 3

RETEN McDADE

YES (NP)	130
NO (NP)	34

Race Statistics

Registered Voters:	471	Ballots Cast:	180	Blank Race:	16
Race Turnout Percentage:	38.22 %	Possible Votes	180	OverVoted Races:	0
Number Elected	1	Total Votes	164	UnderVoted Races:	0

RETEN STOVERINK

YES (NP)	123
NO (NP)	35

Race Statistics

Registered Voters:	471	Ballots Cast:	180	Blank Race:	22
Race Turnout Percentage:	38.22 %	Possible Votes	180	OverVoted Races:	0
Number Elected	1	Total Votes	158	UnderVoted Races:	0

COUNTY SALES TAX

YES (NP)	71
NO (NP)	103

Race Statistics

Registered Voters:	471	Ballots Cast:	180	Blank Race:	6
Race Turnout Percentage:	38.22 %	Possible Votes	180	OverVoted Races:	0
Number Elected	1	Total Votes	174	UnderVoted Races:	0

CANTON RETAIL TAX

YES (NP)	68
NO (NP)	95

Race Statistics

Registered Voters:	457	Ballots Cast:	169	Blank Race:	6
Race Turnout Percentage:	36.98 %	Possible Votes	169	OverVoted Races:	0
Number Elected	1	Total Votes	163	UnderVoted Races:	0



CANTON 4

CONST AMENDMENT

YES (NP)	160
NO (NP)	91

Race Statistics

Registered Voters:	712	Ballots Cast:	263	Blank Race:	12
Race Turnout Percentage:	36.94 %	Possible Votes	263	OverVoted Races:	0
Number Elected	1	Total Votes	251	UnderVoted Races:	0

US SENATOR

MARK KIRK (R)	100
ALEXI GIANNOULIAS (D)	132
LeALAN JONES (G)	17
MIKE LABNO (LIB)	7
Write-in (NP)	0

Race Statistics

Registered Voters:	748	Ballots Cast:	265	Blank Race:	7
Race Turnout Percentage:	35.43 %	Possible Votes	265	OverVoted Races:	2
Number Elected	1	Total Votes	258	UnderVoted Races:	0

US SENATOR - UNEX

MARK KIRK (R)	89
ALEXI GIANNOULIAS (D)	125
LeALAN JONES (G)	19
MIKE LABNO (LIB)	9
Write-in (NP)	0

Race Statistics

Registered Voters:	748	Ballots Cast:	265	Blank Race:	23
Race Turnout Percentage:	35.43 %	Possible Votes	265	OverVoted Races:	0
Number Elected	1	Total Votes	242	UnderVoted Races:	0



CANTON 4

GOV/LT GOVERNOR

BRADY/PLUMMER (R)	97
QUINN/SIMON (D)	126
WHITNEY/CRAWFORD (G)	16
GREEN/RUTLEDGE (LIB)	2
COHEN/SWILLEY (IND)	19
Write-in (NP)	0

Race Statistics

Registered Voters:	712	Ballots Cast:	263	Blank Race:	2
Race Turnout Percentage:	36.94 %	Possible Votes	263	OverVoted Races:	1
Number Elected	1	Total Votes	261	UnderVoted Races:	0

ATTORNEY GENERAL

STEVE KIM (R)	61
LISA MADIGAN (D)	190
DAVID F. BLACK (G)	4
BILL MALAN (LIB)	2

Race Statistics

Registered Voters:	712	Ballots Cast:	263	Blank Race:	6
Race Turnout Percentage:	36.94 %	Possible Votes	263	OverVoted Races:	0
Number Elected	1	Total Votes	257	UnderVoted Races:	0

SECRETARY OF STATE

ROBERT ENRIQUEZ (R)	49
JESSE WHITE (D)	208
No Candidate (NP)	
JOSH HANSON (LIB)	5

Race Statistics

Registered Voters:	712	Ballots Cast:	263	Blank Race:	1
Race Turnout Percentage:	36.94 %	Possible Votes	263	OverVoted Races:	0
Number Elected	1	Total Votes	262	UnderVoted Races:	0



CANTON 4

COMPTROLLER

JUDY BAAR TOPINKA (R)	111
DAVID E. MILLER (D)	130
R. ERIKA SCHAFER (G)	16
JULIE FOX (LIB)	3

Race Statistics

Registered Voters:	712	Ballots Cast:	263	Blank Race:	3
Race Turnout Percentage:	36.94 %	Possible Votes	263	OverVoted Races:	0
Number Elected	1	Total Votes	260	UnderVoted Races:	0

TREASURER

DAN RUTHERFORD (R)	101
ROBIN KELLY (D)	144
SCOTT K. SUMMERS (G)	10
JAMES PAULY (LIB)	5

Race Statistics

Registered Voters:	712	Ballots Cast:	263	Blank Race:	3
Race Turnout Percentage:	36.94 %	Possible Votes	263	OverVoted Races:	0
Number Elected	1	Total Votes	260	UnderVoted Races:	0

17TH CONGRESS DIST

BOBBY SCHILLING (R)	75
PHIL HARE (D)	174
ROGER K. DAVIS (G)	13

Race Statistics

Registered Voters:	748	Ballots Cast:	265	Blank Race:	3
Race Turnout Percentage:	35.43 %	Possible Votes	265	OverVoted Races:	0
Number Elected	1	Total Votes	262	UnderVoted Races:	0

STATE SENATOR 46TH DIST

No Candidate (NP)

DAVID KOEHLER (D)	233
No Candidate (NP)	

Registered Voters:	712	Ballots Cast:	263	Blank Race:	30
Race Turnout Percentage:	36.94 %	Possible Votes	263	OverVoted Races:	0
Number Elected	1	Total Votes	233	UnderVoted Races:	0





CANTON 4

91ST REP DIST

MICHAEL D. UNES (R) 103
MICHAEL K. SMITH (D) 157
No Candidate (NP)

Race Statistics

Registered Voters:	712	Ballots Cast:	263	Blank Race:	3
Race Turnout Percentage:	36.94 %	Possible Votes	263	OverVoted Races:	0
Number Elected	1	Total Votes	260	UnderVoted Races:	0

COUNTY CLERK

No Candidate (NP)

JAMES NELSON (D) 238 No Candidate (NP)

Race Statistics

Registered Voters:	712	Ballots Cast:	263	Blank Race:	25
Race Turnout Percentage:	36.94 %	Possible Votes	263	OverVoted Races:	0
Number Elected	1	Total Votes	238	UnderVoted Races:	0

COUNTY TREASURER

No Candidate (NP)

VICTORIA HARPER (NP) 237 No Candidate (NP)

Race Statistics

Registered Voters:	712	Ballots Cast:	263	Blank Race:	26
Race Turnout Percentage:	36.94 %	Possible Votes	263	OverVoted Races:	0
Number Elected	1	Total Votes	237	UnderVoted Races:	0

COUNTY SHERIFF

No Candidate (NP)

JEFF STANDARD (D) 242 No Candidate (NP)

Registered Voters:	712	Ballots Cast:	263	Blank Race:	21
Race Turnout Percentage:	36.94 %	Possible Votes	263	OverVoted Races:	0
Number Elected	1	Total Votes	242	UnderVoted Races:	0





CANTON 4

REG SUPT (F/S)

No Candidate (NP)

DAVID A. DEMLER (D) 228 No Candidate (NP)

Race Statistics

Registered Voters:	712	Ballots Cast:	263	Blank Race:	35
Race Turnout Percentage:	36.94 %	Possible Votes	263	OverVoted Races:	0
Number Elected	1	Total Votes	228	UnderVoted Races:	0

COUNTY BOARD DIST 1

No Candidate (NP)

CRAIG A. MEDUS (D)	167
()	
DELBERT D. PARSON (D)	150
ED HUGGINS (D)	155
DOUGLAS E. MANOCK (D)	156
No Candidate (NP)	

Race Statistics

Registered Voters:	712	Ballots Cast:	263	Blank Race:	33
Race Turnout Percentage:	36.94 %	Possible Votes	1,052	OverVoted Races:	0
Number Elected	4	Total Votes	230	UnderVoted Races:	292

CIRCUIT COURT JUDGE

STEVEN R. BORDNER (R)	120
JAMES H. HARRELL (D)	134
No Candidate (NP)	

Race Statistics

Registered Voters:	712	Ballots Cast:	263	Blank Race:	8
Race Turnout Percentage:	36.94 %	Possible Votes	263	OverVoted Races:	1
Number Elected	1	Total Votes	255	UnderVoted Races:	0

RETEN KILBRIDE

YES (NP)	187
NO (NP)	62

Registered Voters:	712	Ballots Cast:	263	Blank Race:	14
Race Turnout Percentage:	36.94 %	Possible Votes	263	OverVoted Races:	0
Number Elected	1	Total Votes	249	UnderVoted Races:	0





CANTON 4

RETEN McDADE

YES (NP)	170
NO (NP)	61

Race Statistics

Registered Voters:	712	Ballots Cast:	263	Blank Race:	32
Race Turnout Percentage:	36.94 %	Possible Votes	263	OverVoted Races:	0
Number Elected	1	Total Votes	231	UnderVoted Races:	0

RETEN STOVERINK

YES (NP)	165
NO (NP)	66

Race Statistics

Registered Voters:	712	Ballots Cast:	263	Blank Race:	32
Race Turnout Percentage:	36.94 %	Possible Votes	263	OverVoted Races:	0
Number Elected	1	Total Votes	231	UnderVoted Races:	0

COUNTY SALES TAX

YES (NP)	85
NO (NP)	172

Race Statistics

Registered Voters:	712	Ballots Cast:	263	Blank Race:	5
Race Turnout Percentage:	36.94 %	Possible Votes	263	OverVoted Races:	1
Number Elected	1	Total Votes	258	UnderVoted Races:	0

CANTON RETAIL TAX

YES (NP)	/5
NO (NP)	160

Race Statistics

Registered Voters:	675	Ballots Cast:	237	Blank Race:	2
Race Turnout Percentage:	35.11%	Possible Votes	237	OverVoted Races:	0
Number Elected	1	Total Votes	235	UnderVoted Races:	0



CANTON 5

CONST AMENDMENT

YES (NP)	188
NO (NP)	111

Race Statistics

Registered Voters:	768	Ballots Cast:	320	Blank Race:	21
Race Turnout Percentage:	41.67 %	Possible Votes	320	OverVoted Races:	0
Number Elected	1	Total Votes	299	UnderVoted Races:	0

US SENATOR

MARK KIRK (R)	134
ALEXI GIANNOULIAS (D)	149
LeALAN JONES (G)	21
MIKE LABNO (LIB)	11
Write-in (NP)	0

Race Statistics

Registered Voters:	784	Ballots Cast:	320	Blank Race:	5
Race Turnout Percentage:	40.82 %	Possible Votes	320	OverVoted Races:	0
Number Elected	1	Total Votes	315	UnderVoted Races:	0

US SENATOR - UNEX

MARK KIRK (R)	129
ALEXI GIANNOULIAS (D)	145
LeALAN JONES (G)	23
MIKE LABNO (LIB)	9
Write-in (NP)	0

Race Statistics

Registered Voters:	784	Ballots Cast:	320	Blank Race:	14
Race Turnout Percentage:	40.82%	Possible Votes	320	OverVoted Races:	0
Number Elected	1	Total Votes	306	UnderVoted Races:	0



CANTON 5

GOV/LT GOVERNOR

BRADY/PLUMMER (R)	124
QUINN/SIMON (D)	167
WHITNEY/CRAWFORD (G)	17
GREEN/RUTLEDGE (LIB)	1
COHEN/SWILLEY (IND)	9
Write-in (NP)	0

Race Statistics

Registered Voters:	768	Ballots Cast:	320	Blank Race:	2
Race Turnout Percentage:	41.67 %	Possible Votes	320	OverVoted Races:	0
Number Elected	1	Total Votes	318	UnderVoted Races:	0

ATTORNEY GENERAL

STEVE KIM (R)	69
LISA MADIGAN (D)	236
DAVID F. BLACK (G)	11
BILL MALAN (LIB)	2

Race Statistics

Registered Voters:	768	Ballots Cast:	320	Blank Race:	2
Race Turnout Percentage:	41.67 %	Possible Votes	320	OverVoted Races:	0
Number Elected	1	Total Votes	318	UnderVoted Races:	0

SECRETARY OF STATE

ROBERT ENRIQUEZ (R)	61
JESSE WHITE (D)	247
No Candidate (NP)	
JOSH HANSON (LIB)	11

Race Statistics

Registered Voters:	768	Ballots Cast:	320	Blank Race:	1
Race Turnout Percentage:	41.67 %	Possible Votes	320	OverVoted Races:	0
Number Elected	1	Total Votes	319	UnderVoted Races:	0



CANTON 5

COMPTROLLER

JUDY BAAR TOPINKA (R)	119
DAVID E. MILLER (D)	167
R. ERIKA SCHAFER (G)	16
JULIE FOX (LIB)	11

Race Statistics

Registered Voters:	768	Ballots Cast:	320	Blank Race:	7
Race Turnout Percentage:	41.67 %	Possible Votes	320	OverVoted Races:	0
Number Elected	1	Total Votes	313	UnderVoted Races:	0

TREASURER

DAN RUTHERFORD (R)	118
ROBIN KELLY (D)	177
SCOTT K. SUMMERS (G)	14
JAMES PAULY (LIB)	5

Race Statistics

Registered Voters:	768	Ballots Cast:	320	Blank Race:	6
Race Turnout Percentage:	41.67 %	Possible Votes	320	OverVoted Races:	0
Number Elected	1	Total Votes	314	UnderVoted Races:	0

17TH CONGRESS DIST

BOBBY SCHILLING (R)	88
PHIL HARE (D)	211
ROGER K. DAVIS (G)	17

Race Statistics

Registered Voters:	784	Ballots Cast:	320	Blank Race:	4
Race Turnout Percentage:	40.82 %	Possible Votes	320	OverVoted Races:	0
Number Elected	1	Total Votes	316	UnderVoted Races:	0

STATE SENATOR 46TH DIST

No Candidate (NP)

DAVID KOEHLER (D)	273
No Candidate (NP)	

Race Statistics

Registered Voters:	768	Ballots Cast:	320	Blank Race:	47
Race Turnout Percentage:	41.67 %	Possible Votes	320	OverVoted Races:	0
Number Elected	1	Total Votes	273	UnderVoted Races:	0



CANTON 5

91ST REP DIST

MICHAEL D. UNES (R) 127
MICHAEL K. SMITH (D) 188
No Candidate (NP)

Race Statistics

Registered Voters:	768	Ballots Cast:	320	Blank Race:	5
Race Turnout Percentage:	41.67 %	Possible Votes	320	OverVoted Races:	0
Number Elected	1	Total Votes	315	UnderVoted Races:	0

COUNTY CLERK

No Candidate (NP)

JAMES NELSON (D) 278 No Candidate (NP)

Race Statistics

Registered Voters:	768	Ballots Cast:	320	Blank Race:	42
Race Turnout Percentage:	41.67 %	Possible Votes	320	OverVoted Races:	0
Number Elected	1	Total Votes	278	UnderVoted Races:	0

COUNTY TREASURER

No Candidate (NP)

VICTORIA HARPER (NP) 264
No Candidate (NP)

Race Statistics

Registered Voters:	768	Ballots Cast:	320	Blank Race:	56
Race Turnout Percentage:	41.67 %	Possible Votes	320	OverVoted Races:	0
Number Elected	1	Total Votes	264	UnderVoted Races:	0

COUNTY SHERIFF

No Candidate (NP)

JEFF STANDARD (D) 283 No Candidate (NP)

Registered Voters:	768	Ballots Cast:	320	Blank Race:	37
Race Turnout Percentage:	41.67 %	Possible Votes	320	OverVoted Races:	0
Number Elected	1	Total Votes	283	UnderVoted Races:	0





CANTON 5

REG SUPT (F/S)

No Candidate (NP)

DAVID A. DEMLER (D) 277

No Candidate (NP)

Race Statistics

Registered Voters:	768	Ballots Cast:	320	Blank Race:	43
Race Turnout Percentage:	41.67 %	Possible Votes	320	OverVoted Races:	0
Number Elected	1	Total Votes	277	UnderVoted Races:	0

COUNTY BOARD DIST 1

No Candidate (NP)

CRAIG A. MEDUS (D)	209
DELBERT D. PARSON (D)	190
ED HUGGINS (D)	174
DOUGLAS E. MANOCK (D)	177
No Candidate (NP)	

Race Statistics

Registered Voters:	768	Ballots Cast:	320	Blank Race:	49
Race Turnout Percentage:	41.67 %	Possible Votes	1,280	OverVoted Races:	0
Number Elected	4	Total Votes	271	UnderVoted Races:	334

CIRCUIT COURT JUDGE

STEVEN R. BORDNER (R)	150
JAMES H. HARRELL (D)	158

No Candidate (NP)

Race Statistics

Registered Voters:	768	Ballots Cast:	320	Blank Race:	12
Race Turnout Percentage:	41.67 %	Possible Votes	320	OverVoted Races:	0
Number Elected	1	Total Votes	308	UnderVoted Races:	0

RETEN KILBRIDE

YES (NP)	216
NO (NP)	88

Registered Voters:	768	Ballots Cast:	320	Blank Race:	16
Race Turnout Percentage:	41.67 %	Possible Votes	320	OverVoted Races:	0
Number Elected	1	Total Votes	304	UnderVoted Races:	0





CANTON 5

RETEN McDADE

YES (NP)	216
NO (NP)	74

Race Statistics

Registered Voters:	768	Ballots Cast:	320	Blank Race:	30
Race Turnout Percentage:	41.67 %	Possible Votes	320	OverVoted Races:	0
Number Elected	1	Total Votes	290	UnderVoted Races:	0

RETEN STOVERINK

YES (NP)	211
NO (NP)	71

Race Statistics

Registered Voters:	768	Ballots Cast:	320	Blank Race:	38
Race Turnout Percentage:	41.67 %	Possible Votes	320	OverVoted Races:	0
Number Elected	1	Total Votes	282	UnderVoted Races:	0

COUNTY SALES TAX

YES (NP)	116
NO (NP)	197

Race Statistics

Registered Voters:	768	Ballots Cast:	320	Blank Race:	7
Race Turnout Percentage:	41.67 %	Possible Votes	320	OverVoted Races:	0
Number Elected	1	Total Votes	313	UnderVoted Races:	0

CANTON RETAIL TAX

YES (NP)	109
NO (NP)	199

Race Statistics

Registered Voters:	692	Ballots Cast:	316	Blank Race:	8
Race Turnout Percentage:	45.66 %	Possible Votes	316	OverVoted Races:	0
Number Elected	1	Total Votes	308	UnderVoted Races:	0



CANTON 6

CONST AMENDMENT

YES (NP)	128
NO (NP)	101

Race Statistics

Registered Voters:	511	Ballots Cast:	248	Blank Race:	19
Race Turnout Percentage:	48.53%	Possible Votes	248	OverVoted Races:	0
Number Elected	1	Total Votes	229	UnderVoted Races:	0

US SENATOR

MARK KIRK (R)	116
ALEXI GIANNOULIAS (D)	105
LeALAN JONES (G)	11
MIKE LABNO (LIB)	7
Write-in (NP)	3

Race Statistics

Registered Voters:	524	Ballots Cast:	249	Blank Race:	7
Race Turnout Percentage:	47.52 %	Possible Votes	249	OverVoted Races:	0
Number Elected	1	Total Votes	242	UnderVoted Races:	0

US SENATOR - UNEX

MARK KIRK (R)	106
ALEXI GIANNOULIAS (D)	102
LeALAN JONES (G)	16
MIKE LABNO (LIB)	9
Write-in (NP)	3

Race Statistics

Registered Voters:	524	Ballots Cast:	249	Blank Race:	13
Race Turnout Percentage:	47.52 %	Possible Votes	249	OverVoted Races:	0
Number Elected	1	Total Votes	236	UnderVoted Races:	0



CANTON 6

GOV/LT GOVERNOR

BRADY/PLUMMER (R)	115
QUINN/SIMON (D)	101
WHITNEY/CRAWFORD (G)	11
GREEN/RUTLEDGE (LIB)	5
COHEN/SWILLEY (IND)	10
Write-in (NP)	1

Race Statistics

Registered Voters:	511	Ballots Cast:	248	Blank Race:	4
Race Turnout Percentage:	48.53 %	Possible Votes	248	OverVoted Races:	1
Number Elected	1	Total Votes	244	UnderVoted Races:	0

ATTORNEY GENERAL

STEVE KIM (R)	64
LISA MADIGAN (D)	170
DAVID F. BLACK (G)	6
BILL MALAN (LIB)	5

Race Statistics

Registered Voters:	511	Ballots Cast:	248	Blank Race:	3
Race Turnout Percentage:	48.53 %	Possible Votes	248	OverVoted Races:	0
Number Elected	1	Total Votes	245	UnderVoted Races:	0

SECRETARY OF STATE

ROBERT ENRIQUEZ (R)	57
JESSE WHITE (D)	175
No Candidate (NP)	
JOSH HANSON (LIB)	12

Race Statistics

Registered Voters:	511	Ballots Cast:	248	Blank Race:	3
Race Turnout Percentage:	48.53%	Possible Votes	248	OverVoted Races:	1
Number Elected	1	Total Votes	245	UnderVoted Races:	0



CANTON 6

COMPTROLLER

JUDY BAAR TOPINKA (R)	117
DAVID E. MILLER (D)	99
R. ERIKA SCHAFER (G)	11
JULIE FOX (LIB)	16

Race Statistics

Registered Voters:	511	Ballots Cast:	248	Blank Race:	5
Race Turnout Percentage:	48.53 %	Possible Votes	248	OverVoted Races:	0
Number Elected	1	Total Votes	243	UnderVoted Races:	0

TREASURER

DAN RUTHERFORD (R)	122
ROBIN KELLY (D)	108
SCOTT K. SUMMERS (G)	10
JAMES PAULY (LIB)	3

Race Statistics

Registered Voters:	511	Ballots Cast:	248	Blank Race:	5
Race Turnout Percentage:	48.53%	Possible Votes	248	OverVoted Races:	0
Number Elected	1	Total Votes	243	UnderVoted Races:	0

17TH CONGRESS DIST

BOBBY SCHILLING (R)	93
PHIL HARE (D)	138
ROGER K. DAVIS (G)	15

Race Statistics

Registered Voters:	524	Ballots Cast:	249	Blank Race:	2
Race Turnout Percentage:	47.52 %	Possible Votes	249	OverVoted Races:	1
Number Elected	1	Total Votes	247	UnderVoted Races:	0

STATE SENATOR 46TH DIST

No Candidate (NP)

DAVID KOEHLER (D)	218
No Candidate (NP)	

Registered Voters:	511	Ballots Cast:	248	Blank Race:	30
Race Turnout Percentage:	48.53 %	Possible Votes	248	OverVoted Races:	0
Number Elected	1	Total Votes	218	UnderVoted Races:	0





CANTON 6

91ST REP DIST

 MICHAEL D. UNES (R)
 117

 MICHAEL K. SMITH (D)
 130

No Candidate (NP)

Race Statistics

Registered Voters:	511	Ballots Cast:	248	Blank Race:	1
Race Turnout Percentage:	48.53 %	Possible Votes	248	OverVoted Races:	0
Number Elected	1	Total Votes	247	UnderVoted Races:	0

COUNTY CLERK

No Candidate (NP)

JAMES NELSON (D) 222 No Candidate (NP)

Race Statistics

Registered Voters:	511	Ballots Cast:	248	Blank Race:	26
Race Turnout Percentage:	48.53 %	Possible Votes	248	OverVoted Races:	0
Number Elected	1	Total Votes	222	UnderVoted Races:	0

COUNTY TREASURER

No Candidate (NP)

VICTORIA HARPER (NP) 217 No Candidate (NP)

Race Statistics

Registered Voters:	511	Ballots Cast:	248	Blank Race:	31
Race Turnout Percentage:	48.53 %	Possible Votes	248	OverVoted Races:	0
Number Elected	1	Total Votes	217	UnderVoted Races:	0

COUNTY SHERIFF

No Candidate (NP)

JEFF STANDARD (D) 223 No Candidate (NP)

Registered Voters:	511	Ballots Cast:	248	Blank Race:	25
Race Turnout Percentage:	48.53 %	Possible Votes	248	OverVoted Races:	0
Number Elected	1	Total Votes	223	UnderVoted Races:	0





CANTON 6

REG SUPT (F/S)

No Candidate (NP)

DAVID A. DEMLER (D) 219 No Candidate (NP)

Race Statistics

Registered Voters:	511	Ballots Cast:	248	Blank Race:	29
Race Turnout Percentage:	48.53 %	Possible Votes	248	OverVoted Races:	0
Number Elected	1	Total Votes	219	UnderVoted Races:	0

COUNTY BOARD DIST 1

No Candidate (NP)

CRAIG A. MEDUS (D)	150
DELBERT D. PARSON (D)	148
ED HUGGINS (D)	137
DOUGLAS E. MANOCK (D)	145
No Candidate (NP)	

Race Statistics

Registered Voters:	511	Ballots Cast:	248	Blank Race:	37
Race Turnout Percentage:	48.53%	Possible Votes	992	OverVoted Races:	0
Number Elected	4	Total Votes	211	UnderVoted Races:	264

CIRCUIT COURT JUDGE

STEVEN R. BORDNER (R) 133

JAMES H. HARRELL (D) 107

No Candidate (NP)

Race Statistics

Registered Voters:	511	Ballots Cast:	248	Blank Race:	8
Race Turnout Percentage:	48.53 %	Possible Votes	248	OverVoted Races:	0
Number Elected	1	Total Votes	240	UnderVoted Races:	0

RETEN KILBRIDE

YES (NP)	173
NO (NP)	63

Registered Voters:	511	Ballots Cast:	248	Blank Race:	12
Race Turnout Percentage:	48.53 %	Possible Votes	248	OverVoted Races:	0
Number Elected	1	Total Votes	236	UnderVoted Races:	0





CANTON 6

RETEN McDADE

YES (NP)	177
NO (NP)	55

Race Statistics

Registered Voters:	511	Ballots Cast:	248	Blank Race:	16
Race Turnout Percentage:	48.53 %	Possible Votes	248	OverVoted Races:	0
Number Elected	1	Total Votes	232	UnderVoted Races:	0

RETEN STOVERINK

YES (NP)	175
NO (NP)	51

Race Statistics

Registered Voters:	511	Ballots Cast:	248	Blank Race:	22
Race Turnout Percentage:	48.53 %	Possible Votes	248	OverVoted Races:	0
Number Elected	1	Total Votes	226	UnderVoted Races:	0

COUNTY SALES TAX

YES (NP)	93
NO (NP)	150

Race Statistics

Registered Voters:	511	Ballots Cast:	248	Blank Race:	5
Race Turnout Percentage:	48.53 %	Possible Votes	248	OverVoted Races:	0
Number Elected	1	Total Votes	243	UnderVoted Races:	0

CANTON RETAIL TAX

YES (NP)	92
NO (NP)	150

Race Statistics

Registered Voters:	500	Ballots Cast:	248	Blank Race:	6
Race Turnout Percentage:	49.60 %	Possible Votes	248	OverVoted Races:	0
Number Elected	1	Total Votes	242	UnderVoted Races:	0



CANTON 7

CONST AMENDMENT

YES (NP)	128
NO (NP)	76

Race Statistics

Registered Voters:	617	Ballots Cast:	231	Blank Race:	27
Race Turnout Percentage:	37.44 %	Possible Votes	231	OverVoted Races:	0
Number Elected	1	Total Votes	204	UnderVoted Races:	0

US SENATOR

MARK KIRK (R)	86
ALEXI GIANNOULIAS (D)	114
LeALAN JONES (G)	20
MIKE LABNO (LIB)	6
Write-in (NP)	1

Race Statistics

Registered Voters:	655	Ballots Cast:	237	Blank Race:	9
Race Turnout Percentage:	36.18 %	Possible Votes	237	OverVoted Races:	1
Number Elected	1	Total Votes	228	UnderVoted Races:	0

US SENATOR - UNEX

MARK KIRK (R)	84
ALEXI GIANNOULIAS (D)	111
LeALAN JONES (G)	20
MIKE LABNO (LIB)	8
Write-in (NP)	1

Race Statistics

Registered Voters:	655	Ballots Cast:	237	Blank Race:	12
Race Turnout Percentage:	36.18 %	Possible Votes	237	OverVoted Races:	1
Number Elected	1	Total Votes	225	UnderVoted Races:	0



CANTON 7

GOV/LT GOVERNOR

BRADY/PLUMMER (R)	89
QUINN/SIMON (D)	113
WHITNEY/CRAWFORD (G)	7
GREEN/RUTLEDGE (LIB)	3
COHEN/SWILLEY (IND)	16
Write-in (NP)	1

Race Statistics

Registered Voters:	617	Ballots Cast:	231	Blank Race:	2
Race Turnout Percentage:	37.44 %	Possible Votes	231	OverVoted Races:	0
Number Elected	1	Total Votes	229	UnderVoted Races:	0

ATTORNEY GENERAL

STEVE KIM (R)	59
LISA MADIGAN (D)	162
DAVID F. BLACK (G)	6
BILL MALAN (LIB)	3

Race Statistics

Registered Voters:	617	Ballots Cast:	231	Blank Race:	1
Race Turnout Percentage:	37.44 %	Possible Votes	231	OverVoted Races:	0
Number Elected	1	Total Votes	230	UnderVoted Races:	0

SECRETARY OF STATE

ROBERT ENRIQUEZ (R)	54
JESSE WHITE (D)	167
No Candidate (NP)	
JOSH HANSON (LIB)	8

Race Statistics

Registered Voters:	617	Ballots Cast:	231	Blank Race:	2
Race Turnout Percentage:	37.44 %	Possible Votes	231	OverVoted Races:	0
Number Elected	1	Total Votes	229	UnderVoted Races:	0



CANTON 7

COMPTROLLER

JUDY BAAR TOPINKA (R)	94
DAVID E. MILLER (D)	117
R. ERIKA SCHAFER (G)	8
JULIE FOX (LIB)	9

Race Statistics

Registered Voters:	617	Ballots Cast:	231	Blank Race:	3
Race Turnout Percentage:	37.44 %	Possible Votes	231	OverVoted Races:	0
Number Elected	1	Total Votes	228	UnderVoted Races:	0

TREASURER

DAN RUTHERFORD (R)	97
ROBIN KELLY (D)	115
SCOTT K. SUMMERS (G)	7
JAMES PAULY (LIB)	8

Race Statistics

Registered Voters:	617	Ballots Cast:	231	Blank Race:	4
Race Turnout Percentage:	37.44 %	Possible Votes	231	OverVoted Races:	0
Number Elected	1	Total Votes	227	UnderVoted Races:	0

17TH CONGRESS DIST

BOBBY SCHILLING (R)	80
PHIL HARE (D)	140
ROGER K. DAVIS (G)	13

Race Statistics

Registered Voters:	655	Ballots Cast:	237	Blank Race:	4
Race Turnout Percentage:	36.18 %	Possible Votes	237	OverVoted Races:	0
Number Elected	1	Total Votes	233	UnderVoted Races:	0

STATE SENATOR 46TH DIST

No Candidate (NP)

DAVID KOEHLER (D)	187
No Candidate (NP)	

Registered Voters:	617	Ballots Cast:	231	Blank Race:	44
Race Turnout Percentage:	37.44 %	Possible Votes	231	OverVoted Races:	0
Number Elected	1	Total Votes	187	UnderVoted Races:	0





CANTON 7

91ST REP DIST

MICHAEL D. UNES (R) 85
MICHAEL K. SMITH (D) 142
No Candidate (NP)

,

Race Statistics

Registered Voters:	617	Ballots Cast:	231	Blank Race:	4
Race Turnout Percentage:	37.44 %	Possible Votes	231	OverVoted Races:	0
Number Elected	1	Total Votes	227	UnderVoted Races:	0

COUNTY CLERK

No Candidate (NP)

JAMES NELSON (D) 186 No Candidate (NP)

Race Statistics

Registered Voters:	617	Ballots Cast:	231	Blank Race:	45
Race Turnout Percentage:	37.44 %	Possible Votes	231	OverVoted Races:	0
Number Elected	1	Total Votes	186	UnderVoted Races:	0

COUNTY TREASURER

No Candidate (NP)

VICTORIA HARPER (NP) 192 No Candidate (NP)

Race Statistics

Registered Voters:	617	Ballots Cast:	231	Blank Race:	39
Race Turnout Percentage:	37.44 %	Possible Votes	231	OverVoted Races:	0
Number Elected	1	Total Votes	192	UnderVoted Races:	0

COUNTY SHERIFF

No Candidate (NP)

JEFF STANDARD (D) 199 No Candidate (NP)

Registered Voters:	617	Ballots Cast:	231	Blank Race:	32
Race Turnout Percentage:	37.44 %	Possible Votes	231	OverVoted Races:	0
Number Elected	1	Total Votes	199	UnderVoted Races:	0





CANTON 7

REG SUPT (F/S)

No Candidate (NP)

DAVID A. DEMLER (D) 187 No Candidate (NP)

Race Statistics

Registered Voters:	617	Ballots Cast:	231	Blank Race:	44
Race Turnout Percentage:	37.44 %	Possible Votes	231	OverVoted Races:	0
Number Elected	1	Total Votes	187	UnderVoted Races:	0

COUNTY BOARD DIST 1

No Candidate (NP)

CRAIG A. MEDUS (D)	131
DELBERT D. PARSON (D)	133
ED HUGGINS (D)	131
DOUGLAS E. MANOCK (D)	130
No Candidate (NP)	

Race Statistics

Registered Voters:	617	Ballots Cast:	231	Blank Race:	36
Race Turnout Percentage:	37.44 %	Possible Votes	924	OverVoted Races:	0
Number Elected	4	Total Votes	195	UnderVoted Races:	255

CIRCUIT COURT JUDGE

STEVEN R. BORDNER (R)	112
JAMES H. HARRELL (D)	114
No Candidate (NP)	

Race Statistics

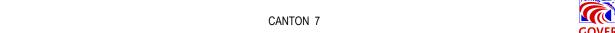
Registered Voters:	617	Ballots Cast:	231	Blank Race:	5
Race Turnout Percentage:	37.44 %	Possible Votes	231	OverVoted Races:	0
Number Elected	1	Total Votes	226	UnderVoted Races:	0

RETEN KILBRIDE

YES (NP)	154
NO (NP)	62

Race Statistics

Registered Voters:	617	Ballots Cast:	231	Blank Race:	15
Race Turnout Percentage:	37.44 %	Possible Votes	231	OverVoted Races:	0
Number Elected	1	Total Votes	216	UnderVoted Races:	0



41



CANTON 7

RETEN McDADE

YES (NP)	154
NO (NP)	51

Race Statistics

Registered Voters:	617	Ballots Cast:	231	Blank Race:	26
Race Turnout Percentage:	37.44 %	Possible Votes	231	OverVoted Races:	0
Number Elected	1	Total Votes	205	UnderVoted Races:	0

RETEN STOVERINK

YES (NP)	155
NO (NP)	46

Race Statistics

Registered Voters:	617	Ballots Cast:	231	Blank Race:	30
Race Turnout Percentage:	37.44 %	Possible Votes	231	OverVoted Races:	0
Number Elected	1	Total Votes	201	UnderVoted Races:	0

COUNTY SALES TAX

YES (NP)	90
NO (NP)	134

Race Statistics

Registered Voters:	617	Ballots Cast:	231	Blank Race:	7
Race Turnout Percentage:	37.44 %	Possible Votes	231	OverVoted Races:	0
Number Elected	1	Total Votes	224	UnderVoted Races:	0

CANTON RETAIL TAX

YES (NP)	81
NO (NP)	142

Race Statistics

Registered Voters:	595	Ballots Cast:	229	Blank Race:	5
Race Turnout Percentage:	38.49 %	Possible Votes	229	OverVoted Races:	1
Number Elected	1	Total Votes	224	UnderVoted Races:	0



CANTON 8

CONST AMENDMENT

YES (NP)	126
NO (NP)	79

Race Statistics

Registered Voters:	519	Ballots Cast:	241	Blank Race:	36
Race Turnout Percentage:	46.44 %	Possible Votes	241	OverVoted Races:	0
Number Elected	1	Total Votes	205	UnderVoted Races:	0

US SENATOR

MARK KIRK (R)	121
ALEXI GIANNOULIAS (D)	85
LeALAN JONES (G)	18
MIKE LABNO (LIB)	10
Write-in (NP)	0

Race Statistics

Registered Voters:	529	Ballots Cast:	241	Blank Race:	7
Race Turnout Percentage:	45.56 %	Possible Votes	241	OverVoted Races:	0
Number Elected	1	Total Votes	234	UnderVoted Races:	0

US SENATOR - UNEX

MARK KIRK (R)	105
ALEXI GIANNOULIAS (D)	83
LeALAN JONES (G)	21
MIKE LABNO (LIB)	9
Write-in (NP)	1

Race Statistics

Registered Voters:	529	Ballots Cast:	241	Blank Race:	22
Race Turnout Percentage:	45.56 %	Possible Votes	241	OverVoted Races:	0
Number Elected	1	Total Votes	219	UnderVoted Races:	0



CANTON 8

GOV/LT GOVERNOR

BRADY/PLUMMER (R)	119
QUINN/SIMON (D)	94
WHITNEY/CRAWFORD (G)	9
GREEN/RUTLEDGE (LIB)	5
COHEN/SWILLEY (IND)	9
Write-in (NP)	2

Race Statistics

Registered Voters:	519	Ballots Cast:	241	Blank Race:	3
Race Turnout Percentage:	46.44 %	Possible Votes	241	OverVoted Races:	0
Number Elected	1	Total Votes	238	UnderVoted Races:	0

ATTORNEY GENERAL

STEVE KIM (R)	71
LISA MADIGAN (D)	149
DAVID F. BLACK (G)	9
BILL MALAN (LIB)	8

Race Statistics

Registered Voters:	519	Ballots Cast:	241	Blank Race:	4
Race Turnout Percentage:	46.44 %	Possible Votes	241	OverVoted Races:	0
Number Elected	1	Total Votes	237	UnderVoted Races:	0

SECRETARY OF STATE

ROBERT ENRIQUEZ (R)	64
JESSE WHITE (D)	163
No Candidate (NP)	
JOSH HANSON (LIB)	9

Race Statistics

Registered Voters:	519	Ballots Cast:	241	Blank Race:	5
Race Turnout Percentage:	46.44 %	Possible Votes	241	OverVoted Races:	0
Number Elected	1	Total Votes	236	UnderVoted Races:	0



CANTON 8

COMPTROLLER

JUDY BAAR TOPINKA (R)	121
DAVID E. MILLER (D)	96
R. ERIKA SCHAFER (G)	7
JULIE FOX (LIB)	10

Race Statistics

Registered Voters:	519	Ballots Cast:	241	Blank Race:	6
Race Turnout Percentage:	46.44 %	Possible Votes	241	OverVoted Races:	1
Number Elected	1	Total Votes	235	UnderVoted Races:	0

TREASURER

DAN RUTHERFORD (R)	130
ROBIN KELLY (D)	94
SCOTT K. SUMMERS (G)	6
JAMES PAULY (LIB)	6

Race Statistics

Registered Voters:	519	Ballots Cast:	241	Blank Race:	5
Race Turnout Percentage:	46.44 %	Possible Votes	241	OverVoted Races:	0
Number Elected	1	Total Votes	236	UnderVoted Races:	0

17TH CONGRESS DIST

BOBBY SCHILLING (R)	101
PHIL HARE (D)	116
ROGER K. DAVIS (G)	19

Race Statistics

Registered Voters:	529	Ballots Cast:	241	Blank Race:	5
Race Turnout Percentage:	45.56 %	Possible Votes	241	OverVoted Races:	0
Number Elected	1	Total Votes	236	UnderVoted Races:	0

STATE SENATOR 46TH DIST

No Candidate (NP)

DAVID KOEHLER (D)	186
No Candidate (NP)	

Registered Voters:	519	Ballots Cast:	241	Blank Race:	55
Race Turnout Percentage:	46.44 %	Possible Votes	241	OverVoted Races:	0
Number Elected	1	Total Votes	186	UnderVoted Races:	0





CANTON 8

91ST REP DIST

MICHAEL D. UNES (R) 128
MICHAEL K. SMITH (D) 111
No Candidate (NP)

Race Statistics

Registered Voters:	519	Ballots Cast:	241	Blank Race:	2
Race Turnout Percentage:	46.44 %	Possible Votes	241	OverVoted Races:	0
Number Elected	1	Total Votes	239	UnderVoted Races:	0

COUNTY CLERK

No Candidate (NP)

JAMES NELSON (D) 193 No Candidate (NP)

Race Statistics

Registered Voters:	519	Ballots Cast:	241	Blank Race:	48
Race Turnout Percentage:	46.44 %	Possible Votes	241	OverVoted Races:	0
Number Elected	1	Total Votes	193	UnderVoted Races:	0

COUNTY TREASURER

No Candidate (NP)

VICTORIA HARPER (NP) 186 No Candidate (NP)

Race Statistics

Registered Voters:	519	Ballots Cast:	241	Blank Race:	55
Race Turnout Percentage:	46.44 %	Possible Votes	241	OverVoted Races:	0
Number Elected	1	Total Votes	186	UnderVoted Races:	0

COUNTY SHERIFF

No Candidate (NP)

JEFF STANDARD (D) 198 No Candidate (NP)

Registered Voters:	519	Ballots Cast:	241	Blank Race:	43
Race Turnout Percentage:	46.44 %	Possible Votes	241	OverVoted Races:	0
Number Elected	1	Total Votes	198	UnderVoted Races:	0





CANTON 8

REG SUPT (F/S)

No Candidate (NP)

DAVID A. DEMLER (D) 187

No Candidate (NP)

Race Statistics

Registered Voters:	519	Ballots Cast:	241	Blank Race:	54
Race Turnout Percentage:	46.44 %	Possible Votes	241	OverVoted Races:	0
Number Elected	1	Total Votes	187	UnderVoted Races:	0

COUNTY BOARD DIST 3

No Candidate (NP)

STEVE CONKLIN (D)	149
()	
JOHN E. TAYLOR (D)	129
JOHN E. TATLON (D)	123
	400
NEIL WILLIAMS (D)	132
()	
LARRY G. TAFF (D)	124
LAIRIT O. IAIT (D)	127
N O ELL (ND)	
No Candidate (NP)	

Race Statistics

Registered Voters:	519	Ballots Cast:	241	Blank Race:	54
Race Turnout Percentage:	46.44 %	Possible Votes	964	OverVoted Races:	0
Number Elected	4	Total Votes	187	UnderVoted Races:	214

CIRCUIT COURT JUDGE

STEVEN R. BORDNER (R)	142
JAMES H. HARRELL (D)	83
No Candidate (NP)	

Race Statistics

Registered Voters:	519	Ballots Cast:	241	Blank Race:	16
Race Turnout Percentage:	46.44 %	Possible Votes	241	OverVoted Races:	0
Number Elected	1	Total Votes	225	UnderVoted Races:	0

RETEN KILBRIDE

YES (NP)	131
NO (NP)	80

Race Statistics

Registered Voters:	519	Ballots Cast:	241	Blank Race:	30
Race Turnout Percentage:	46.44 %	Possible Votes	241	OverVoted Races:	0
Number Elected	1	Total Votes	211	UnderVoted Races:	0



CANTON 8

RETEN McDADE

YES (NP)	141
NO (NP)	57

Race Statistics

Registered Voters:	519	Ballots Cast:	241	Blank Race:	42
Race Turnout Percentage:	46.44 %	Possible Votes	241	OverVoted Races:	1
Number Elected	1	Total Votes	199	UnderVoted Races:	0

RETEN STOVERINK

YES (NP)	148
NO (NP)	45

Race Statistics

Registered Voters:	519	Ballots Cast:	241	Blank Race:	48
Race Turnout Percentage:	46.44 %	Possible Votes	241	OverVoted Races:	0
Number Elected	1	Total Votes	193	UnderVoted Races:	0

COUNTY SALES TAX

YES (NP)	89
NO (NP)	142

Race Statistics

Registered Voters:	519	Ballots Cast:	241	Blank Race:	10
Race Turnout Percentage:	46.44 %	Possible Votes	241	OverVoted Races:	0
Number Elected	1	Total Votes	231	UnderVoted Races:	0

CANTON RETAIL TAX

YES (NP)	80
NO (NP)	121

Race Statistics

Registered Voters:	461	Ballots Cast:	209	Blank Race:	8
Race Turnout Percentage:	45.34 %	Possible Votes	209	OverVoted Races:	0
Number Elected	1	Total Votes	201	UnderVoted Races:	0



CANTON 9

CONST AMENDMENT

YES (NP)	58
NO (NP)	34

Race Statistics

Registered Voters:	182	Ballots Cast:	104	Blank Race:	12
Race Turnout Percentage:	57.14%	Possible Votes	104	OverVoted Races:	0
Number Elected	1	Total Votes	92	UnderVoted Races:	0

US SENATOR

MARK KIRK (R)	41
ALEXI GIANNOULIAS (D)	53
LeALAN JONES (G)	8
MIKE LABNO (LIB)	1
Write-in (NP)	0

Race Statistics

Registered Voters:	184	Ballots Cast:	105	Blank Race:	2
Race Turnout Percentage:	57.07%	Possible Votes	105	OverVoted Races:	0
Number Elected	1	Total Votes	103	UnderVoted Races:	0

US SENATOR - UNEX

MARK KIRK (R)	40
ALEXI GIANNOULIAS (D)	55
LeALAN JONES (G)	8
MIKE LABNO (LIB)	0
Write-in (NP)	0

Race Statistics

Registered Voters:	184	Ballots Cast:	105	Blank Race:	2
Race Turnout Percentage:	57.07%	Possible Votes	105	OverVoted Races:	0
Number Elected	1	Total Votes	103	UnderVoted Races:	0



CANTON 9

GOV/LT GOVERNOR

BRADY/PLUMMER (R)	43
QUINN/SIMON (D)	53
WHITNEY/CRAWFORD (G)	4
GREEN/RUTLEDGE (LIB)	1
COHEN/SWILLEY (IND)	3
Write-in (NP)	0

Race Statistics

Registered Voters:	182	Ballots Cast:	104	Blank Race:	0
Race Turnout Percentage:	57.14 %	Possible Votes	104	OverVoted Races:	0
Number Elected	1	Total Votes	104	UnderVoted Races:	0

ATTORNEY GENERAL

STEVE KIM (R)	22
LISA MADIGAN (D)	75
DAVID F. BLACK (G)	4
BILL MALAN (LIB)	2

Race Statistics

Registered Voters:	182	Ballots Cast:	104	Blank Race:	1
Race Turnout Percentage:	57.14%	Possible Votes	104	OverVoted Races:	0
Number Elected	1	Total Votes	103	UnderVoted Races:	0

SECRETARY OF STATE

ROBERT ENRIQUEZ (R)	20
JESSE WHITE (D)	80
No Candidate (NP)	
JOSH HANSON (LIB)	1

Race Statistics

Registered Voters:	182	Ballots Cast:	104	Blank Race:	3
Race Turnout Percentage:	57.14%	Possible Votes	104	OverVoted Races:	0
Number Elected	1	Total Votes	101	UnderVoted Races:	0



CANTON 9

COMPTROLLER

JUDY BAAR TOPINKA (R)	37
DAVID E. MILLER (D)	57
R. ERIKA SCHAFER (G)	4
JULIE FOX (LIB)	4

Race Statistics

Registered Voters:	182	Ballots Cast:	104	Blank Race:	2
Race Turnout Percentage:	57.14%	Possible Votes	104	OverVoted Races:	0
Number Elected	1	Total Votes	102	UnderVoted Races:	0

TREASURER

DAN RUTHERFORD (R)	44
ROBIN KELLY (D)	53
SCOTT K. SUMMERS (G)	4
JAMES PAULY (LIB)	1

Race Statistics

Registered Voters:	182	Ballots Cast:	104	Blank Race:	2
Race Turnout Percentage:	57.14%	Possible Votes	104	OverVoted Races:	0
Number Elected	1	Total Votes	102	UnderVoted Races:	0

17TH CONGRESS DIST

BOBBY SCHILLING (R)	38
PHIL HARE (D)	63
ROGER K. DAVIS (G)	4

Race Statistics

Registered Voters:	184	Ballots Cast:	105	Blank Race:	0
Race Turnout Percentage:	57.07 %	Possible Votes	105	OverVoted Races:	0
Number Elected	1	Total Votes	105	UnderVoted Races:	0

STATE SENATOR 46TH DIST

No Candidate (NP)

DAVID KOEHLER (D)	84
No Candidate (NP)	

Registered Voters:	182	Ballots Cast:	104	Blank Race:	20
Race Turnout Percentage:	57.14 %	Possible Votes	104	OverVoted Races:	0
Number Elected	1	Total Votes	84	UnderVoted Races:	0





CANTON 9

91ST REP DIST

MICHAEL D. UNES (R) 50
MICHAEL K. SMITH (D) 54
No Candidate (NP)

Race Statistics

Registered Voters:	182	Ballots Cast:	104	Blank Race:	0
Race Turnout Percentage:	57.14%	Possible Votes	104	OverVoted Races:	0
Number Elected	1	Total Votes	104	UnderVoted Races:	0

COUNTY CLERK

No Candidate (NP)

JAMES NELSON (D) 83 No Candidate (NP)

Race Statistics

Registered Voters:	182	Ballots Cast:	104	Blank Race:	21
Race Turnout Percentage:	57.14%	Possible Votes	104	OverVoted Races:	0
Number Elected	1	Total Votes	83	UnderVoted Races:	0

COUNTY TREASURER

No Candidate (NP)

VICTORIA HARPER (NP) 85
No Candidate (NP)

Race Statistics

Registered Voters:	182	Ballots Cast:	104	Blank Race:	19
Race Turnout Percentage:	57.14%	Possible Votes	104	OverVoted Races:	0
Number Elected	1	Total Votes	85	UnderVoted Races:	0

COUNTY SHERIFF

No Candidate (NP)

JEFF STANDARD (D) 89 No Candidate (NP)

Registered Voters:	182	Ballots Cast:	104	Blank Race:	15
Race Turnout Percentage:	57.14%	Possible Votes	104	OverVoted Races:	0
Number Elected	1	Total Votes	89	UnderVoted Races:	0





CANTON 9

REG SUPT (F/S)

No Candidate (NP)

DAVID A. DEMLER (D) 86
No Candidate (NP)

Race Statistics

Registered Voters:	182	Ballots Cast:	104	Blank Race:	18
Race Turnout Percentage:	57.14%	Possible Votes	104	OverVoted Races:	0
Number Elected	1	Total Votes	86	UnderVoted Races:	0

COUNTY BOARD DIST 3

No Candidate (NP)

• •	
STEVE CONKLIN (D)	65
JOHN E. TAYLOR (D)	56
NEIL WILLIAMS (D)	55
LARRY G. TAFF (D)	60
No Candidate (NP)	

Race Statistics

Registered Voters:	182	Ballots Cast:	104	Blank Race:	17
Race Turnout Percentage:	57.14%	Possible Votes	416	OverVoted Races:	0
Number Elected	4	Total Votes	87	UnderVoted Races:	112

CIRCUIT COURT JUDGE

STE	EVEN R. BORDNER (R)	40
JAN	IES H. HARRELL (D)	60
No (^andidata (NP)	

Race Statistics

Registered Voters:	182	Ballots Cast:	104	Blank Race:	4
Race Turnout Percentage:	57.14%	Possible Votes	104	OverVoted Races:	0
Number Elected	1	Total Votes	100	UnderVoted Races:	0

RETEN KILBRIDE

YES (NP)	69
NO (NP)	28

Registered Voters:	182	Ballots Cast:	104	Blank Race:	7
Race Turnout Percentage:	57.14%	Possible Votes	104	OverVoted Races:	0
Number Elected	1	Total Votes	97	UnderVoted Races:	0



CANTON 9

RETEN McDADE

YES (NP)	67
NO (NP)	26

Race Statistics

Registered Voters:	182	Ballots Cast:	104	Blank Race:	11
Race Turnout Percentage:	57.14%	Possible Votes	104	OverVoted Races:	0
Number Elected	1	Total Votes	93	UnderVoted Races:	0

RETEN STOVERINK

YES (NP)	63
NO (NP)	27

Race Statistics

Registered Voters:	182	Ballots Cast:	104	Blank Race:	14
Race Turnout Percentage:	57.14%	Possible Votes	104	OverVoted Races:	0
Number Elected	1	Total Votes	90	UnderVoted Races:	0

COUNTY SALES TAX

YES (NP)	33
NO (NP)	66

Race Statistics

Registered Voters:	182	Ballots Cast:	104	Blank Race:	5
Race Turnout Percentage:	57.14 %	Possible Votes	104	OverVoted Races:	0
Number Elected	1	Total Votes	99	UnderVoted Races:	0

CANTON RETAIL TAX

YES (NP)	0
NO (NP)	0

Race Statistics

Registered Voters:		Ballots Cast:	Blank Race:
Race Turnout Percentage:	%	Possible Votes	OverVoted Races:
Number Elected		Total Votes	UnderVoted Races:



CANTON 10

CONST AMENDMENT

YES (NP)	133
NO (NP)	102

Race Statistics

Registered Voters:	581	Ballots Cast:	247	Blank Race:	12
Race Turnout Percentage:	42.51%	Possible Votes	247	OverVoted Races:	0
Number Elected	1	Total Votes	235	UnderVoted Races:	0

US SENATOR

MARK KIRK (R)	94
ALEXI GIANNOULIAS (D)	114
LeALAN JONES (G)	18
MIKE LABNO (LIB)	10
Write-in (NP)	1

Race Statistics

Registered Voters:	595	Ballots Cast:	247	Blank Race:	10
Race Turnout Percentage:	41.51%	Possible Votes	247	OverVoted Races:	0
Number Elected	1	Total Votes	237	UnderVoted Races:	0

US SENATOR - UNEX

MARK KIRK (R)	93
ALEXI GIANNOULIAS (D)	109
LeALAN JONES (G)	20
MIKE LABNO (LIB)	7
Write-in (NP)	1

Race Statistics

Registered Voters:	595	Ballots Cast:	247	Blank Race:	17
Race Turnout Percentage:	41.51%	Possible Votes	247	OverVoted Races:	0
Number Elected	1	Total Votes	230	UnderVoted Races:	0



CANTON 10

GOV/LT GOVERNOR

BRADY/PLUMMER (R)	87
QUINN/SIMON (D)	126
WHITNEY/CRAWFORD (G)	18
GREEN/RUTLEDGE (LIB)	2
COHEN/SWILLEY (IND)	9
Write-in (NP)	0

Race Statistics

Registered Voters:	581	Ballots Cast:	247	Blank Race:	3
Race Turnout Percentage:	42.51 %	Possible Votes	247	OverVoted Races:	2
Number Elected	1	Total Votes	244	UnderVoted Races:	0

ATTORNEY GENERAL

STEVE KIM (R)	49
LISA MADIGAN (D)	179
DAVID F. BLACK (G)	7
BILL MALAN (LIB)	8

Race Statistics

Registered Voters:	581	Ballots Cast:	247	Blank Race:	4
Race Turnout Percentage:	42.51%	Possible Votes	247	OverVoted Races:	0
Number Elected	1	Total Votes	243	UnderVoted Races:	0

SECRETARY OF STATE

ROBERT ENRIQUEZ (R)	43
JESSE WHITE (D)	192
No Candidate (NP)	
JOSH HANSON (LIB)	9

Race Statistics

Registered Voters:	581	Ballots Cast:	247	Blank Race:	3
Race Turnout Percentage:	42.51%	Possible Votes	247	OverVoted Races:	0
Number Elected	1	Total Votes	244	UnderVoted Races:	0



CANTON 10

COMPTROLLER

JUDY BAAR TOPINKA (R)	106
DAVID E. MILLER (D)	115
R. ERIKA SCHAFER (G)	10
JULIE FOX (LIB)	11

Race Statistics

Registered Voters:	581	Ballots Cast:	247	Blank Race:	5
Race Turnout Percentage:	42.51%	Possible Votes	247	OverVoted Races:	0
Number Elected	1	Total Votes	242	UnderVoted Races:	0

TREASURER

DAN RUTHERFORD (R)	98
ROBIN KELLY (D)	123
SCOTT K. SUMMERS (G)	14
JAMES PAULY (LIB)	8

Race Statistics

Registered Voters:	581	Ballots Cast:	247	Blank Race:	4
Race Turnout Percentage:	42.51%	Possible Votes	247	OverVoted Races:	0
Number Elected	1	Total Votes	243	UnderVoted Races:	0

17TH CONGRESS DIST

BOBBY SCHILLING (R)	72
PHIL HARE (D)	158
ROGER K. DAVIS (G)	15

Race Statistics

Registered Voters:	595	Ballots Cast:	247	Blank Race:	2
Race Turnout Percentage:	41.51%	Possible Votes	247	OverVoted Races:	0
Number Elected	1	Total Votes	245	UnderVoted Races:	0

STATE SENATOR 46TH DIST

No Candidate (NP)

DAVID KOEHLER (D)	218
No Candidate (NP)	

Race Statistics

Registered Voters:	581	Ballots Cast:	247	Blank Race:	29
Race Turnout Percentage:	42.51 %	Possible Votes	247	OverVoted Races:	0
Number Elected	1	Total Votes	218	UnderVoted Races:	0



CANTON 10

91ST REP DIST

MICHAEL D. UNES (R) 87
MICHAEL K. SMITH (D) 157

No Candidate (NP)

Race Statistics

Registered Voters:	581	Ballots Cast:	247	Blank Race:	3
Race Turnout Percentage:	42.51 %	Possible Votes	247	OverVoted Races:	0
Number Elected	1	Total Votes	244	UnderVoted Races:	0

COUNTY CLERK

No Candidate (NP)

JAMES NELSON (D) 226 No Candidate (NP)

Race Statistics

Registered Voters:	581	Ballots Cast:	247	Blank Race:	21
Race Turnout Percentage:	42.51%	Possible Votes	247	OverVoted Races:	0
Number Elected	1	Total Votes	226	UnderVoted Races:	0

COUNTY TREASURER

No Candidate (NP)

VICTORIA HARPER (NP) 214

No Candidate (NP)

Race Statistics

Registered Voters:	581	Ballots Cast:	247	Blank Race:	33
Race Turnout Percentage:	42.51%	Possible Votes	247	OverVoted Races:	0
Number Elected	1	Total Votes	214	UnderVoted Races:	0

COUNTY SHERIFF

No Candidate (NP)

JEFF STANDARD (D) 226 No Candidate (NP)

Registered Voters:	581	Ballots Cast:	247	Blank Race:	21
Race Turnout Percentage:	42.51%	Possible Votes	247	OverVoted Races:	0
Number Elected	1	Total Votes	226	UnderVoted Races:	0



CANTON 10

REG SUPT (F/S)

No Candidate (NP)

DAVID A. DEMLER (D) 213

No Candidate (NP)

Race Statistics

Registered Voters:	581	Ballots Cast:	247	Blank Race:	34
Race Turnout Percentage:	42.51%	Possible Votes	247	OverVoted Races:	0
Number Elected	1	Total Votes	213	UnderVoted Races:	0

COUNTY BOARD DIST 1

No Candidate (NP)

CRAIG A. MEDUS (D)	152
DELBERT D. PARSON (D)	151
ED HUGGINS (D)	139
DOUGLAS E. MANOCK (D)	143
No Candidate (NP)	

Race Statistics

Registered Voters:	581	Ballots Cast:	247	Blank Race:	32
Race Turnout Percentage:	42.51%	Possible Votes	988	OverVoted Races:	0
Number Elected	4	Total Votes	215	UnderVoted Races:	275

CIRCUIT COURT JUDGE

STEVEN R. BORDNER (R) 119

JAMES H. HARRELL (D) 122

No Candidate (NP)

Race Statistics

Registered Voters:	581	Ballots Cast:	247	Blank Race:	6
Race Turnout Percentage:	42.51%	Possible Votes	247	OverVoted Races:	0
Number Elected	1	Total Votes	241	UnderVoted Races:	0

RETEN KILBRIDE

YES (NP) 164 NO (NP) 64

Registered Voters:	581	Ballots Cast:	247	Blank Race:	19
Race Turnout Percentage:	42.51%	Possible Votes	247	OverVoted Races:	0
Number Elected	1	Total Votes	228	UnderVoted Races:	0





CANTON 10

RETEN McDADE

YES (NP)	163
NO (NP)	59

Race Statistics

Registered Voters:	581	Ballots Cast:	247	Blank Race:	25
Race Turnout Percentage:	42.51%	Possible Votes	247	OverVoted Races:	0
Number Elected	1	Total Votes	222	UnderVoted Races:	0

RETEN STOVERINK

YES (NP)	167
NO (NP)	53

Race Statistics

Registered Voters:	581	Ballots Cast:	247	Blank Race:	27
Race Turnout Percentage:	42.51%	Possible Votes	247	OverVoted Races:	0
Number Elected	1	Total Votes	220	UnderVoted Races:	0

COUNTY SALES TAX

YES (NP)	104
NO (NP)	137

Race Statistics

Registered Voters:	581	Ballots Cast:	247	Blank Race:	6
Race Turnout Percentage:	42.51%	Possible Votes	247	OverVoted Races:	0
Number Elected	1	Total Votes	241	UnderVoted Races:	0

CANTON RETAIL TAX

YES (NP)	91
NO (NP)	142

Race Statistics

Registered Voters:	570	Ballots Cast:	239	Blank Race:	5
Race Turnout Percentage:	41.93%	Possible Votes	239	OverVoted Races:	1
Number Elected	1	Total Votes	234	UnderVoted Races:	0



ASTORIA 1

CONST AMENDMENT

YES (NP)	138
NO (NP)	89

Race Statistics

Registered Voters:	545	Ballots Cast:	244	Blank Race:	17
Race Turnout Percentage:	44.77 %	Possible Votes	244	OverVoted Races:	0
Number Elected	1	Total Votes	227	UnderVoted Races:	0

US SENATOR

MARK KIRK (R)	140
ALEXI GIANNOULIAS (D)	79
LeALAN JONES (G)	14
MIKE LABNO (LIB)	5
Write-in (NP)	1

Race Statistics

Registered Voters:	555	Ballots Cast:	245	Blank Race:	6
Race Turnout Percentage:	44.14 %	Possible Votes	245	OverVoted Races:	0
Number Elected	1	Total Votes	239	UnderVoted Races:	0

US SENATOR - UNEX

MARK KIRK (R)	134
ALEXI GIANNOULIAS (D)	80
LeALAN JONES (G)	14
MIKE LABNO (LIB)	5
Write-in (NP)	2

Race Statistics

Registered Voters:	555	Ballots Cast:	245	Blank Race:	10
Race Turnout Percentage:	44.14%	Possible Votes	245	OverVoted Races:	0
Number Elected	1	Total Votes	235	UnderVoted Races:	0



ASTORIA 1

GOV/LT GOVERNOR

BRADY/PLUMMER (R)	143
QUINN/SIMON (D)	76
WHITNEY/CRAWFORD (G)	8
GREEN/RUTLEDGE (LIB)	6
COHEN/SWILLEY (IND)	9
Write-in (NP)	0

Race Statistics

Registered Voters:	545	Ballots Cast:	244	Blank Race:	2
Race Turnout Percentage:	44.77 %	Possible Votes	244	OverVoted Races:	0
Number Elected	1	Total Votes	242	UnderVoted Races:	0

ATTORNEY GENERAL

STEVE KIM (R)	76
LISA MADIGAN (D)	156
DAVID F. BLACK (G)	8
BILL MALAN (LIB)	3

Race Statistics

Registered Voters:	545	Ballots Cast:	244	Blank Race:	0
Race Turnout Percentage:	44.77 %	Possible Votes	244	OverVoted Races:	1
Number Elected	1	Total Votes	244	UnderVoted Races:	0

SECRETARY OF STATE

ROBERT ENRIQUEZ (R)	66
JESSE WHITE (D)	169
No Candidate (NP)	
JOSH HANSON (LIB)	6

Race Statistics

Registered Voters:	545	Ballots Cast:	244	Blank Race:	3
Race Turnout Percentage:	44.77 %	Possible Votes	244	OverVoted Races:	0
Number Elected	1	Total Votes	241	UnderVoted Races:	0



ASTORIA 1

COMPTROLLER

JUDY BAAR TOPINKA (R)	146
DAVID E. MILLER (D)	73
R. ERIKA SCHAFER (G)	13
JULIE FOX (LIB)	10

Race Statistics

Registered Voters:	545	Ballots Cast:	244	Blank Race:	2
Race Turnout Percentage:	44.77 %	Possible Votes	244	OverVoted Races:	0
Number Elected	1	Total Votes	242	UnderVoted Races:	0

TREASURER

DAN RUTHERFORD (R)	133
ROBIN KELLY (D)	86
SCOTT K. SUMMERS (G)	14
JAMES PAULY (LIB)	4

Race Statistics

Registered Voters:	545	Ballots Cast:	244	Blank Race:	7
Race Turnout Percentage:	44.77 %	Possible Votes	244	OverVoted Races:	0
Number Elected	1	Total Votes	237	UnderVoted Races:	0

17TH CONGRESS DIST

BOBBY SCHILLING (R)	122
PHIL HARE (D)	103
ROGER K. DAVIS (G)	18

Race Statistics

Registered Voters:	555	Ballots Cast:	245	Blank Race:	2
Race Turnout Percentage:	44.14 %	Possible Votes	245	OverVoted Races:	0
Number Elected	1	Total Votes	243	UnderVoted Races:	0

94TH REP DIST

RICH MYERS (R)	181
EARL W. GODT II (D)	59
No Candidate (NP)	

Race Statistics

Registered Voters:	545	Ballots Cast:	244	Blank Race:	4
Race Turnout Percentage:	44.77 %	Possible Votes	244	OverVoted Races:	0
Number Elected	1	Total Votes	240	UnderVoted Races:	0



ASTORIA 1

COUNTY CLERK

No Candidate (NP)

JAMES NELSON (D) 199

No Candidate (NP)

Race Statistics

Registered Voters:	545	Ballots Cast:	244	Blank Race:	45
Race Turnout Percentage:	44.77 %	Possible Votes	244	OverVoted Races:	0
Number Elected	1	Total Votes	199	UnderVoted Races:	0

COUNTY TREASURER

No Candidate (NP)

VICTORIA HARPER (NP) 210 No Candidate (NP)

Race Statistics

Registered Voters:	545	Ballots Cast:	244	Blank Race:	34
Race Turnout Percentage:	44.77 %	Possible Votes	244	OverVoted Races:	0
Number Elected	1	Total Votes	210	UnderVoted Races:	0

COUNTY SHERIFF

No Candidate (NP)

JEFF STANDARD (D) 205

No Candidate (NP)

Race Statistics

Registered Voters:	545	Ballots Cast:	244	Blank Race:	39
Race Turnout Percentage:	44.77 %	Possible Votes	244	OverVoted Races:	0
Number Elected	1	Total Votes	205	UnderVoted Races:	0

REG SUPT (F/S)

No Candidate (NP)

DAVID A. DEMLER (D) 195 No Candidate (NP)

Race Statistics

Registered Voters:	545	Ballots Cast:	244	Blank Race:	49
Race Turnout Percentage:	44.77 %	Possible Votes	244	OverVoted Races:	0
Number Elected	1	Total Votes	195	UnderVoted Races:	0



BUSINESS SYSTEMS

ASTORIA 1

COUNTY BOARD DIST 2

No Candidate (NP)

VICKI SUE HOKE (D)	137
BOB BUCHER (D)	175
GARRY HENSLEY (D)	121

No Candidate (NP)

Race Statistics

Registered Voters:	545	Ballots Cast:	244	Blank Race:	30
Race Turnout Percentage:	44.77 %	Possible Votes	732	OverVoted Races:	0
Number Elected	3	Total Votes	214	UnderVoted Races:	209

CIRCUIT COURT JUDGE

STEVEN R. BORDNER (R)	157
JAMES H. HARRELL (D)	78
No Candidate (NP)	

Race Statistics

Registered Voters:	545	Ballots Cast:	244	Blank Race:	9
Race Turnout Percentage:	44.77 %	Possible Votes	244	OverVoted Races:	0
Number Elected	1	Total Votes	235	UnderVoted Races:	0

RETEN KILBRIDE

YES (NP)	153
NO (NP)	70

Race Statistics

Registered Voters:	545	Ballots Cast:	244	Blank Race:	21
Race Turnout Percentage:	44.77 %	Possible Votes	244	OverVoted Races:	0
Number Elected	1	Total Votes	223	UnderVoted Races:	0

RETEN McDADE

YES (NP)	154
NO (NP)	59

Race Statistics

Registered Voters:	545	Ballots Cast:	244	Blank Race:	30
Race Turnout Percentage:	44.77 %	Possible Votes	244	OverVoted Races:	1
Number Elected	1	Total Votes	214	UnderVoted Races:	0



ASTORIA 1

RETEN STOVERINK

YES (NP)	152
NO (NP)	59

Race Statistics

Registered Voters:	545	Ballots Cast:	244	Blank Race:	33
Race Turnout Percentage:	44.77 %	Possible Votes	244	OverVoted Races:	0
Number Elected	1	Total Votes	211	UnderVoted Races:	0

COUNTY SALES TAX

YES (NP)	107
NO (NP)	122

Race Statistics

Registered Voters:	545	Ballots Cast:	244	Blank Race:	15
Race Turnout Percentage:	44.77 %	Possible Votes	244	OverVoted Races:	0
Number Elected	1	Total Votes	229	UnderVoted Races:	0



ASTORIA 2

CONST AMENDMENT

YES (NP)	89
NO (NP)	76

Race Statistics

Registered Voters:	432	Ballots Cast:	173	Blank Race:	8
Race Turnout Percentage:	40.05%	Possible Votes	173	OverVoted Races:	0
Number Elected	1	Total Votes	165	UnderVoted Races:	0

US SENATOR

MARK KIRK (R)	98
ALEXI GIANNOULIAS (D)	58
LeALAN JONES (G)	12
MIKE LABNO (LIB)	4
Write-in (NP)	0

Race Statistics

Registered Voters:	435	Ballots Cast:	175	Blank Race:	3
Race Turnout Percentage:	40.23 %	Possible Votes	175	OverVoted Races:	0
Number Elected	1	Total Votes	172	UnderVoted Races:	0

US SENATOR - UNEX

MARK KIRK (R)	88
ALEXI GIANNOULIAS (D)	60
LeALAN JONES (G)	15
MIKE LABNO (LIB)	2
Write-in (NP)	0

Race Statistics

Registered Voters:	435	Ballots Cast:	175	Blank Race:	10
Race Turnout Percentage:	40.23 %	Possible Votes	175	OverVoted Races:	0
Number Elected	1	Total Votes	165	UnderVoted Races:	0



ASTORIA 2

GOV/LT GOVERNOR

BRADY/PLUMMER (R)	92
QUINN/SIMON (D)	68
WHITNEY/CRAWFORD (G)	7
GREEN/RUTLEDGE (LIB)	1
COHEN/SWILLEY (IND)	5
Write-in (NP)	0

Race Statistics

Registered Voters:	432	Ballots Cast:	173	Blank Race:	0
Race Turnout Percentage:	40.05%	Possible Votes	173	OverVoted Races:	0
Number Elected	1	Total Votes	173	UnderVoted Races:	0

ATTORNEY GENERAL

STEVE KIM (R)	46
LISA MADIGAN (D)	115
DAVID F. BLACK (G)	7
BILL MALAN (LIB)	3

Race Statistics

Registered Voters:	432	Ballots Cast:	173	Blank Race:	2
Race Turnout Percentage:	40.05%	Possible Votes	173	OverVoted Races:	0
Number Elected	1	Total Votes	171	UnderVoted Races:	0

SECRETARY OF STATE

ROBERT ENRIQUEZ (R)	42
JESSE WHITE (D)	122
No Candidate (NP)	
JOSH HANSON (LIB)	5

Race Statistics

Registered Voters:	432	Ballots Cast:	173	Blank Race:	4
Race Turnout Percentage:	40.05%	Possible Votes	173	OverVoted Races:	0
Number Elected	1	Total Votes	169	UnderVoted Races:	0



ASTORIA 2

COMPTROLLER

JUDY BAAR TOPINKA (R)	107
DAVID E. MILLER (D)	56
R. ERIKA SCHAFER (G)	3
JULIE FOX (LIB)	3

Race Statistics

Registered Voters:	432	Ballots Cast:	173	Blank Race:	4
Race Turnout Percentage:	40.05%	Possible Votes	173	OverVoted Races:	0
Number Elected	1	Total Votes	169	UnderVoted Races:	0

TREASURER

DAN RUTHERFORD (R)	95
ROBIN KELLY (D)	67
SCOTT K. SUMMERS (G)	4
JAMES PAULY (LIB)	5

Race Statistics

Registered Voters:	432	Ballots Cast:	173	Blank Race:	2
Race Turnout Percentage:	40.05%	Possible Votes	173	OverVoted Races:	0
Number Elected	1	Total Votes	171	UnderVoted Races:	0

17TH CONGRESS DIST

BOBBY SCHILLING (R)	83
PHIL HARE (D)	77
ROGER K. DAVIS (G)	15

Race Statistics

Registered Voters:	435	Ballots Cast:	175	Blank Race:	0
Race Turnout Percentage:	40.23 %	Possible Votes	175	OverVoted Races:	0
Number Elected	1	Total Votes	175	UnderVoted Races:	0

94TH REP DIST

RICH MYERS (R)	124
EARL W. GODT II (D)	48
No Candidate (NP)	

Race Statistics

Registered Voters:	432	Ballots Cast:	173	Blank Race:	1
Race Turnout Percentage:	40.05%	Possible Votes	173	OverVoted Races:	0
Number Elected	1	Total Votes	172	UnderVoted Races:	0



ASTORIA 2

COUNTY CLERK

No Candidate (NP)

JAMES NELSON (D) 146

No Candidate (NP)

Race Statistics

Registered Voters:	432	Ballots Cast:	173	Blank Race:	27
Race Turnout Percentage:	40.05%	Possible Votes	173	OverVoted Races:	0
Number Elected	1	Total Votes	146	UnderVoted Races:	0

COUNTY TREASURER

No Candidate (NP)

VICTORIA HARPER (NP) 153 No Candidate (NP)

Race Statistics

Registered Voters:	432	Ballots Cast:	173	Blank Race:	20
Race Turnout Percentage:	40.05%	Possible Votes	173	OverVoted Races:	0
Number Elected	1	Total Votes	153	UnderVoted Races:	0

COUNTY SHERIFF

No Candidate (NP)

JEFF STANDARD (D) 150 No Candidate (NP)

Race Statistics

Registered Voters:	432	Ballots Cast:	173	Blank Race:	23
Race Turnout Percentage:	40.05%	Possible Votes	173	OverVoted Races:	0
Number Elected	1	Total Votes	150	UnderVoted Races:	0

REG SUPT (F/S)

No Candidate (NP)

DAVID A. DEMLER (D) 147 No Candidate (NP)

Race Statistics

Registered Voters:	432	Ballots Cast:	173	Blank Race:	26
Race Turnout Percentage:	40.05%	Possible Votes	173	OverVoted Races:	0
Number Elected	1	Total Votes	147	UnderVoted Races:	0



ASTORIA 2

COUNTY BOARD DIST 2

No Candidate (NP)

VICKI SUE HOKE (D)	107
BOB BUCHER (D)	125
GARRY HENSLEY (D)	88

No Candidate (NP)

Race Statistics

Registered Voters:	432	Ballots Cast:	173	Blank Race:	23
Race Turnout Percentage:	40.05 %	Possible Votes	519	OverVoted Races:	0
Number Elected	3	Total Votes	150	UnderVoted Races:	130

CIRCUIT COURT JUDGE

STEVEN R. BORDNER (R)	102
JAMES H. HARRELL (D)	68
No Candidate (NP)	

Race Statistics

Registered Voters:	432	Ballots Cast:	173	Blank Race:	3
Race Turnout Percentage:	40.05%	Possible Votes	173	OverVoted Races:	0
Number Elected	1	Total Votes	170	UnderVoted Races:	0

RETEN KILBRIDE

YES (NP)	?)	119
NO (NP)		43

Race Statistics

Registered Voters:	432	Ballots Cast:	173	Blank Race:	11
Race Turnout Percentage:	40.05%	Possible Votes	173	OverVoted Races:	0
Number Elected	1	Total Votes	162	UnderVoted Races:	0

RETEN McDADE

YES (NP)	111
NO (NP)	45

Registered Voters:	432	Ballots Cast:	173	Blank Race:	17
Race Turnout Percentage:	40.05%	Possible Votes	173	OverVoted Races:	0
Number Elected	1	Total Votes	156	UnderVoted Races:	0





ASTORIA 2

RETEN STOVERINK

YES (NP)	113
NO (NP)	43

Race Statistics

Registered Voters:	432	Ballots Cast:	173	Blank Race:	17
Race Turnout Percentage:	40.05%	Possible Votes	173	OverVoted Races:	0
Number Elected	1	Total Votes	156	UnderVoted Races:	0

COUNTY SALES TAX

YES (NP)	80
NO (NP)	89

Race Statistics

Registered Voters:	432	Ballots Cast:	173	Blank Race:	4
Race Turnout Percentage:	40.05%	Possible Votes	173	OverVoted Races:	0
Number Elected	1	Total Votes	169	UnderVoted Races:	0



BANNER

CONST AMENDMENT

YES (NP)	73
NO (NP)	45

Race Statistics

Registered Voters:	274	Ballots Cast:	132	Blank Race:	14
Race Turnout Percentage:	48.18 %	Possible Votes	132	OverVoted Races:	0
Number Elected	1	Total Votes	118	UnderVoted Races:	0

US SENATOR

MARK KIRK (R)	52
ALEXI GIANNOULIAS (D)	62
LeALAN JONES (G)	13
MIKE LABNO (LIB)	3
Write-in (NP)	0

Race Statistics

Registered Voters:	285	Ballots Cast:	132	Blank Race:	2
Race Turnout Percentage:	46.32 %	Possible Votes	132	OverVoted Races:	0
Number Elected	1	Total Votes	130	UnderVoted Races:	0

US SENATOR - UNEX

MARK KIRK (R)	48
ALEXI GIANNOULIAS (D)	65
LeALAN JONES (G)	12
MIKE LABNO (LIB)	3
Write-in (NP)	0

Race Statistics

Registered Voters:	285	Ballots Cast:	132	Blank Race:	4
Race Turnout Percentage:	46.32 %	Possible Votes	132	OverVoted Races:	0
Number Elected	1	Total Votes	128	UnderVoted Races:	0



73 BANNER

BANNER

GOV/LT GOVERNOR

BRADY/PLUMMER (R)	54
QUINN/SIMON (D)	58
WHITNEY/CRAWFORD (G)	9
GREEN/RUTLEDGE (LIB)	2
COHEN/SWILLEY (IND)	8
Write-in (NP)	0

Race Statistics

Registered Voters:	274	Ballots Cast:	132	Blank Race:	1
Race Turnout Percentage:	48.18 %	Possible Votes	132	OverVoted Races:	0
Number Elected	1	Total Votes	131	UnderVoted Races:	0

ATTORNEY GENERAL

STEVE KIM (R)	32
LISA MADIGAN (D)	92
DAVID F. BLACK (G)	6
BILL MALAN (LIB)	1

Race Statistics

Registered Voters:	274	Ballots Cast:	132	Blank Race:	1
Race Turnout Percentage:	48.18%	Possible Votes	132	OverVoted Races:	0
Number Elected	1	Total Votes	131	UnderVoted Races:	0

SECRETARY OF STATE

ROBERT ENRIQUEZ (R)	28
JESSE WHITE (D)	98
No Candidate (NP)	
JOSH HANSON (LIB)	6

Race Statistics

Registered Voters:	274	Ballots Cast:	132	Blank Race:	0
Race Turnout Percentage:	48.18%	Possible Votes	132	OverVoted Races:	0
Number Elected	1	Total Votes	132	UnderVoted Races:	0



74 BANNER

BANNER

COMPTROLLER

JUDY BAAR TOPINKA (R)	55
DAVID E. MILLER (D)	66
R. ERIKA SCHAFER (G)	5
JULIE FOX (LIB)	3

Race Statistics

Registered Voters:	274	Ballots Cast:	132	Blank Race:	3
Race Turnout Percentage:	48.18%	Possible Votes	132	OverVoted Races:	0
Number Elected	1	Total Votes	129	UnderVoted Races:	0

TREASURER

DAN RUTHERFORD (R)	53
ROBIN KELLY (D)	69
SCOTT K. SUMMERS (G)	6
JAMES PAULY (LIB)	2

Race Statistics

Registered Voters:	274	Ballots Cast:	132	Blank Race:	2
Race Turnout Percentage:	48.18%	Possible Votes	132	OverVoted Races:	0
Number Elected	1	Total Votes	130	UnderVoted Races:	0

17TH CONGRESS DIST

BOBBY SCHILLING (R)	40
PHIL HARE (D)	82
ROGER K. DAVIS (G)	8

Race Statistics

Registered Voters:	285	Ballots Cast:	132	Blank Race:	2
Race Turnout Percentage:	46.32 %	Possible Votes	132	OverVoted Races:	0
Number Elected	1	Total Votes	130	UnderVoted Races:	0

STATE SENATOR 46TH DIST

No Candidate (NP)

DAVID KOEHLER (D)	113
No Candidate (NP)	

Registered Voters:	274	Ballots Cast:	132	Blank Race:	19
Race Turnout Percentage:	48.18%	Possible Votes	132	OverVoted Races:	0
Number Elected	1	Total Votes	113	UnderVoted Races:	0





BANNER

91ST REP DIST

MICHAEL D. UNES (R) 52
MICHAEL K. SMITH (D) 77
No Candidate (NP)

Race Statistics

Registered Voters:	274	Ballots Cast:	132	Blank Race:	3
Race Turnout Percentage:	48.18 %	Possible Votes	132	OverVoted Races:	0
Number Elected	1	Total Votes	129	UnderVoted Races:	0

COUNTY CLERK

No Candidate (NP)

JAMES NELSON (D) 114 No Candidate (NP)

Race Statistics

Registered Voters:	274	Ballots Cast:	132	Blank Race:	18
Race Turnout Percentage:	48.18%	Possible Votes	132	OverVoted Races:	0
Number Elected	1	Total Votes	114	UnderVoted Races:	0

COUNTY TREASURER

No Candidate (NP)

VICTORIA HARPER (NP) 114

No Candidate (NP)

Race Statistics

Registered Voters:	274	Ballots Cast:	132	Blank Race:	18
Race Turnout Percentage:	48.18%	Possible Votes	132	OverVoted Races:	0
Number Elected	1	Total Votes	114	UnderVoted Races:	0

COUNTY SHERIFF

No Candidate (NP)

JEFF STANDARD (D) 116 No Candidate (NP)

Registered Voters:	274	Ballots Cast:	132	Blank Race:	16
Race Turnout Percentage:	48.18 %	Possible Votes	132	OverVoted Races:	0
Number Elected	1	Total Votes	116	UnderVoted Races:	0





BANNER

REG SUPT (F/S)

No Candidate (NP)

DAVID A. DEMLER (D) 97

No Candidate (NP)

Race Statistics

Registered Voters:	257	Ballots Cast:	120	Blank Race:	23
Race Turnout Percentage:	46.69 %	Possible Votes	120	OverVoted Races:	0
Number Elected	1	Total Votes	97	UnderVoted Races:	0

REG SUPT (PER)

No Candidate (NP)

GERALD BROOKHART (D) 9
No Candidate (NP)

Race Statistics

Registered Voters:	17	Ballots Cast:	12	Blank Race:	3
Race Turnout Percentage:	70.59 %	Possible Votes	12	OverVoted Races:	0
Number Elected	1	Total Votes	9	UnderVoted Races:	0

COUNTY BOARD DIST 3

No Candidate (NP)

` ,	
STEVE CONKLIN (D)	87
JOHN E. TAYLOR (D)	73
NEIL WILLIAMS (D)	77
LARRY G. TAFF (D)	65
No Candidate (NP)	

Race Statistics

Registered Voters:	274	Ballots Cast:	132	Blank Race:	16
Race Turnout Percentage:	48.18%	Possible Votes	528	OverVoted Races:	0
Number Elected	4	Total Votes	116	UnderVoted Races:	162

CIRCUIT COURT JUDGE

STEVEN R. BORDNER (R)	61
JAMES H. HARRELL (D)	68
No Candidate (NP)	

Race Statistics

Registered Voters:	274	Ballots Cast:	132	Blank Race:	3
Race Turnout Percentage:	48.18%	Possible Votes	132	OverVoted Races:	0
Number Elected	1	Total Votes	129	UnderVoted Races:	0



77 BANNER

BANNER

RETEN KILBRIDE

YES (NP)	89
NO (NP)	33

Race Statistics

Registered Voters:	274	Ballots Cast:	132	Blank Race:	10
Race Turnout Percentage:	48.18%	Possible Votes	132	OverVoted Races:	0
Number Elected	1	Total Votes	122	UnderVoted Races:	0

RETEN McDADE

YES (NP)	83
NO (NP)	33

Race Statistics

Registered Voters:	274	Ballots Cast:	132	Blank Race:	16
Race Turnout Percentage:	48.18%	Possible Votes	132	OverVoted Races:	0
Number Elected	1	Total Votes	116	UnderVoted Races:	0

RETEN STOVERINK

YES (N	NP)	84
NO (N	P)	30

Race Statistics

Registered Voters:	274	Ballots Cast:	132	Blank Race:	18
Race Turnout Percentage:	48.18 %	Possible Votes	132	OverVoted Races:	0
Number Elected	1	Total Votes	114	UnderVoted Races:	0

COUNTY SALES TAX

YES (NP)	31
NO (NP)	91

Race Statistics

Registered Voters:	274	Ballots Cast:	132	Blank Race:	10
Race Turnout Percentage:	48.18%	Possible Votes	132	OverVoted Races:	0
Number Elected	1	Total Votes	122	UnderVoted Races:	0



78 BANNER

BERNADOTTE

CONST AMENDMENT

YES (NP)	40
NO (NP)	39

Race Statistics

Registered Voters:	192	Ballots Cast:	91	Blank Race:	12
Race Turnout Percentage:	47.40 %	Possible Votes	91	OverVoted Races:	0
Number Elected	1	Total Votes	79	UnderVoted Races:	0

US SENATOR

MARK KIRK (R)	43
ALEXI GIANNOULIAS (D)	36
LeALAN JONES (G)	6
MIKE LABNO (LIB)	1
Write-in (NP)	2

Race Statistics

Registered Voters:	193	Ballots Cast:	91	Blank Race:	3
Race Turnout Percentage:	47.15%	Possible Votes	91	OverVoted Races:	0
Number Elected	1	Total Votes	88	UnderVoted Races:	0

US SENATOR - UNEX

MARK KIRK (R)	42
ALEXI GIANNOULIAS (D)	33
LeALAN JONES (G)	8
MIKE LABNO (LIB)	1
Write-in (NP)	2

Race Statistics

Registered Voters:	193	Ballots Cast:	91	Blank Race:	5
Race Turnout Percentage:	47.15%	Possible Votes	91	OverVoted Races:	0
Number Elected	1	Total Votes	86	UnderVoted Races:	0



BERNADOTTE

GOV/LT GOVERNOR

BRADY/PLUMMER (R)	42
QUINN/SIMON (D)	42
WHITNEY/CRAWFORD (G)	3
GREEN/RUTLEDGE (LIB)	0
COHEN/SWILLEY (IND)	1
Write-in (NP)	2

Race Statistics

Registered Voters:	192	Ballots Cast:	91	Blank Race:	1
Race Turnout Percentage:	47.40 %	Possible Votes	91	OverVoted Races:	0
Number Elected	1	Total Votes	90	UnderVoted Races:	0

ATTORNEY GENERAL

STEVE KIM (R)	27
LISA MADIGAN (D)	55
DAVID F. BLACK (G)	5
BILL MALAN (LIB)	2

Race Statistics

Registered Voters:	192	Ballots Cast:	91	Blank Race:	2
Race Turnout Percentage:	47.40 %	Possible Votes	91	OverVoted Races:	0
Number Elected	1	Total Votes	89	UnderVoted Races:	0

SECRETARY OF STATE

ROBERT ENRIQUEZ (R)	30
JESSE WHITE (D)	53
No Candidate (NP)	
JOSH HANSON (LIB)	5

Race Statistics

Registered Voters:	192	Ballots Cast:	91	Blank Race:	3
Race Turnout Percentage:	47.40 %	Possible Votes	91	OverVoted Races:	0
Number Elected	1	Total Votes	88	UnderVoted Races:	0



BERNADOTTE

COMPTROLLER

JUDY BAAR TOPINKA (R)	48
DAVID E. MILLER (D)	33
R. ERIKA SCHAFER (G)	7
JULIE FOX (LIB)	1

Race Statistics

Registered Voters:	192	Ballots Cast:	91	Blank Race:	2
Race Turnout Percentage:	47.40 %	Possible Votes	91	OverVoted Races:	0
Number Elected	1	Total Votes	89	UnderVoted Races:	0

TREASURER

DAN RUTHERFORD (R)	46
ROBIN KELLY (D)	38
SCOTT K. SUMMERS (G)	3
JAMES PAULY (LIB)	0

Race Statistics

Registered Voters:	192	Ballots Cast:	91	Blank Race:	4
Race Turnout Percentage:	47.40 %	Possible Votes	91	OverVoted Races:	0
Number Elected	1	Total Votes	87	UnderVoted Races:	0

17TH CONGRESS DIST

BOBBY SCHILLING (R)	36
PHIL HARE (D)	44
ROGER K. DAVIS (G)	10

Race Statistics

Registered Voters:	193	Ballots Cast:	91	Blank Race:	1
Race Turnout Percentage:	47.15 %	Possible Votes	91	OverVoted Races:	0
Number Elected	1	Total Votes	90	UnderVoted Races:	0

94TH REP DIST

RICH MYERS (R)	61
EARL W. GODT II (D)	27
No Candidate (NP)	

Race Statistics

Registered Voters:	192	Ballots Cast:	91	Blank Race:	3
Race Turnout Percentage:	47.40 %	Possible Votes	91	OverVoted Races:	0
Number Elected	1	Total Votes	88	UnderVoted Races:	0



BERNADOTTE

COUNTY CLERK

No Candidate (NP)

JAMES NELSON (D) 70 No Candidate (NP)

Race Statistics

Ballots Cast: 91 Blank Race: 21

Race Turnout Percentage: 47.40 % Possible Votes 91 OverVoted Races: 0
Number Elected 1 Total Votes 70 UnderVoted Races: 0

COUNTY TREASURER

No Candidate (NP)

192

Registered Voters:

VICTORIA HARPER (NP) 72 No Candidate (NP)

Race Statistics

192 Registered Voters: Ballots Cast: 91 Blank Race: 19 Race Turnout Percentage: 47.40% Possible Votes 91 OverVoted Races: 0 Number Elected **Total Votes** 72 UnderVoted Races: 0 1

COUNTY SHERIFF

No Candidate (NP)

JEFF STANDARD (D) 73

No Candidate (NP)

Race Statistics

192 91 18 Registered Voters: **Ballots Cast:** Blank Race: Race Turnout Percentage: 47.40% Possible Votes 91 OverVoted Races: 0 Number Elected **Total Votes** 73 UnderVoted Races: 0 1

REG SUPT (F/S)

No Candidate (NP)

DAVID A. DEMLER (D) 72

No Candidate (NP)

Race Statistics

192 91 19 Registered Voters: **Ballots Cast:** Blank Race: 47.40% 91 0 Race Turnout Percentage: Possible Votes OverVoted Races: 72 Number Elected 1 **Total Votes** UnderVoted Races: 0



BUSINESS SYSTEMS

BERNADOTTE

COUNTY BOARD DIST 2

No Candidate (NP)

VICKI SUE HOKE (D)	53
BOB BUCHER (D)	54
GARRY HENSLEY (D)	51

No Candidate (NP)

Race Statistics

Registered Voters:	192	Ballots Cast:	91	Blank Race:	17
Race Turnout Percentage:	47.40 %	Possible Votes	273	OverVoted Races:	0
Number Elected	3	Total Votes	74	UnderVoted Races:	64

CIRCUIT COURT JUDGE

,	STEVEN R. BORDNER (R)	54
,	JAMES H. HARRELL (D)	32
ī	No Candidate (NP)	

Race Statistics

Registered Voters:	192	Ballots Cast:	91	Blank Race:	5
Race Turnout Percentage:	47.40 %	Possible Votes	91	OverVoted Races:	0
Number Elected	1	Total Votes	86	UnderVoted Races:	0

RETEN KILBRIDE

YES (NP)	58
NO (NP)	23

Race Statistics

Registered Voters:	192	Ballots Cast:	91	Blank Race:	10
Race Turnout Percentage:	47.40 %	Possible Votes	91	OverVoted Races:	0
Number Elected	1	Total Votes	81	UnderVoted Races:	0

RETEN McDADE

YES (NP)	48
NO (NP)	27

Registered Voters:	192	Ballots Cast:	91	Blank Race:	16
Race Turnout Percentage:	47.40 %	Possible Votes	91	OverVoted Races:	0
Number Elected	1	Total Votes	75	UnderVoted Races:	0





BERNADOTTE

RETEN STOVERINK

YES (NP)	47
NO (NP)	27

Race Statistics

Registered Voters:	192	Ballots Cast:	91	Blank Race:	17
Race Turnout Percentage:	47.40 %	Possible Votes	91	OverVoted Races:	0
Number Elected	1	Total Votes	74	UnderVoted Races:	0

COUNTY SALES TAX

YES (NP)	32
NO (NP)	54

Race Statistics

Registered Voters:	192	Ballots Cast:	91	Blank Race:	5
Race Turnout Percentage:	47.40 %	Possible Votes	91	OverVoted Races:	0
Number Elected	1	Total Votes	86	UnderVoted Races:	0



BUCKHEART 1

CONST AMENDMENT

YES (NP)	84
NO (NP)	66

Race Statistics

Registered Voters:	333	Ballots Cast:	158	Blank Race:	7
Race Turnout Percentage:	47.45%	Possible Votes	158	OverVoted Races:	1
Number Elected	1	Total Votes	151	UnderVoted Races:	0

US SENATOR

MARK KIRK (R)	59
ALEXI GIANNOULIAS (D)	77
LeALAN JONES (G)	17
MIKE LABNO (LIB)	5
Write-in (NP)	0

Race Statistics

Registered Voters:	343	Ballots Cast:	158	Blank Race:	0
Race Turnout Percentage:	46.06 %	Possible Votes	158	OverVoted Races:	0
Number Elected	1	Total Votes	158	UnderVoted Races:	0

US SENATOR - UNEX

MARK KIRK (R)	62
ALEXI GIANNOULIAS (D)	70
LeALAN JONES (G)	18
MIKE LABNO (LIB)	6
Write-in (NP)	0

Race Statistics

Registered Voters:	343	Ballots Cast:	158	Blank Race:	2
Race Turnout Percentage:	46.06 %	Possible Votes	158	OverVoted Races:	0
Number Elected	1	Total Votes	156	UnderVoted Races:	0



BUCKHEART 1

GOV/LT GOVERNOR

BRADY/PLUMMER (R)	68
QUINN/SIMON (D)	63
WHITNEY/CRAWFORD (G)	13
GREEN/RUTLEDGE (LIB)	0
COHEN/SWILLEY (IND)	13
Write-in (NP)	0

Race Statistics

Registered Voters:	333	Ballots Cast:	158	Blank Race:	1
Race Turnout Percentage:	47.45 %	Possible Votes	158	OverVoted Races:	0
Number Elected	1	Total Votes	157	UnderVoted Races:	0

ATTORNEY GENERAL

STEVE KIM (R)	26
LISA MADIGAN (D)	118
DAVID F. BLACK (G)	10
BILL MALAN (LIB)	2

Race Statistics

Registered Voters:	333	Ballots Cast:	158	Blank Race:	2
Race Turnout Percentage:	47.45%	Possible Votes	158	OverVoted Races:	0
Number Elected	1	Total Votes	156	UnderVoted Races:	0

SECRETARY OF STATE

ROBERT ENRIQUEZ (R)	37
JESSE WHITE (D)	112
No Candidate (NP)	
JOSH HANSON (LIB)	8

Race Statistics

Registered Voters:	333	Ballots Cast:	158	Blank Race:	1
Race Turnout Percentage:	47.45%	Possible Votes	158	OverVoted Races:	0
Number Elected	1	Total Votes	157	UnderVoted Races:	0



BUCKHEART 1

COMPTROLLER

JUDY BAAR TOPINKA (R)	68
DAVID E. MILLER (D)	64
R. ERIKA SCHAFER (G)	13
JULIE FOX (LIB)	10

Race Statistics

Registered Voters:	333	Ballots Cast:	158	Blank Race:	3
Race Turnout Percentage:	47.45%	Possible Votes	158	OverVoted Races:	0
Number Elected	1	Total Votes	155	UnderVoted Races:	0

TREASURER

DAN RUTHERFORD (R)	66
ROBIN KELLY (D)	77
SCOTT K. SUMMERS (G)	10
JAMES PAULY (LIB)	3

Race Statistics

Registered Voters:	333	Ballots Cast:	158	Blank Race:	2
Race Turnout Percentage:	47.45%	Possible Votes	158	OverVoted Races:	0
Number Elected	1	Total Votes	156	UnderVoted Races:	0

17TH CONGRESS DIST

BOBBY SCHILLING (R)	45
PHIL HARE (D)	97
ROGER K. DAVIS (G)	13

Race Statistics

Registered Voters:	343	Ballots Cast:	158	Blank Race:	3
Race Turnout Percentage:	46.06 %	Possible Votes	158	OverVoted Races:	0
Number Elected	1	Total Votes	155	UnderVoted Races:	0

STATE SENATOR 46TH DIST

No Candidate (NP)

DAVID KOEHLER (D)	132
No Candidate (NP)	

Registered Voters:	333	Ballots Cast:	158	Blank Race:	26
Race Turnout Percentage:	47.45 %	Possible Votes	158	OverVoted Races:	0
Number Elected	1	Total Votes	132	UnderVoted Races:	0





BUCKHEART 1

91ST REP DIST

MICHAEL D. UNES (R)	65
MICHAEL K. SMITH (D)	86
No Candidate (NP)	

Race Statistics

Registered Voters:	333	Ballots Cast:	158	Blank Race:	7
Race Turnout Percentage:	47.45%	Possible Votes	158	OverVoted Races:	0
Number Elected	1	Total Votes	151	UnderVoted Races:	0

COUNTY CLERK

No Candidate (NP)

JAMES NELSON (D)	136
No Candidate (NP)	

Race Statistics

Registered Voters:	333	Ballots Cast:	158	Blank Race:	22
Race Turnout Percentage:	47.45%	Possible Votes	158	OverVoted Races:	0
Number Elected	1	Total Votes	136	UnderVoted Races:	0

COUNTY TREASURER

No Candidate (NP)

VICTORIA HARPER (NP)	135
No Candidate (NP)	

Race Statistics

Registered Voters:	333	Ballots Cast:	158	Blank Race:	23
Race Turnout Percentage:	47.45%	Possible Votes	158	OverVoted Races:	0
Number Elected	1	Total Votes	135	UnderVoted Races:	0

COUNTY SHERIFF

No Candidate (NP)

JEFF STANDARD (D)	136
No Candidate (NP)	

Registered Voters:	333	Ballots Cast:	158	Blank Race:	22
Race Turnout Percentage:	47.45%	Possible Votes	158	OverVoted Races:	0
Number Elected	1	Total Votes	136	UnderVoted Races:	0





BUCKHEART 1

REG SUPT (F/S)

No Candidate (NP)

DAVID A. DEMLER (D) 132 No Candidate (NP)

Race Statistics

Registered Voters:	333	Ballots Cast:	158	Blank Race:	26
Race Turnout Percentage:	47.45%	Possible Votes	158	OverVoted Races:	0
Number Elected	1	Total Votes	132	UnderVoted Races:	0

COUNTY BOARD DIST 3

No Candidate (NP)

STEVE CONKLIN (D)	92
JOHN E. TAYLOR (D)	93
NEIL WILLIAMS (D)	93
LARRY G. TAFF (D)	79
No Candidate (NP)	

Race Statistics

Registered Voters:	333	Ballots Cast:	158	Blank Race:	25
Race Turnout Percentage:	47.45%	Possible Votes	632	OverVoted Races:	0
Number Elected	4	Total Votes	133	UnderVoted Races:	175

CIRCUIT COURT JUDGE

STEVEN R. BORDNER (R)	78
JAMES H. HARRELL (D)	74
No Candidate (NP)	

Race Statistics

Registered Voters:	333	Ballots Cast:	158	Blank Race:	6
Race Turnout Percentage:	47.45%	Possible Votes	158	OverVoted Races:	0
Number Elected	1	Total Votes	152	UnderVoted Races:	0

RETEN KILBRIDE

YES (NP)	99
NO (NP)	47

Registered Voters:	333	Ballots Cast:	158	Blank Race:	12
Race Turnout Percentage:	47.45 %	Possible Votes	158	OverVoted Races:	0
Number Elected	1	Total Votes	146	UnderVoted Races:	0





BUCKHEART 1

RETEN McDADE

YES (NP)	89
NO (NP)	49

Race Statistics

Registered Voters:	333	Ballots Cast:	158	Blank Race:	20
Race Turnout Percentage:	47.45%	Possible Votes	158	OverVoted Races:	0
Number Elected	1	Total Votes	138	UnderVoted Races:	0

RETEN STOVERINK

YES (NP)	89
NO (NP)	46

Race Statistics

Registered Voters:	333	Ballots Cast:	158	Blank Race:	23
Race Turnout Percentage:	47.45 %	Possible Votes	158	OverVoted Races:	0
Number Elected	1	Total Votes	135	UnderVoted Races:	0

COUNTY SALES TAX

YES (NP)	59
NO (NP)	93

Race Statistics

Registered Voters:	333	Ballots Cast:	158	Blank Race:	6
Race Turnout Percentage:	47.45%	Possible Votes	158	OverVoted Races:	0
Number Elected	1	Total Votes	152	UnderVoted Races:	0

CANTON RETAIL TAX

YES (NP)	2
NO (NP)	8

Race Statistics

Registered Voters:	25	Ballots Cast:	10	Blank Race:	0
Race Turnout Percentage:	40.00 %	Possible Votes	10	OverVoted Races:	0
Number Elected	1	Total Votes	10	UnderVoted Races:	0



BUCKHEART 2

CONST AMENDMENT

YES (NP)	117
NO (NP)	88

Race Statistics

Registered Voters:	462	Ballots Cast:	238	Blank Race:	33
Race Turnout Percentage:	51.52%	Possible Votes	238	OverVoted Races:	0
Number Elected	1	Total Votes	205	UnderVoted Races:	0

US SENATOR

MARK KIRK (R)	63
ALEXI GIANNOULIAS (D)	131
LeALAN JONES (G)	23
MIKE LABNO (LIB)	7
Write-in (NP)	1

Race Statistics

Registered Voters:	467	Ballots Cast:	239	Blank Race:	14
Race Turnout Percentage:	51.18 %	Possible Votes	239	OverVoted Races:	0
Number Elected	1	Total Votes	225	UnderVoted Races:	0

US SENATOR - UNEX

MARK KIRK (R)	59
ALEXI GIANNOULIAS (D)	122
LeALAN JONES (G)	25
MIKE LABNO (LIB)	9
Write-in (NP)	1

Race Statistics

Registered Voters:	467	Ballots Cast:	239	Blank Race:	23
Race Turnout Percentage:	51.18%	Possible Votes	239	OverVoted Races:	0
Number Elected	1	Total Votes	216	UnderVoted Races:	0



BUCKHEART 2

GOV/LT GOVERNOR

BRADY/PLUMMER (R)	71
QUINN/SIMON (D)	125
WHITNEY/CRAWFORD (G)	14
GREEN/RUTLEDGE (LIB)	6
COHEN/SWILLEY (IND)	15
Write-in (NP)	0

Race Statistics

Registered Voters:	462	Ballots Cast:	238	Blank Race:	7
Race Turnout Percentage:	51.52 %	Possible Votes	238	OverVoted Races:	0
Number Elected	1	Total Votes	231	UnderVoted Races:	0

ATTORNEY GENERAL

STEVE KIM (R)	31
LISA MADIGAN (D)	183
DAVID F. BLACK (G)	6
BILL MALAN (LIB)	6

Race Statistics

Registered Voters:	462	Ballots Cast:	238	Blank Race:	12
Race Turnout Percentage:	51.52%	Possible Votes	238	OverVoted Races:	0
Number Elected	1	Total Votes	226	UnderVoted Races:	0

SECRETARY OF STATE

ROBERT ENRIQUEZ (R)	27
JESSE WHITE (D)	193
No Candidate (NP)	
JOSH HANSON (LIB)	10

Race Statistics

Registered Voters:	462	Ballots Cast:	238	Blank Race:	8
Race Turnout Percentage:	51.52%	Possible Votes	238	OverVoted Races:	0
Number Elected	1	Total Votes	230	UnderVoted Races:	0



BUCKHEART 2

COMPTROLLER

JUDY BAAR TOPINKA (R)	83
DAVID E. MILLER (D)	120
R. ERIKA SCHAFER (G)	11
JULIE FOX (LIB)	7

Race Statistics

Registered Voters:	462	Ballots Cast:	238	Blank Race:	17
Race Turnout Percentage:	51.52 %	Possible Votes	238	OverVoted Races:	0
Number Elected	1	Total Votes	221	UnderVoted Races:	0

TREASURER

DAN RUTHERFORD (R)	73
ROBIN KELLY (D)	133
SCOTT K. SUMMERS (G)	11
JAMES PAULY (LIB)	7

Race Statistics

Registered Voters:	462	Ballots Cast:	238	Blank Race:	14
Race Turnout Percentage:	51.52%	Possible Votes	238	OverVoted Races:	0
Number Elected	1	Total Votes	224	UnderVoted Races:	0

17TH CONGRESS DIST

BOBBY SCHILLING (R)	48
PHIL HARE (D)	162
ROGER K. DAVIS (G)	18

Race Statistics

Registered Voters:	467	Ballots Cast:	239	Blank Race:	11
Race Turnout Percentage:	51.18%	Possible Votes	239	OverVoted Races:	0
Number Elected	1	Total Votes	228	UnderVoted Races:	0

STATE SENATOR 46TH DIST

No Candidate (NP)

DAVID KOEHLER (D)	201
No Candidate (NP)	

Registered Voters:	462	Ballots Cast:	238	Blank Race:	37
Race Turnout Percentage:	51.52 %	Possible Votes	238	OverVoted Races:	0
Number Elected	1	Total Votes	201	UnderVoted Races:	0





BUCKHEART 2

91ST REP DIST

MICHAEL D. UNES (R) 79
MICHAEL K. SMITH (D) 147
No Candidate (NP)

Race Statistics

Registered Voters:	462	Ballots Cast:	238	Blank Race:	12
Race Turnout Percentage:	51.52 %	Possible Votes	238	OverVoted Races:	0
Number Elected	1	Total Votes	226	UnderVoted Races:	0

COUNTY CLERK

No Candidate (NP)

JAMES NELSON (D) 197 No Candidate (NP)

Race Statistics

Registered Voters:	462	Ballots Cast:	238	Blank Race:	41
Race Turnout Percentage:	51.52 %	Possible Votes	238	OverVoted Races:	0
Number Elected	1	Total Votes	197	UnderVoted Races:	0

COUNTY TREASURER

No Candidate (NP)

VICTORIA HARPER (NP) 201 No Candidate (NP)

Race Statistics


Registered Voters:	462	Ballots Cast:	238	Blank Race:	37
Race Turnout Percentage:	51.52%	Possible Votes	238	OverVoted Races:	0
Number Elected	1	Total Votes	201	UnderVoted Races:	0

COUNTY SHERIFF

No Candidate (NP)

JEFF STANDARD (D) 207 No Candidate (NP)

Registered Voters:	462	Ballots Cast:	238	Blank Race:	31
Race Turnout Percentage:	51.52 %	Possible Votes	238	OverVoted Races:	0
Number Elected	1	Total Votes	207	UnderVoted Races:	0





BUCKHEART 2

REG SUPT (F/S)

No Candidate (NP)

DAVID A. DEMLER (D) 193 No Candidate (NP)

Race Statistics

Registered Voters:	462	Ballots Cast:	238	Blank Race:	45
Race Turnout Percentage:	51.52 %	Possible Votes	238	OverVoted Races:	0
Number Elected	1	Total Votes	193	UnderVoted Races:	0

COUNTY BOARD DIST 3

No Candidate (NP)

STEVE CONKLIN (D)	149
JOHN E. TAYLOR (D)	137
NEIL WILLIAMS (D)	166
LARRY G. TAFF (D)	125
No Candidate (NP)	

Race Statistics

Registered Voters:	462	Ballots Cast:	238	Blank Race:	28
Race Turnout Percentage:	51.52 %	Possible Votes	952	OverVoted Races:	0
Number Elected	4	Total Votes	210	UnderVoted Races:	263

CIRCUIT COURT JUDGE

STEVEN R. BORDNER (R)	99
JAMES H. HARRELL (D)	124
No Candidate (NP)	

Race Statistics

Registered Voters:	462	Ballots Cast:	238	Blank Race:	15
Race Turnout Percentage:	51.52%	Possible Votes	238	OverVoted Races:	0
Number Elected	1	Total Votes	223	UnderVoted Races:	0

RETEN KILBRIDE

YES (NP)	157
NO (NP)	56

Registered Voters:	462	Ballots Cast:	238	Blank Race:	25
Race Turnout Percentage:	51.52 %	Possible Votes	238	OverVoted Races:	0
Number Elected	1	Total Votes	213	UnderVoted Races:	0





BUCKHEART 2

RETEN McDADE

YES (NP)	151
NO (NP)	54

Race Statistics

Registered Voters:	462	Ballots Cast:	238	Blank Race:	33
Race Turnout Percentage:	51.52%	Possible Votes	238	OverVoted Races:	0
Number Elected	1	Total Votes	205	UnderVoted Races:	0

RETEN STOVERINK

YES (NP)	140
NO (NP)	59

Race Statistics

Registered Voters:	462	Ballots Cast:	238	Blank Race:	39
Race Turnout Percentage:	51.52%	Possible Votes	238	OverVoted Races:	0
Number Elected	1	Total Votes	199	UnderVoted Races:	0

COUNTY SALES TAX

YES (NP)	97
NO (NP)	113

Race Statistics

Registered Voters:	462	Ballots Cast:	238	Blank Race:	28
Race Turnout Percentage:	51.52 %	Possible Votes	238	OverVoted Races:	0
Number Elected	1	Total Votes	210	UnderVoted Races:	0

CANTON RETAIL TAX

YES (NP)	1
NO (NP)	0

Race Statistics

Registered Voters:	9	Ballots Cast:	1	Blank Race:	0
Race Turnout Percentage:	11.11%	Possible Votes	1	OverVoted Races:	0
Number Elected	1	Total Votes	1	UnderVoted Races:	0



BUCKHEART 3

CONST AMENDMENT

YES (NP)	56
NO (NP)	51

Race Statistics

Registered Voters:	231	Ballots Cast:	116	Blank Race:	9
Race Turnout Percentage:	50.22 %	Possible Votes	116	OverVoted Races:	0
Number Elected	1	Total Votes	107	UnderVoted Races:	0

US SENATOR

MARK KIRK (R)	59
ALEXI GIANNOULIAS (D)	43
LeALAN JONES (G)	8
MIKE LABNO (LIB)	1
Write-in (NP)	0

Race Statistics

Registered Voters:	236	Ballots Cast:	116	Blank Race:	5
Race Turnout Percentage:	49.15%	Possible Votes	116	OverVoted Races:	0
Number Elected	1	Total Votes	111	UnderVoted Races:	0

US SENATOR - UNEX

MARK KIRK (R)	52
ALEXI GIANNOULIAS (D)	45
LeALAN JONES (G)	10
MIKE LABNO (LIB)	2
Write-in (NP)	0

Race Statistics

Registered Voters:	236	Ballots Cast:	116	Blank Race:	7
Race Turnout Percentage:	49.15%	Possible Votes	116	OverVoted Races:	0
Number Elected	1	Total Votes	109	UnderVoted Races:	0



BUCKHEART 3

GOV/LT GOVERNOR

BRADY/PLUMMER (R)	66
QUINN/SIMON (D)	45
WHITNEY/CRAWFORD (G)	2
GREEN/RUTLEDGE (LIB)	0
COHEN/SWILLEY (IND)	3
Write-in (NP)	0

Race Statistics

Registered Voters:	231	Ballots Cast:	116	Blank Race:	0
Race Turnout Percentage:	50.22 %	Possible Votes	116	OverVoted Races:	0
Number Elected	1	Total Votes	116	UnderVoted Races:	0

ATTORNEY GENERAL

STEVE KIM (R)	33
LISA MADIGAN (D)	76
DAVID F. BLACK (G)	5
BILL MALAN (LIB)	1

Race Statistics

Registered Voters:	231	Ballots Cast:	116	Blank Race:	1
Race Turnout Percentage:	50.22 %	Possible Votes	116	OverVoted Races:	0
Number Elected	1	Total Votes	115	UnderVoted Races:	0

SECRETARY OF STATE

ROBERT ENRIQUEZ (R)	30
JESSE WHITE (D)	74
No Candidate (NP)	
JOSH HANSON (LIB)	6

Race Statistics

Registered Voters:	231	Ballots Cast:	116	Blank Race:	6
Race Turnout Percentage:	50.22 %	Possible Votes	116	OverVoted Races:	0
Number Elected	1	Total Votes	110	UnderVoted Races:	0



BUCKHEART 3

COMPTROLLER

JUDY BAAR TOPINKA (R)	57
DAVID E. MILLER (D)	47
R. ERIKA SCHAFER (G)	4
JULIE FOX (LIB)	4

Race Statistics

Registered Voters:	231	Ballots Cast:	116	Blank Race:	4
Race Turnout Percentage:	50.22 %	Possible Votes	116	OverVoted Races:	0
Number Elected	1	Total Votes	112	UnderVoted Races:	0

TREASURER

DAN RUTHERFORD (R)	48
ROBIN KELLY (D)	56
SCOTT K. SUMMERS (G)	6
JAMES PAULY (LIB)	1

Race Statistics

Registered Voters:	231	Ballots Cast:	116	Blank Race:	5
Race Turnout Percentage:	50.22 %	Possible Votes	116	OverVoted Races:	0
Number Elected	1	Total Votes	111	UnderVoted Races:	0

17TH CONGRESS DIST

BOBBY SCHILLING (R)	43
PHIL HARE (D)	64
ROGER K. DAVIS (G)	6

Race Statistics

Registered Voters:	236	Ballots Cast:	116	Blank Race:	3
Race Turnout Percentage:	49.15%	Possible Votes	116	OverVoted Races:	0
Number Elected	1	Total Votes	113	UnderVoted Races:	0

STATE SENATOR 46TH DIST

No Candidate (NP)

DAVID KOEHLER (D)	90
No Candidate (NP)	

Registered Voters:	231	Ballots Cast:	116	Blank Race:	26
Race Turnout Percentage:	50.22 %	Possible Votes	116	OverVoted Races:	0
Number Elected	1	Total Votes	90	UnderVoted Races:	0





BUCKHEART 3

91ST REP DIST

MICHAEL D. UNES (R) 56
MICHAEL K. SMITH (D) 54
No Candidate (NP)

Race Statistics

Registered Voters:	231	Ballots Cast:	116	Blank Race:	6
Race Turnout Percentage:	50.22 %	Possible Votes	116	OverVoted Races:	0
Number Elected	1	Total Votes	110	UnderVoted Races:	0

COUNTY CLERK

No Candidate (NP)

JAMES NELSON (D) 95 No Candidate (NP)

Race Statistics

Registered Voters:	231	Ballots Cast:	116	Blank Race:	21
Race Turnout Percentage:	50.22 %	Possible Votes	116	OverVoted Races:	0
Number Elected	1	Total Votes	95	UnderVoted Races:	0

COUNTY TREASURER

No Candidate (NP)

VICTORIA HARPER (NP) 90
No Candidate (NP)

Race Statistics

Registered Voters:	231	Ballots Cast:	116	Blank Race:	26
Race Turnout Percentage:	50.22%	Possible Votes	116	OverVoted Races:	0
Number Elected	1	Total Votes	90	UnderVoted Races:	0

COUNTY SHERIFF

No Candidate (NP)

JEFF STANDARD (D) 98 No Candidate (NP)

Registered Voters:	231	Ballots Cast:	116	Blank Race:	18
Race Turnout Percentage:	50.22 %	Possible Votes	116	OverVoted Races:	0
Number Elected	1	Total Votes	98	UnderVoted Races:	0





BUCKHEART 3

REG SUPT (F/S)

No Candidate (NP)

DAVID A. DEMLER (D) 92 No Candidate (NP)

Race Statistics

Registered Voters:	231	Ballots Cast:	116	Blank Race:	24
Race Turnout Percentage:	50.22 %	Possible Votes	116	OverVoted Races:	0
Number Elected	1	Total Votes	92	UnderVoted Races:	0

COUNTY BOARD DIST 3

No Candidate (NP)

,	
STEVE CONKLIN (D)	74
JOHN E. TAYLOR (D)	72
NEIL WILLIAMS (D)	61
LARRY G. TAFF (D)	56
No Candidate (NP)	

Race Statistics

Registered Voters:	231	Ballots Cast:	116	Blank Race:	22
Race Turnout Percentage:	50.22 %	Possible Votes	464	OverVoted Races:	0
Number Elected	4	Total Votes	94	UnderVoted Races:	113

CIRCUIT COURT JUDGE

STEVEN R. BORDNER (R)	62
JAMES H. HARRELL (D)	48
No Candidate (NP)	

Race Statistics

Registered Voters:	231	Ballots Cast:	116	Blank Race:	5
Race Turnout Percentage:	50.22 %	Possible Votes	116	OverVoted Races:	1
Number Elected	1	Total Votes	111	UnderVoted Races:	0

RETEN KILBRIDE

YES (NP)	71
NO (NP)	31

Registered Voters:	231	Ballots Cast:	116	Blank Race:	13
Race Turnout Percentage:	50.22 %	Possible Votes	116	OverVoted Races:	1
Number Elected	1	Total Votes	103	UnderVoted Races:	0





BUCKHEART 3

RETEN McDADE

YES (NP)	68
NO (NP)	29

Race Statistics

Registered Voters:	231	Ballots Cast:	116	Blank Race:	19
Race Turnout Percentage:	50.22 %	Possible Votes	116	OverVoted Races:	0
Number Elected	1	Total Votes	97	UnderVoted Races:	0

RETEN STOVERINK

YES (NP)	67
NO (NP)	29

Race Statistics

Registered Voters:	231	Ballots Cast:	116	Blank Race:	20
Race Turnout Percentage:	50.22%	Possible Votes	116	OverVoted Races:	0
Number Elected	1	Total Votes	96	UnderVoted Races:	0

COUNTY SALES TAX

YES (NP)	39
NO (NP)	72

Race Statistics

Registered Voters:	231	Ballots Cast:	116	Blank Race:	5
Race Turnout Percentage:	50.22 %	Possible Votes	116	OverVoted Races:	0
Number Elected	1	Total Votes	111	UnderVoted Races:	0



CANTON 11

CONST AMENDMENT

YES (NP)	75
NO (NP)	37

Race Statistics

Registered Voters:	334	Ballots Cast:	128	Blank Race:	16
Race Turnout Percentage:	38.32 %	Possible Votes	128	OverVoted Races:	0
Number Elected	1	Total Votes	112	UnderVoted Races:	0

US SENATOR

MARK KIRK (R)	56
ALEXI GIANNOULIAS (D)	56
LeALAN JONES (G)	4
MIKE LABNO (LIB)	5
Write-in (NP)	0

Race Statistics

Registered Voters:	345	Ballots Cast:	130	Blank Race:	9
Race Turnout Percentage:	37.68 %	Possible Votes	130	OverVoted Races:	0
Number Elected	1	Total Votes	121	UnderVoted Races:	0

US SENATOR - UNEX

MARK KIRK (R)	52
ALEXI GIANNOULIAS (D)	56
LeALAN JONES (G)	5
MIKE LABNO (LIB)	5
Write-in (NP)	0

Race Statistics

Registered Voters:	345	Ballots Cast:	130	Blank Race:	12
Race Turnout Percentage:	37.68 %	Possible Votes	130	OverVoted Races:	0
Number Elected	1	Total Votes	118	UnderVoted Races:	0



103 CANTON 11

CANTON 11

GOV/LT GOVERNOR

BRADY/PLUMMER (R)	51
QUINN/SIMON (D)	67
WHITNEY/CRAWFORD (G)	1
GREEN/RUTLEDGE (LIB)	0
COHEN/SWILLEY (IND)	3
Write-in (NP)	0

Race Statistics

Registered Voters:	334	Ballots Cast:	128	Blank Race:	3
Race Turnout Percentage:	38.32 %	Possible Votes	128	OverVoted Races:	3
Number Elected	1	Total Votes	125	UnderVoted Races:	0

ATTORNEY GENERAL

STEVE KIM (R)	38
LISA MADIGAN (D)	83
DAVID F. BLACK (G)	2
BILL MALAN (LIB)	0

Race Statistics

Registered Voters:	334	Ballots Cast:	128	Blank Race:	5
Race Turnout Percentage:	38.32 %	Possible Votes	128	OverVoted Races:	0
Number Elected	1	Total Votes	123	UnderVoted Races:	0

SECRETARY OF STATE

ROBERT ENRIQUEZ (R)	31
JESSE WHITE (D)	90
No Candidate (NP)	
JOSH HANSON (LIB)	3

Race Statistics

Registered Voters:	334	Ballots Cast:	128	Blank Race:	4
Race Turnout Percentage:	38.32 %	Possible Votes	128	OverVoted Races:	0
Number Elected	1	Total Votes	124	UnderVoted Races:	0



104 CANTON 11

CANTON 11

COMPTROLLER

JUDY BAAR TOPINKA (R)	51
DAVID E. MILLER (D)	58
R. ERIKA SCHAFER (G)	5
JULIE FOX (LIB)	4

Race Statistics

Registered Voters:	334	Ballots Cast:	128	Blank Race:	10
Race Turnout Percentage:	38.32 %	Possible Votes	128	OverVoted Races:	0
Number Elected	1	Total Votes	118	UnderVoted Races:	0

TREASURER

DAN RUTHERFORD (R)	55
ROBIN KELLY (D)	59
SCOTT K. SUMMERS (G)	6
JAMES PAULY (LIB)	0

Race Statistics

Registered Voters:	334	Ballots Cast:	128	Blank Race:	8
Race Turnout Percentage:	38.32 %	Possible Votes	128	OverVoted Races:	0
Number Elected	1	Total Votes	120	UnderVoted Races:	0

17TH CONGRESS DIST

BOBBY SCHILLING (R)	48
PHIL HARE (D)	72
ROGER K. DAVIS (G)	2

Race Statistics

Registered Voters:	345	Ballots Cast:	130	Blank Race:	8
Race Turnout Percentage:	37.68 %	Possible Votes	130	OverVoted Races:	0
Number Elected	1	Total Votes	122	UnderVoted Races:	0

STATE SENATOR 46TH DIST

No Candidate (NP)

DAVID KOEHLER (D)	103
No Candidate (NP)	

Registered Voters:	334	Ballots Cast:	128	Blank Race:	25
Race Turnout Percentage:	38.32 %	Possible Votes	128	OverVoted Races:	0
Number Elected	1	Total Votes	103	UnderVoted Races:	0





CANTON 11

91ST REP DIST

MICHAEL D. UNES (R) 56
MICHAEL K. SMITH (D) 69
No Candidate (NP)

Race Statistics

Registered Voters:	334	Ballots Cast:	128	Blank Race:	3
Race Turnout Percentage:	38.32 %	Possible Votes	128	OverVoted Races:	0
Number Elected	1	Total Votes	125	UnderVoted Races:	0

COUNTY CLERK

No Candidate (NP)

JAMES NELSON (D) 104 No Candidate (NP)

Race Statistics

Registered Voters:	334	Ballots Cast:	128	Blank Race:	24
Race Turnout Percentage:	38.32 %	Possible Votes	128	OverVoted Races:	0
Number Elected	1	Total Votes	104	UnderVoted Races:	0

COUNTY TREASURER

No Candidate (NP)

VICTORIA HARPER (NP) 99 No Candidate (NP)

Race Statistics

Registered Voters:	334	Ballots Cast:	128	Blank Race:	29
Race Turnout Percentage:	38.32 %	Possible Votes	128	OverVoted Races:	0
Number Elected	1	Total Votes	99	UnderVoted Races:	0

COUNTY SHERIFF

No Candidate (NP)

JEFF STANDARD (D) 109 No Candidate (NP)

Registered Voters:	334	Ballots Cast:	128	Blank Race:	19
Race Turnout Percentage:	38.32 %	Possible Votes	128	OverVoted Races:	0
Number Elected	1	Total Votes	109	UnderVoted Races:	0





CANTON 11

REG SUPT (F/S)

No Candidate (NP)

DAVID A. DEMLER (D) 103 No Candidate (NP)

Race Statistics

Registered Voters:	334	Ballots Cast:	128	Blank Race:	25
Race Turnout Percentage:	38.32 %	Possible Votes	128	OverVoted Races:	0
Number Elected	1	Total Votes	103	UnderVoted Races:	0

COUNTY BOARD DIST 1

No Candidate (NP)

` ,	
CRAIG A. MEDUS (D)	76
DELBERT D. PARSON (D)	66
ED HUGGINS (D)	72
DOUGLAS E. MANOCK (D)	71
No Candidate (NP)	

Race Statistics

Registered Voters:	334	Ballots Cast:	128	Blank Race:	28
Race Turnout Percentage:	38.32 %	Possible Votes	512	OverVoted Races:	0
Number Elected	4	Total Votes	100	UnderVoted Races:	115

CIRCUIT COURT JUDGE

STEVEN R. BORDNER (R)	64
JAMES H. HARRELL (D)	55
No Candidate (NP)	

Race Statistics

Registered Voters:	334	Ballots Cast:	128	Blank Race:	9
Race Turnout Percentage:	38.32 %	Possible Votes	128	OverVoted Races:	0
Number Elected	1	Total Votes	119	UnderVoted Races:	0

RETEN KILBRIDE

YES (NP)	81
NO (NP)	34

Registered Voters:	334	Ballots Cast:	128	Blank Race:	13
Race Turnout Percentage:	38.32 %	Possible Votes	128	OverVoted Races:	0
Number Elected	1	Total Votes	115	UnderVoted Races:	0





CANTON 11

RETEN McDADE

YES (NP)	83
NO (NP)	24

Race Statistics

Registered Voters:	334	Ballots Cast:	128	Blank Race:	21
Race Turnout Percentage:	38.32 %	Possible Votes	128	OverVoted Races:	0
Number Elected	1	Total Votes	107	UnderVoted Races:	0

RETEN STOVERINK

YES (NP)	78
NO (NP)	24

Race Statistics

Registered Voters:	334	Ballots Cast:	128	Blank Race:	26
Race Turnout Percentage:	38.32 %	Possible Votes	128	OverVoted Races:	0
Number Elected	1	Total Votes	102	UnderVoted Races:	0

COUNTY SALES TAX

YES (NP)	56
NO (NP)	64

Race Statistics

Registered Voters:	334	Ballots Cast:	128	Blank Race:	8
Race Turnout Percentage:	38.32 %	Possible Votes	128	OverVoted Races:	0
Number Elected	1	Total Votes	120	UnderVoted Races:	0

CANTON RETAIL TAX

YES (NP)	51
NO (NP)	68

Race Statistics

Registered Voters:	334	Ballots Cast:	128	Blank Race:	9
Race Turnout Percentage:	38.32 %	Possible Votes	128	OverVoted Races:	0
Number Elected	1	Total Votes	119	UnderVoted Races:	0



108 CANTON 11

CANTON 12

CONST AMENDMENT

YES (NP)	126
NO (NP)	77

Race Statistics

Registered Voters:	521	Ballots Cast:	231	Blank Race:	28
Race Turnout Percentage:	44.34 %	Possible Votes	231	OverVoted Races:	0
Number Elected	1	Total Votes	203	UnderVoted Races:	0

US SENATOR

MARK KIRK (R)	96
ALEXI GIANNOULIAS (D)	109
LeALAN JONES (G)	14
MIKE LABNO (LIB)	6
Write-in (NP)	1

Race Statistics

Registered Voters:	546	Ballots Cast:	233	Blank Race:	7
Race Turnout Percentage:	42.67 %	Possible Votes	233	OverVoted Races:	0
Number Elected	1	Total Votes	226	UnderVoted Races:	0

US SENATOR - UNEX

MARK KIRK (R)	92
ALEXI GIANNOULIAS (D)	107
LeALAN JONES (G)	12
MIKE LABNO (LIB)	9
Write-in (NP)	0

Race Statistics

Registered Voters:	546	Ballots Cast:	233	Blank Race:	13
Race Turnout Percentage:	42.67 %	Possible Votes	233	OverVoted Races:	0
Number Elected	1	Total Votes	220	UnderVoted Races:	0



CANTON 12

GOV/LT GOVERNOR

BRADY/PLUMMER (R)	89
QUINN/SIMON (D)	120
WHITNEY/CRAWFORD (G)	8
GREEN/RUTLEDGE (LIB)	3
COHEN/SWILLEY (IND)	8
Write-in (NP)	1

Race Statistics

Registered Voters:	521	Ballots Cast:	231	Blank Race:	2
Race Turnout Percentage:	44.34 %	Possible Votes	231	OverVoted Races:	0
Number Elected	1	Total Votes	229	UnderVoted Races:	0

ATTORNEY GENERAL

STEVE KIM (R)	52
LISA MADIGAN (D)	166
DAVID F. BLACK (G)	6
BILL MALAN (LIB)	3

Race Statistics

Registered Voters:	521	Ballots Cast:	231	Blank Race:	4
Race Turnout Percentage:	44.34 %	Possible Votes	231	OverVoted Races:	0
Number Elected	1	Total Votes	227	UnderVoted Races:	0

SECRETARY OF STATE

ROBERT ENRIQUEZ (R)	51
JESSE WHITE (D)	166
No Candidate (NP)	
JOSH HANSON (LIB)	10

Race Statistics

Registered Voters:	521	Ballots Cast:	231	Blank Race:	4
Race Turnout Percentage:	44.34 %	Possible Votes	231	OverVoted Races:	0
Number Elected	1	Total Votes	227	UnderVoted Races:	0



CANTON 12

COMPTROLLER

JUDY BAAR TOPINKA (R)	83
DAVID E. MILLER (D)	126
R. ERIKA SCHAFER (G)	11
JULIE FOX (LIB)	8

Race Statistics

Registered Voters:	521	Ballots Cast:	231	Blank Race:	3
Race Turnout Percentage:	44.34 %	Possible Votes	231	OverVoted Races:	0
Number Elected	1	Total Votes	228	UnderVoted Races:	0

TREASURER

DAN RUTHERFORD (R)	84
ROBIN KELLY (D)	128
SCOTT K. SUMMERS (G)	13
JAMES PAULY (LIB)	1

Race Statistics

Registered Voters:	521	Ballots Cast:	231	Blank Race:	5
Race Turnout Percentage:	44.34 %	Possible Votes	231	OverVoted Races:	0
Number Elected	1	Total Votes	226	UnderVoted Races:	0

17TH CONGRESS DIST

BOBBY SCHILLING (R)	66
PHIL HARE (D)	152
ROGER K. DAVIS (G)	10

Race Statistics

Registered Voters:	546	Ballots Cast:	233	Blank Race:	5
Race Turnout Percentage:	42.67 %	Possible Votes	233	OverVoted Races:	0
Number Elected	1	Total Votes	228	UnderVoted Races:	0

STATE SENATOR 46TH DIST

No Candidate (NP)

DAVID KOEHLER (D)	205
No Candidate (NP)	

Registered Voters:	521	Ballots Cast:	231	Blank Race:	26
Race Turnout Percentage:	44.34 %	Possible Votes	231	OverVoted Races:	0
Number Elected	1	Total Votes	205	UnderVoted Races:	0





CANTON 12

91ST REP DIST

 MICHAEL D. UNES (R)
 77

 MICHAEL K. SMITH (D)
 152

No Candidate (NP)

Race Statistics

Registered Voters:	521	Ballots Cast:	231	Blank Race:	2
Race Turnout Percentage:	44.34 %	Possible Votes	231	OverVoted Races:	0
Number Elected	1	Total Votes	229	UnderVoted Races:	0

COUNTY CLERK

No Candidate (NP)

JAMES NELSON (D) 205 No Candidate (NP)

Race Statistics

Registered Voters:	521	Ballots Cast:	231	Blank Race:	26
Race Turnout Percentage:	44.34 %	Possible Votes	231	OverVoted Races:	0
Number Elected	1	Total Votes	205	UnderVoted Races:	0

COUNTY TREASURER

No Candidate (NP)

VICTORIA HARPER (NP) 204 No Candidate (NP)

Race Statistics

Registered Voters:	521	Ballots Cast:	231	Blank Race:	27
Race Turnout Percentage:	44.34 %	Possible Votes	231	OverVoted Races:	0
Number Elected	1	Total Votes	204	UnderVoted Races:	0

COUNTY SHERIFF

No Candidate (NP)

JEFF STANDARD (D) 207 No Candidate (NP)

Registered Voters:	521	Ballots Cast:	231	Blank Race:	24
Race Turnout Percentage:	44.34 %	Possible Votes	231	OverVoted Races:	0
Number Elected	1	Total Votes	207	UnderVoted Races:	0





CANTON 12

REG SUPT (F/S)

No Candidate (NP)

DAVID A. DEMLER (D) 203 No Candidate (NP)

Race Statistics

Registered Voters:	521	Ballots Cast:	231	Blank Race:	28
Race Turnout Percentage:	44.34 %	Possible Votes	231	OverVoted Races:	0
Number Elected	1	Total Votes	203	UnderVoted Races:	0

COUNTY BOARD DIST 1

No Candidate (NP)

CRAIG A. MEDUS (D)	149
DELBERT D. PARSON (D)	144
ED HUGGINS (D)	133
DOUGLAS E. MANOCK (D)	131
No Candidate (NP)	

Race Statistics

Registered Voters:	521	Ballots Cast:	231	Blank Race:	32
Race Turnout Percentage:	44.34 %	Possible Votes	924	OverVoted Races:	0
Number Elected	4	Total Votes	199	UnderVoted Races:	239

CIRCUIT COURT JUDGE

STEVEN R. BORDNER (R)	110
JAMES H. HARRELL (D)	114
No Candidate (NP)	

Race Statistics

Registered Voters:	521	Ballots Cast:	231	Blank Race:	7
Race Turnout Percentage:	44.34 %	Possible Votes	231	OverVoted Races:	0
Number Elected	1	Total Votes	224	UnderVoted Races:	0

RETEN KILBRIDE

YES (NP)	165
NO (NP)	49

Registered Voters:	521	Ballots Cast:	231	Blank Race:	16
Race Turnout Percentage:	44.34 %	Possible Votes	231	OverVoted Races:	1
Number Elected	1	Total Votes	215	UnderVoted Races:	0





CANTON 12

RETEN McDADE

YES (NP)	169
NO (NP)	43

Race Statistics

Registered Voters:	521	Ballots Cast:	231	Blank Race:	19
Race Turnout Percentage:	44.34 %	Possible Votes	231	OverVoted Races:	0
Number Elected	1	Total Votes	212	UnderVoted Races:	0

RETEN STOVERINK

YES (NP)	162
NO (NP)	45

Race Statistics

Registered Voters:	521	Ballots Cast:	231	Blank Race:	24
Race Turnout Percentage:	44.34 %	Possible Votes	231	OverVoted Races:	0
Number Elected	1	Total Votes	207	UnderVoted Races:	0

COUNTY SALES TAX

YES (NP)	100
NO (NP)	126

Race Statistics

Registered Voters:	521	Ballots Cast:	231	Blank Race:	5
Race Turnout Percentage:	44.34 %	Possible Votes	231	OverVoted Races:	0
Number Elected	1	Total Votes	226	UnderVoted Races:	0

CANTON RETAIL TAX

YES (NP)	99
NO (NP)	127

Race Statistics

Registered Voters:	521	Ballots Cast:	231	Blank Race:	5
Race Turnout Percentage:	44.34 %	Possible Votes	231	OverVoted Races:	0
Number Elected	1	Total Votes	226	UnderVoted Races:	0



CANTON 13

CONST AMENDMENT

YES (NP)	236
NO (NP)	156

Race Statistics

Registered Voters:	710	Ballots Cast:	422	Blank Race:	30
Race Turnout Percentage:	59.44 %	Possible Votes	422	OverVoted Races:	0
Number Elected	1	Total Votes	392	UnderVoted Races:	0

US SENATOR

MARK KIRK (R)	219
ALEXI GIANNOULIAS (D)	167
LeALAN JONES (G)	22
MIKE LABNO (LIB)	9
Write-in (NP)	0

Race Statistics

Registered Voters:	716	Ballots Cast:	424	Blank Race:	7
Race Turnout Percentage:	59.22 %	Possible Votes	424	OverVoted Races:	0
Number Elected	1	Total Votes	417	UnderVoted Races:	0

US SENATOR - UNEX

MARK KIRK (R)	199
ALEXI GIANNOULIAS (D)	172
LeALAN JONES (G)	23
MIKE LABNO (LIB)	10
Write-in (NP)	3

Race Statistics

Registered Voters:	716	Ballots Cast:	424	Blank Race:	17
Race Turnout Percentage:	59.22%	Possible Votes	424	OverVoted Races:	0
Number Elected	1	Total Votes	407	UnderVoted Races:	0



CANTON 13

GOV/LT GOVERNOR

BRADY/PLUMMER (R)	200
QUINN/SIMON (D)	177
WHITNEY/CRAWFORD (G)	19
GREEN/RUTLEDGE (LIB)	7
COHEN/SWILLEY (IND)	13
Write-in (NP)	0

Race Statistics

Registered Voters:	710	Ballots Cast:	422	Blank Race:	6
Race Turnout Percentage:	59.44 %	Possible Votes	422	OverVoted Races:	0
Number Elected	1	Total Votes	416	UnderVoted Races:	0

ATTORNEY GENERAL

STEVE KIM (R)	115
LISA MADIGAN (D)	289
DAVID F. BLACK (G)	7
BILL MALAN (LIB)	3

Race Statistics

Registered Voters:	710	Ballots Cast:	422	Blank Race:	7
Race Turnout Percentage:	59.44 %	Possible Votes	422	OverVoted Races:	1
Number Elected	1	Total Votes	415	UnderVoted Races:	0

SECRETARY OF STATE

ROBERT ENRIQUEZ (R)	95
JESSE WHITE (D)	305
No Candidate (NP)	
JOSH HANSON (LIB)	16

Race Statistics

Registered Voters:	710	Ballots Cast:	422	Blank Race:	6
Race Turnout Percentage:	59.44 %	Possible Votes	422	OverVoted Races:	0
Number Elected	1	Total Votes	416	UnderVoted Races:	0



CANTON 13

COMPTROLLER

JUDY BAAR TOPINKA (R)	233
DAVID E. MILLER (D)	143
R. ERIKA SCHAFER (G)	17
JULIE FOX (LIB)	20

Race Statistics

Registered Voters:	710	Ballots Cast:	422	Blank Race:	9
Race Turnout Percentage:	59.44 %	Possible Votes	422	OverVoted Races:	0
Number Elected	1	Total Votes	413	UnderVoted Races:	0

TREASURER

DAN RUTHERFORD (R)	231
ROBIN KELLY (D)	158
SCOTT K. SUMMERS (G)	16
JAMES PAULY (LIB)	6

Race Statistics

Registered Voters:	710	Ballots Cast:	422	Blank Race:	11
Race Turnout Percentage:	59.44 %	Possible Votes	422	OverVoted Races:	0
Number Elected	1	Total Votes	411	UnderVoted Races:	0

17TH CONGRESS DIST

BOBBY SCHILLING (R)	169
PHIL HARE (D)	237
ROGER K. DAVIS (G)	15

Race Statistics

Registered Voters:	716	Ballots Cast:	424	Blank Race:	3
Race Turnout Percentage:	59.22 %	Possible Votes	424	OverVoted Races:	0
Number Elected	1	Total Votes	421	UnderVoted Races:	0

STATE SENATOR 46TH DIST

No Candidate (NP)

DAVID KOEHLER (D)	349
No Candidate (NP)	

Registered Voters:	710	Ballots Cast:	422	Blank Race:	73
Race Turnout Percentage:	59.44 %	Possible Votes	422	OverVoted Races:	0
Number Elected	1	Total Votes	349	UnderVoted Races:	0





CANTON 13

91ST REP DIST

 MICHAEL D. UNES (R)
 221

 MICHAEL K. SMITH (D)
 193

No Candidate (NP)

Race Statistics

Registered Voters:	710	Ballots Cast:	422	Blank Race:	8
Race Turnout Percentage:	59.44 %	Possible Votes	422	OverVoted Races:	0
Number Elected	1	Total Votes	414	UnderVoted Races:	0

COUNTY CLERK

No Candidate (NP)

JAMES NELSON (D) 362 No Candidate (NP)

Race Statistics

Registered Voters:	710	Ballots Cast:	422	Blank Race:	60
Race Turnout Percentage:	59.44 %	Possible Votes	422	OverVoted Races:	0
Number Elected	1	Total Votes	362	UnderVoted Races:	0

COUNTY TREASURER

No Candidate (NP)

VICTORIA HARPER (NP) 359

No Candidate (NP)

Race Statistics

Registered Voters:	710	Ballots Cast:	422	Blank Race:	63
Race Turnout Percentage:	59.44 %	Possible Votes	422	OverVoted Races:	0
Number Elected	1	Total Votes	359	UnderVoted Races:	0

COUNTY SHERIFF

No Candidate (NP)

JEFF STANDARD (D) 376 No Candidate (NP)

Registered Voters:	710	Ballots Cast:	422	Blank Race:	46
Race Turnout Percentage:	59.44 %	Possible Votes	422	OverVoted Races:	0
Number Elected	1	Total Votes	376	UnderVoted Races:	0





CANTON 13

REG SUPT (F/S)

No Candidate (NP)

DAVID A. DEMLER (D) 353

No Candidate (NP)

Race Statistics

Registered Voters:	710	Ballots Cast:	422	Blank Race:	69
Race Turnout Percentage:	59.44 %	Possible Votes	422	OverVoted Races:	0
Number Elected	1	Total Votes	353	UnderVoted Races:	0

COUNTY BOARD DIST 3

No Candidate (NP)

STEVE CONKLIN (D)	306
JOHN E. TAYLOR (D)	252
NEIL WILLIAMS (D)	253
LARRY G. TAFF (D)	253
No Candidate (NP)	

Race Statistics

Registered Voters:	710	Ballots Cast:	422	Blank Race:	66
Race Turnout Percentage:	59.44 %	Possible Votes	1,688	OverVoted Races:	0
Number Elected	4	Total Votes	356	UnderVoted Races:	360

CIRCUIT COURT JUDGE

STEVEN R. BORDNER (R)	251
JAMES H. HARRELL (D)	159
No Candidate (NP)	

, ,

Race Statistics

Registered Voters:	710	Ballots Cast:	422	Blank Race:	12
Race Turnout Percentage:	59.44 %	Possible Votes	422	OverVoted Races:	0
Number Elected	1	Total Votes	410	UnderVoted Races:	0

RETEN KILBRIDE

YES (NP)	286
NO (NP)	115

Registered Voters:	710	Ballots Cast:	422	Blank Race:	21
Race Turnout Percentage:	59.44 %	Possible Votes	422	OverVoted Races:	0
Number Elected	1	Total Votes	401	UnderVoted Races:	0





CANTON 13

RETEN McDADE

YES (NP)	297
NO (NP)	89

Race Statistics

Registered Voters:	710	Ballots Cast:	422	Blank Race:	36
Race Turnout Percentage:	59.44 %	Possible Votes	422	OverVoted Races:	0
Number Elected	1	Total Votes	386	UnderVoted Races:	0

RETEN STOVERINK

YES (NP)	290
NO (NP)	86

Race Statistics

Registered Voters:	710	Ballots Cast:	422	Blank Race:	46
Race Turnout Percentage:	59.44 %	Possible Votes	422	OverVoted Races:	0
Number Elected	1	Total Votes	376	UnderVoted Races:	0

COUNTY SALES TAX

YES (NP)	200
NO (NP)	214

Race Statistics

Registered Voters:	710	Ballots Cast:	422	Blank Race:	8
Race Turnout Percentage:	59.44 %	Possible Votes	422	OverVoted Races:	0
Number Elected	1	Total Votes	414	UnderVoted Races:	0

CANTON RETAIL TAX

YES (NP)	171
NO (NP)	203

Race Statistics

Registered Voters:	649	Ballots Cast:	382	Blank Race:	8
Race Turnout Percentage:	58.86 %	Possible Votes	382	OverVoted Races:	0
Number Elected	1	Total Votes	374	UnderVoted Races:	0



CANTON 14

CONST AMENDMENT

YES (NP)	263
NO (NP)	134

Race Statistics

Registered Voters:	790	Ballots Cast:	437	Blank Race:	40
Race Turnout Percentage:	55.32 %	Possible Votes	437	OverVoted Races:	0
Number Elected	1	Total Votes	397	UnderVoted Races:	0

US SENATOR

MARK KIRK (R)	225
ALEXI GIANNOULIAS (D)	165
LeALAN JONES (G)	22
MIKE LABNO (LIB)	13
Write-in (NP)	1

Race Statistics

Registered Voters:	802	Ballots Cast:	437	Blank Race:	11
Race Turnout Percentage:	54.49 %	Possible Votes	437	OverVoted Races:	0
Number Elected	1	Total Votes	426	UnderVoted Races:	0

US SENATOR - UNEX

MARK KIRK (R)	209
ALEXI GIANNOULIAS (D)	162
LeALAN JONES (G)	21
MIKE LABNO (LIB)	20
Write-in (NP)	1

Race Statistics

Registered Voters:	802	Ballots Cast:	437	Blank Race:	24
Race Turnout Percentage:	54.49 %	Possible Votes	437	OverVoted Races:	0
Number Elected	1	Total Votes	413	UnderVoted Races:	0



CANTON 14

GOV/LT GOVERNOR

BRADY/PLUMMER (R)	222
QUINN/SIMON (D)	173
WHITNEY/CRAWFORD (G)	19
GREEN/RUTLEDGE (LIB)	5
COHEN/SWILLEY (IND)	13
Write-in (NP)	1

Race Statistics

Registered Voters:	790	Ballots Cast:	437	Blank Race:	4
Race Turnout Percentage:	55.32 %	Possible Votes	437	OverVoted Races:	0
Number Elected	1	Total Votes	433	UnderVoted Races:	0

ATTORNEY GENERAL

STEVE KIM (R)	137
LISA MADIGAN (D)	272
DAVID F. BLACK (G)	17
BILL MALAN (LIB)	5

Race Statistics

Registered Voters:	790	Ballots Cast:	437	Blank Race:	6
Race Turnout Percentage:	55.32 %	Possible Votes	437	OverVoted Races:	0
Number Elected	1	Total Votes	431	UnderVoted Races:	0

SECRETARY OF STATE

ROBERT ENRIQUEZ (R)	101
JESSE WHITE (D)	306
No Candidate (NP)	
JOSH HANSON (LIB)	19

Race Statistics

Registered Voters:	790	Ballots Cast:	437	Blank Race:	10
Race Turnout Percentage:	55.32 %	Possible Votes	437	OverVoted Races:	1
Number Elected	1	Total Votes	427	UnderVoted Races:	0



CANTON 14

COMPTROLLER

JUDY BAAR TOPINKA (R)	214
DAVID E. MILLER (D)	177
R. ERIKA SCHAFER (G)	22
JULIE FOX (LIB)	12

Race Statistics

Registered Voters:	790	Ballots Cast:	437	Blank Race:	12
Race Turnout Percentage:	55.32 %	Possible Votes	437	OverVoted Races:	0
Number Elected	1	Total Votes	425	UnderVoted Races:	0

TREASURER

DAN RUTHERFORD (R)	229
ROBIN KELLY (D)	169
SCOTT K. SUMMERS (G)	17
JAMES PAULY (LIB)	8

Race Statistics

Registered Voters:	790	Ballots Cast:	437	Blank Race:	14
Race Turnout Percentage:	55.32 %	Possible Votes	437	OverVoted Races:	0
Number Elected	1	Total Votes	423	UnderVoted Races:	0

17TH CONGRESS DIST

BOBBY SCHILLING (R)	178
PHIL HARE (D)	219
ROGER K. DAVIS (G)	30

Race Statistics

Registered Voters:	802	Ballots Cast:	437	Blank Race:	9
Race Turnout Percentage:	54.49 %	Possible Votes	437	OverVoted Races:	1
Number Elected	1	Total Votes	428	UnderVoted Races:	0

STATE SENATOR 46TH DIST

No Candidate (NP)

DAVID KOEHLER (D)	348
No Candidate (NP)	

Registered Voters:	790	Ballots Cast:	437	Blank Race:	89
Race Turnout Percentage:	55.32 %	Possible Votes	437	OverVoted Races:	0
Number Elected	1	Total Votes	348	UnderVoted Races:	0





CANTON 14

91ST REP DIST

MICHAEL D. UNES (R)	220
MICHAEL K. SMITH (D)	213

No Candidate (NP)

Race Statistics

Registered Voters:	790	Ballots Cast:	437	Blank Race:	4
Race Turnout Percentage:	55.32 %	Possible Votes	437	OverVoted Races:	0
Number Elected	1	Total Votes	433	UnderVoted Races:	0

COUNTY CLERK

No Candidate (NP)

JAMES NELSON (D) 363 No Candidate (NP)

Race Statistics

Registered Voters:	790	Ballots Cast:	437	Blank Race:	74
Race Turnout Percentage:	55.32 %	Possible Votes	437	OverVoted Races:	0
Number Elected	1	Total Votes	363	UnderVoted Races:	0

COUNTY TREASURER

No Candidate (NP)

VICTORIA HARPER (NP) 349
No Candidate (NP)

Race Statistics

Registered Voters:	790	Ballots Cast:	437	Blank Race:	88
Race Turnout Percentage:	55.32 %	Possible Votes	437	OverVoted Races:	0
Number Elected	1	Total Votes	349	UnderVoted Races:	0

COUNTY SHERIFF

No Candidate (NP)

JEFF STANDARD (D) 374 No Candidate (NP)

Registered Voters:	790	Ballots Cast:	437	Blank Race:	63
Race Turnout Percentage:	55.32 %	Possible Votes	437	OverVoted Races:	0
Number Elected	1	Total Votes	374	UnderVoted Races:	0





CANTON 14

REG SUPT (F/S)

No Candidate (NP)

DAVID A. DEMLER (D) 351 No Candidate (NP)

Race Statistics

Registered Voters:	790	Ballots Cast:	437	Blank Race:	86
Race Turnout Percentage:	55.32 %	Possible Votes	437	OverVoted Races:	0
Number Elected	1	Total Votes	351	UnderVoted Races:	0

COUNTY BOARD DIST 1

No Candidate (NP)

CRAIG A. MEDUS (D)	276
DELBERT D. PARSON (D)	263
ED HUGGINS (D)	238
DOUGLAS E. MANOCK (D)	244
No Candidate (NP)	

Race Statistics

Registered Voters:	790	Ballots Cast:	437	Blank Race:	91
Race Turnout Percentage:	55.32 %	Possible Votes	1,748	OverVoted Races:	0
Number Elected	4	Total Votes	346	UnderVoted Races:	363

CIRCUIT COURT JUDGE

STEVEN R. BORDNER (R) 261

JAMES H. HARRELL (D) 165

No Candidate (NP)

Race Statistics

Registered Voters:	790	Ballots Cast:	437	Blank Race:	11
Race Turnout Percentage:	55.32 %	Possible Votes	437	OverVoted Races:	0
Number Elected	1	Total Votes	426	UnderVoted Races:	0

RETEN KILBRIDE

YES (NP)	290
NO (NP)	116

Registered Voters:	790	Ballots Cast:	437	Blank Race:	31
Race Turnout Percentage:	55.32 %	Possible Votes	437	OverVoted Races:	0
Number Elected	1	Total Votes	406	UnderVoted Races:	0





CANTON 14

RETEN McDADE

YES (NP)	289
NO (NP)	99

Race Statistics

Registered Voters:	790	Ballots Cast:	437	Blank Race:	49
Race Turnout Percentage:	55.32 %	Possible Votes	437	OverVoted Races:	0
Number Elected	1	Total Votes	388	UnderVoted Races:	0

RETEN STOVERINK

YES (NP)	295
NO (NP)	87

Race Statistics

Registered Voters:	790	Ballots Cast:	437	Blank Race:	55
Race Turnout Percentage:	55.32 %	Possible Votes	437	OverVoted Races:	0
Number Elected	1	Total Votes	382	UnderVoted Races:	0

COUNTY SALES TAX

YES (NP)	172
NO (NP)	251

Race Statistics

Registered Voters:	790	Ballots Cast:	437	Blank Race:	14
Race Turnout Percentage:	55.32 %	Possible Votes	437	OverVoted Races:	0
Number Elected	1	Total Votes	423	UnderVoted Races:	0

CANTON RETAIL TAX

YES (NP)	134
NO (NP)	212

Race Statistics

Registered Voters:	650	Ballots Cast:	355	Blank Race:	8
Race Turnout Percentage:	54.62 %	Possible Votes	355	OverVoted Races:	1
Number Elected	1	Total Votes	347	UnderVoted Races:	0



CANTON 15

CONST AMENDMENT

YES (NP)	166
NO (NP)	107

Race Statistics

Registered Voters:	602	Ballots Cast:	304	Blank Race:	31
Race Turnout Percentage:	50.50 %	Possible Votes	304	OverVoted Races:	0
Number Elected	1	Total Votes	273	UnderVoted Races:	0

US SENATOR

MARK KIRK (R)	130
ALEXI GIANNOULIAS (D)	146
LeALAN JONES (G)	16
MIKE LABNO (LIB)	5
Write-in (NP)	0

Race Statistics

Registered Voters:	612	Ballots Cast:	304	Blank Race:	6
Race Turnout Percentage:	49.67 %	Possible Votes	304	OverVoted Races:	1
Number Elected	1	Total Votes	298	UnderVoted Races:	0

US SENATOR - UNEX

MARK KIRK (R)	124
ALEXI GIANNOULIAS (D)	141
LeALAN JONES (G)	13
MIKE LABNO (LIB)	7
Write-in (NP)	0

Race Statistics

Registered Voters:	612	Ballots Cast:	304	Blank Race:	18
Race Turnout Percentage:	49.67 %	Possible Votes	304	OverVoted Races:	1
Number Elected	1	Total Votes	286	UnderVoted Races:	0



CANTON 15

GOV/LT GOVERNOR

BRADY/PLUMMER (R)	124
QUINN/SIMON (D)	145
WHITNEY/CRAWFORD (G)	10
GREEN/RUTLEDGE (LIB)	1
COHEN/SWILLEY (IND)	19
Write-in (NP)	1

Race Statistics

Registered Voters:	602	Ballots Cast:	304	Blank Race:	3
Race Turnout Percentage:	50.50 %	Possible Votes	304	OverVoted Races:	1
Number Elected	1	Total Votes	301	UnderVoted Races:	0

ATTORNEY GENERAL

STEVE KIM (R)	64
LISA MADIGAN (D)	225
DAVID F. BLACK (G)	11
BILL MALAN (LIB)	2

Race Statistics

Registered Voters:	602	Ballots Cast:	304	Blank Race:	1
Race Turnout Percentage:	50.50 %	Possible Votes	304	OverVoted Races:	1
Number Elected	1	Total Votes	303	UnderVoted Races:	0

SECRETARY OF STATE

ROBERT ENRIQUEZ (R)	60
JESSE WHITE (D)	237
No Candidate (NP)	
JOSH HANSON (LIB)	5

Race Statistics

Registered Voters:	602	Ballots Cast:	304	Blank Race:	2
Race Turnout Percentage:	50.50 %	Possible Votes	304	OverVoted Races:	0
Number Elected	1	Total Votes	302	UnderVoted Races:	0



CANTON 15

COMPTROLLER

JUDY BAAR TOPINKA (R)	128
DAVID E. MILLER (D)	148
R. ERIKA SCHAFER (G)	12
JULIE FOX (LIB)	10

Race Statistics

Registered Voters:	602	Ballots Cast:	304	Blank Race:	5
Race Turnout Percentage:	50.50 %	Possible Votes	304	OverVoted Races:	1
Number Elected	1	Total Votes	299	UnderVoted Races:	0

TREASURER

DAN RUTHERFORD (R)	127
ROBIN KELLY (D)	152
SCOTT K. SUMMERS (G)	14
JAMES PAULY (LIB)	3

Race Statistics

Registered Voters:	602	Ballots Cast:	304	Blank Race:	8
Race Turnout Percentage:	50.50 %	Possible Votes	304	OverVoted Races:	0
Number Elected	1	Total Votes	296	UnderVoted Races:	0

17TH CONGRESS DIST

BOBBY SCHILLING (R)	94
PHIL HARE (D)	194
ROGER K. DAVIS (G)	13

Race Statistics

Registered Voters:	612	Ballots Cast:	304	Blank Race:	3
Race Turnout Percentage:	49.67 %	Possible Votes	304	OverVoted Races:	0
Number Elected	1	Total Votes	301	UnderVoted Races:	0

STATE SENATOR 46TH DIST

No Candidate (NP)

DAVID KOEHLER (D)	266
No Candidate (NP)	

Registered Voters:	602	Ballots Cast:	304	Blank Race:	38
Race Turnout Percentage:	50.50 %	Possible Votes	304	OverVoted Races:	0
Number Elected	1	Total Votes	266	UnderVoted Races:	0





CANTON 15

91ST REP DIST

MICHAEL D. UNES (R) 115
MICHAEL K. SMITH (D) 185
No Candidate (NP)

Race Statistics

Registered Voters: 602 **Ballots Cast:** 304 Blank Race: 4 Race Turnout Percentage: 50.50% Possible Votes 304 OverVoted Races: 0 Number Elected **Total Votes** 300 UnderVoted Races: 0 1

COUNTY CLERK

No Candidate (NP)

JAMES NELSON (D) 272 No Candidate (NP)

Race Statistics

602 Registered Voters: Ballots Cast: 304 Blank Race: 32 Race Turnout Percentage: 50.50% Possible Votes 304 OverVoted Races: 0 Number Elected **Total Votes** 272 UnderVoted Races: 0

COUNTY TREASURER

No Candidate (NP)

VICTORIA HARPER (NP) 264
No Candidate (NP)

Race Statistics

602 304 40 Registered Voters: Ballots Cast: Blank Race: Race Turnout Percentage: 50.50% Possible Votes 304 OverVoted Races: 0 Number Elected 1 **Total Votes** 264 UnderVoted Races: 0

COUNTY SHERIFF

No Candidate (NP)

JEFF STANDARD (D) 275 No Candidate (NP)

Race Statistics

602 304 29 Registered Voters: **Ballots Cast:** Blank Race: 50.50% 304 0 Race Turnout Percentage: Possible Votes OverVoted Races: 275 Number Elected 1 **Total Votes** UnderVoted Races: 0





CANTON 15

REG SUPT (F/S)

No Candidate (NP)

DAVID A. DEMLER (D) 258 No Candidate (NP)

Race		

Registered Voters:	602	Ballots Cast:	304	Blank Race:	46
Race Turnout Percentage:	50.50 %	Possible Votes	304	OverVoted Races:	0
Number Elected	1	Total Votes	258	UnderVoted Races:	0

COUNTY BOARD DIST 1

No Candidate (NP)

CRAIG A. MEDUS (D)	190
DELBERT D. PARSON (D)	192
ED HUGGINS (D)	175
DOUGLAS E. MANOCK (D)	184
No Candidate (NP)	

Race Statistics

Registered Voters:	602	Ballots Cast:	304	Blank Race:	45
Race Turnout Percentage:	50.50 %	Possible Votes	1,216	OverVoted Races:	0
Number Elected	4	Total Votes	259	UnderVoted Races:	295

CIRCUIT COURT JUDGE

STEVEN R. BORDNER (R) 156

JAMES H. HARRELL (D) 139

No Candidate (NP)

Race Statistics

Registered Voters:	602	Ballots Cast:	304	Blank Race:	9
Race Turnout Percentage:	50.50 %	Possible Votes	304	OverVoted Races:	0
Number Elected	1	Total Votes	295	UnderVoted Races:	0

RETEN KILBRIDE

YES (NP) 225 NO (NP) 60

Registered Voters:	602	Ballots Cast:	304	Blank Race:	19
Race Turnout Percentage:	50.50 %	Possible Votes	304	OverVoted Races:	0
Number Elected	1	Total Votes	285	UnderVoted Races:	0





CANTON 15

RETEN McDADE

YES (NP)	215
NO (NP)	62

Race Statistics

Registered Voters:	602	Ballots Cast:	304	Blank Race:	26
Race Turnout Percentage:	50.50 %	Possible Votes	304	OverVoted Races:	1
Number Elected	1	Total Votes	278	UnderVoted Races:	0

RETEN STOVERINK

YES (NP)	208
NO (NP)	64

Race Statistics

Registered Voters:	602	Ballots Cast:	304	Blank Race:	32
Race Turnout Percentage:	50.50 %	Possible Votes	304	OverVoted Races:	0
Number Elected	1	Total Votes	272	UnderVoted Races:	0

COUNTY SALES TAX

YES (NP)	105
NO (NP)	190

Race Statistics

Registered Voters:	602	Ballots Cast:	304	Blank Race:	8
Race Turnout Percentage:	50.50 %	Possible Votes	304	OverVoted Races:	1
Number Elected	1	Total Votes	296	UnderVoted Races:	0

CANTON RETAIL TAX

YES (NP)	90
NO (NP)	197

Race Statistics

Registered Voters:	580	Ballots Cast:	293	Blank Race:	6
Race Turnout Percentage:	50.52 %	Possible Votes	293	OverVoted Races:	0
Number Elected	1	Total Votes	287	UnderVoted Races:	0



CANTON 16

CONST AMENDMENT

YES (NP)	309
NO (NP)	166

Race Statistics

Registered Voters:	848	Ballots Cast:	542	Blank Race:	67
Race Turnout Percentage:	63.92 %	Possible Votes	542	OverVoted Races:	0
Number Elected	1	Total Votes	475	UnderVoted Races:	0

US SENATOR

MARK KIRK (R)	293
ALEXI GIANNOULIAS (D)	201
LeALAN JONES (G)	14
MIKE LABNO (LIB)	16
Write-in (NP)	0

Race Statistics

Registered Voters:	857	Ballots Cast:	542	Blank Race:	18
Race Turnout Percentage:	63.24 %	Possible Votes	542	OverVoted Races:	0
Number Elected	1	Total Votes	524	UnderVoted Races:	0

US SENATOR - UNEX

MARK KIRK (R)	289
ALEXI GIANNOULIAS (D)	183
LeALAN JONES (G)	19
MIKE LABNO (LIB)	15
Write-in (NP)	0

Race Statistics

Registered Voters:	857	Ballots Cast:	542	Blank Race:	36
Race Turnout Percentage:	63.24 %	Possible Votes	542	OverVoted Races:	0
Number Elected	1	Total Votes	506	UnderVoted Races:	0



CANTON 16

GOV/LT GOVERNOR

BRADY/PLUMMER (R)	287
QUINN/SIMON (D)	216
WHITNEY/CRAWFORD (G)	12
GREEN/RUTLEDGE (LIB)	4
COHEN/SWILLEY (IND)	15
Write-in (NP)	0

Race Statistics

Registered Voters:	848	Ballots Cast:	542	Blank Race:	6
Race Turnout Percentage:	63.92 %	Possible Votes	542	OverVoted Races:	2
Number Elected	1	Total Votes	536	UnderVoted Races:	0

ATTORNEY GENERAL

STEVE KIM (R)	161
LISA MADIGAN (D)	357
DAVID F. BLACK (G)	5
BILL MALAN (LIB)	7

Race Statistics

Registered Voters:	848	Ballots Cast:	542	Blank Race:	12
Race Turnout Percentage:	63.92 %	Possible Votes	542	OverVoted Races:	0
Number Elected	1	Total Votes	530	UnderVoted Races:	0

SECRETARY OF STATE

ROBERT ENRIQUEZ (R)	132
JESSE WHITE (D)	394
No Candidate (NP)	
JOSH HANSON (LIB)	10

Race Statistics

Registered Voters:	848	Ballots Cast:	542	Blank Race:	6
Race Turnout Percentage:	63.92 %	Possible Votes	542	OverVoted Races:	0
Number Elected	1	Total Votes	536	UnderVoted Races:	0



CANTON 16

COMPTROLLER

JUDY BAAR TOPINKA (R)	322
DAVID E. MILLER (D)	161
R. ERIKA SCHAFER (G)	16
JULIE FOX (LIB)	23

Race Statistics

Registered Voters:	848	Ballots Cast:	542	Blank Race:	20
Race Turnout Percentage:	63.92 %	Possible Votes	542	OverVoted Races:	0
Number Elected	1	Total Votes	522	UnderVoted Races:	0

TREASURER

DAN RUTHERFORD (R)	314
ROBIN KELLY (D)	184
SCOTT K. SUMMERS (G)	8
JAMES PAULY (LIB)	13

Race Statistics

Registered Voters:	848	Ballots Cast:	542	Blank Race:	23
Race Turnout Percentage:	63.92%	Possible Votes	542	OverVoted Races:	0
Number Elected	1	Total Votes	519	UnderVoted Races:	0

17TH CONGRESS DIST

BOBBY SCHILLING (R)	237
PHIL HARE (D)	285
ROGER K. DAVIS (G)	13

Race Statistics

Registered Voters:	857	Ballots Cast:	542	Blank Race:	7
Race Turnout Percentage:	63.24 %	Possible Votes	542	OverVoted Races:	0
Number Elected	1	Total Votes	535	UnderVoted Races:	0

STATE SENATOR 46TH DIST

No Candidate (NP)

DAVID KOEHLER (D)	451
No Candidate (NP)	

Registered Voters:	848	Ballots Cast:	542	Blank Race:	91
Race Turnout Percentage:	63.92 %	Possible Votes	542	OverVoted Races:	0
Number Elected	1	Total Votes	451	UnderVoted Races:	0





CANTON 16

91ST REP DIST

 MICHAEL D. UNES (R)
 312

 MICHAEL K. SMITH (D)
 222

No Candidate (NP)

Race Statistics

Registered Voters:	848	Ballots Cast:	542	Blank Race:	8
Race Turnout Percentage:	63.92 %	Possible Votes	542	OverVoted Races:	0
Number Elected	1	Total Votes	534	UnderVoted Races:	0

COUNTY CLERK

No Candidate (NP)

JAMES NELSON (D) 458 No Candidate (NP)

Race Statistics

Registered Voters:	848	Ballots Cast:	542	Blank Race:	84
Race Turnout Percentage:	63.92 %	Possible Votes	542	OverVoted Races:	0
Number Elected	1	Total Votes	458	UnderVoted Races:	0

COUNTY TREASURER

No Candidate (NP)

VICTORIA HARPER (NP) 445 No Candidate (NP)

Race Statistics

Registered Voters:	848	Ballots Cast:	542	Blank Race:	97
Race Turnout Percentage:	63.92 %	Possible Votes	542	OverVoted Races:	0
Number Elected	1	Total Votes	445	UnderVoted Races:	0

COUNTY SHERIFF

No Candidate (NP)

JEFF STANDARD (D) 480 No Candidate (NP)

Registered Voters:	848	Ballots Cast:	542	Blank Race:	62
Race Turnout Percentage:	63.92 %	Possible Votes	542	OverVoted Races:	0
Number Elected	1	Total Votes	480	UnderVoted Races:	0





CANTON 16

REG SUPT (F/S)

No Candidate (NP)

DAVID A. DEMLER (D) 457

No Candidate (NP)

Race Statistics

Registered Voters:	848	Ballots Cast:	542	Blank Race:	85
Race Turnout Percentage:	63.92 %	Possible Votes	542	OverVoted Races:	0
Number Elected	1	Total Votes	457	UnderVoted Races:	0

COUNTY BOARD DIST 1

No Candidate (NP)

CRAIG A. MEDUS (D)	383
DELBERT D. PARSON (D)	314
ED HUGGINS (D)	290
DOUGLAS E. MANOCK (D)	313
No Candidate (NP)	

Race Statistics

Registered Voters:	848	Ballots Cast:	542	Blank Race:	91
Race Turnout Percentage:	63.92 %	Possible Votes	2,168	OverVoted Races:	0
Number Elected	4	Total Votes	451	UnderVoted Races:	504

CIRCUIT COURT JUDGE

STEVEN R. BORDNER (R)	360
JAMES H. HARRELL (D)	161

No Candidate (NP)

Race Statistics

Registered Voters:	848	Ballots Cast:	542	Blank Race:	21
Race Turnout Percentage:	63.92 %	Possible Votes	542	OverVoted Races:	0
Number Elected	1	Total Votes	521	UnderVoted Races:	0

RETEN KILBRIDE

YES (NP)	357
NO (NP)	139

Registered Voters:	848	Ballots Cast:	542	Blank Race:	45
Race Turnout Percentage:	63.92 %	Possible Votes	542	OverVoted Races:	1
Number Elected	1	Total Votes	497	UnderVoted Races:	0





CANTON 16

RETEN McDADE

YES (NP)	337
NO (NP)	130

Race Statistics

Registered Voters:	848	Ballots Cast:	542	Blank Race:	74
Race Turnout Percentage:	63.92 %	Possible Votes	542	OverVoted Races:	1
Number Elected	1	Total Votes	468	UnderVoted Races:	0

RETEN STOVERINK

YES (NP)	354
NO (NP)	105

Race Statistics

Registered Voters:	848	Ballots Cast:	542	Blank Race:	83
Race Turnout Percentage:	63.92 %	Possible Votes	542	OverVoted Races:	0
Number Elected	1	Total Votes	459	UnderVoted Races:	0

COUNTY SALES TAX

YES (NP)	251
NO (NP)	273

Race Statistics

Registered Voters:	848	Ballots Cast:	542	Blank Race:	18
Race Turnout Percentage:	63.92 %	Possible Votes	542	OverVoted Races:	0
Number Elected	1	Total Votes	524	UnderVoted Races:	0

CANTON RETAIL TAX

YES (NP)	235
NO (NP)	290

Race Statistics

Registered Voters:	848	Ballots Cast:	542	Blank Race:	17
Race Turnout Percentage:	63.92 %	Possible Votes	542	OverVoted Races:	0
Number Elected	1	Total Votes	525	UnderVoted Races:	0



CASS

CONST AMENDMENT

YES (NP)	132
NO (NP)	90

Race Statistics

Registered Voters:	416	Ballots Cast:	243	Blank Race:	20
Race Turnout Percentage:	58.41%	Possible Votes	243	OverVoted Races:	1
Number Elected	1	Total Votes	223	UnderVoted Races:	0

US SENATOR

MARK KIRK (R)	127
ALEXI GIANNOULIAS (D)	85
LeALAN JONES (G)	19
MIKE LABNO (LIB)	5
Write-in (NP)	0

Race Statistics

Registered Voters:	418	Ballots Cast:	243	Blank Race:	7
Race Turnout Percentage:	58.13 %	Possible Votes	243	OverVoted Races:	0
Number Elected	1	Total Votes	236	UnderVoted Races:	0

US SENATOR - UNEX

MARK KIRK (R)	119
ALEXI GIANNOULIAS (D)	83
LeALAN JONES (G)	17
MIKE LABNO (LIB)	8
Write-in (NP)	0

Race Statistics

Registered Voters:	418	Ballots Cast:	243	Blank Race:	16
Race Turnout Percentage:	58.13%	Possible Votes	243	OverVoted Races:	0
Number Elected	1	Total Votes	227	UnderVoted Races:	0



139 CASS

CASS

GOV/LT GOVERNOR

BRADY/PLUMMER (R)	131
QUINN/SIMON (D)	88
WHITNEY/CRAWFORD (G)	11
GREEN/RUTLEDGE (LIB)	2
COHEN/SWILLEY (IND)	8
Write-in (NP)	0

Race Statistics

Registered Voters:	416	Ballots Cast:	243	Blank Race:	3
Race Turnout Percentage:	58.41%	Possible Votes	243	OverVoted Races:	0
Number Elected	1	Total Votes	240	UnderVoted Races:	0

ATTORNEY GENERAL

STEVE KIM (R)	77
LISA MADIGAN (D)	152
DAVID F. BLACK (G)	5
BILL MALAN (LIB)	2

Race Statistics

Registered Voters:	416	Ballots Cast:	243	Blank Race:	6
Race Turnout Percentage:	58.41%	Possible Votes	243	OverVoted Races:	1
Number Elected	1	Total Votes	237	UnderVoted Races:	0

SECRETARY OF STATE

ROBERT ENRIQUEZ (R)	61
JESSE WHITE (D)	168
No Candidate (NP)	
JOSH HANSON (LIB)	11

Race Statistics

Registered Voters:	416	Ballots Cast:	243	Blank Race:	3
Race Turnout Percentage:	58.41%	Possible Votes	243	OverVoted Races:	0
Number Elected	1	Total Votes	240	UnderVoted Races:	0



140 CASS

CASS

COMPTROLLER

JUDY BAAR TOPINKA (R)	130
DAVID E. MILLER (D)	88
R. ERIKA SCHAFER (G)	8
JULIE FOX (LIB)	8

Race Statistics

Registered Voters:	416	Ballots Cast:	243	Blank Race:	8
Race Turnout Percentage:	58.41%	Possible Votes	243	OverVoted Races:	1
Number Elected	1	Total Votes	235	UnderVoted Races:	0

TREASURER

DAN RUTHERFORD (R)	118
ROBIN KELLY (D)	101
SCOTT K. SUMMERS (G)	8
JAMES PAULY (LIB)	6

Race Statistics

Registered Voters:	416	Ballots Cast:	243	Blank Race:	10
Race Turnout Percentage:	58.41%	Possible Votes	243	OverVoted Races:	0
Number Elected	1	Total Votes	233	UnderVoted Races:	0

17TH CONGRESS DIST

BOBBY SCHILLING (R)	114
PHIL HARE (D)	111
ROGER K. DAVIS (G)	13


Race Statistics

Registered Voters:	418	Ballots Cast:	243	Blank Race:	5
Race Turnout Percentage:	58.13%	Possible Votes	243	OverVoted Races:	0
Number Elected	1	Total Votes	238	UnderVoted Races:	0

94TH REP DIST

RICH MYERS (R)	143
EARL W. GODT II (D)	90
No Candidate (NP)	

Registered Voters:	416	Ballots Cast:	243	Blank Race:	10
Race Turnout Percentage:	58.41 %	Possible Votes	243	OverVoted Races:	0
Number Elected	1	Total Votes	233	UnderVoted Races:	0





CASS

COUNTY CLERK

No Candidate (NP)

JAMES NELSON (D) 208

No Candidate (NP)

Race Statistics

Registered Voters:	416	Ballots Cast:	243	Blank Race:	35
Race Turnout Percentage:	58.41%	Possible Votes	243	OverVoted Races:	0
Number Elected	1	Total Votes	208	UnderVoted Races:	0

COUNTY TREASURER

No Candidate (NP)

VICTORIA HARPER (NP) 199 No Candidate (NP)

Race Statistics

Registered Voters:	416	Ballots Cast:	243	Blank Race:	44
Race Turnout Percentage:	58.41%	Possible Votes	243	OverVoted Races:	0
Number Elected	1	Total Votes	199	UnderVoted Races:	0

COUNTY SHERIFF

No Candidate (NP)

JEFF STANDARD (D) 206 No Candidate (NP)

Race Statistics

Registered Voters:	416	Ballots Cast:	243	Blank Race:	37
Race Turnout Percentage:	58.41%	Possible Votes	243	OverVoted Races:	0
Number Elected	1	Total Votes	206	UnderVoted Races:	0

REG SUPT (F/S)

No Candidate (NP)

DAVID A. DEMLER (D) 209 No Candidate (NP)

Registered Voters:	416	Ballots Cast:	243	Blank Race:	34
Race Turnout Percentage:	58.41%	Possible Votes	243	OverVoted Races:	0
Number Elected	1	Total Votes	209	UnderVoted Races:	0





CASS

COUNTY BOARD DIST 2

No Candidate (NP)

VICKI SUE HOKE (D)	141
BOB BUCHER (D)	128
GARRY HENSLEY (D)	143

No Candidate (NP)

Race Statistics

Registered Voters:	416	Ballots Cast:	243	Blank Race:	40
Race Turnout Percentage:	58.41 %	Possible Votes	729	OverVoted Races:	0
Number Elected	3	Total Votes	203	UnderVoted Races:	197

CIRCUIT COURT JUDGE

STEVEN R. BORDNER (R)	152
JAMES H. HARRELL (D)	77
No Candidate (NP)	

Race Statistics

Registered Voters:	416	Ballots Cast:	243	Blank Race:	14
Race Turnout Percentage:	58.41%	Possible Votes	243	OverVoted Races:	0
Number Elected	1	Total Votes	229	UnderVoted Races:	0

RETEN KILBRIDE

YES (NP)	154
NO (NP)	65

Race Statistics

Registered Voters:	416	Ballots Cast:	243	Blank Race:	24
Race Turnout Percentage:	58.41 %	Possible Votes	243	OverVoted Races:	0
Number Elected	1	Total Votes	219	UnderVoted Races:	0

RETEN McDADE

YES (NP)	155
NO (NP)	49

Registered Voters:	416	Ballots Cast:	243	Blank Race:	39
Race Turnout Percentage:	58.41%	Possible Votes	243	OverVoted Races:	0
Number Elected	1	Total Votes	204	UnderVoted Races:	0





CASS

RETEN STOVERINK

YES (NP)	142
NO (NP)	54

Race Statistics

Registered Voters:	416	Ballots Cast:	243	Blank Race:	47
Race Turnout Percentage:	58.41%	Possible Votes	243	OverVoted Races:	0
Number Elected	1	Total Votes	196	UnderVoted Races:	0

COUNTY SALES TAX

YES (NP)	110
NO (NP)	128

Race Statistics

Registered Voters:	416	Ballots Cast:	243	Blank Race:	5
Race Turnout Percentage:	58.41 %	Possible Votes	243	OverVoted Races:	0
Number Elected	1	Total Votes	238	UnderVoted Races:	0

CASS TWP RD EQUIP/BLD

YES (NP)	106
NO (NP)	132

Race Statistics

Registered Voters:	416	Ballots Cast:	243	Blank Race:	5
Race Turnout Percentage:	58.41%	Possible Votes	243	OverVoted Races:	0
Number Elected	1	Total Votes	238	UnderVoted Races:	0

CASS TWP PERM ROAD

YES (NP)	115
NO (NP)	123

Race Statistics

Registered Voters:	416	Ballots Cast:	243	Blank Race:	5
Race Turnout Percentage:	58.41%	Possible Votes	243	OverVoted Races:	0
Number Elected	1	Total Votes	238	UnderVoted Races:	0



144 CASS

DEERFIELD

CONST AMENDMENT

YES (NP)	72
NO (NP)	35

Race Statistics

Registered Voters:	212	Ballots Cast:	115	Blank Race:	8
Race Turnout Percentage:	54.25 %	Possible Votes	115	OverVoted Races:	0
Number Elected	1	Total Votes	107	UnderVoted Races:	0

US SENATOR

MARK KIRK (R)	70
ALEXI GIANNOULIAS (D)	34
LeALAN JONES (G)	6
MIKE LABNO (LIB)	3
Write-in (NP)	0

Race Statistics

Registered Voters:	214	Ballots Cast:	115	Blank Race:	2
Race Turnout Percentage:	53.74 %	Possible Votes	115	OverVoted Races:	0
Number Elected	1	Total Votes	113	UnderVoted Races:	0

US SENATOR - UNEX

MARK KIRK (R)	68
ALEXI GIANNOULIAS (D)	33
LeALAN JONES (G)	8
MIKE LABNO (LIB)	4
Write-in (NP)	0

Race Statistics

Registered Voters:	214	Ballots Cast:	115	Blank Race:	2
Race Turnout Percentage:	53.74 %	Possible Votes	115	OverVoted Races:	0
Number Elected	1	Total Votes	113	UnderVoted Races:	0



145 DEERFIELD

DEERFIELD

GOV/LT GOVERNOR

BRADY/PLUMMER (R)	82
QUINN/SIMON (D)	28
WHITNEY/CRAWFORD (G)	2
GREEN/RUTLEDGE (LIB)	2
COHEN/SWILLEY (IND)	1
Write-in (NP)	0

Race Statistics

Registered Voters:	212	Ballots Cast:	115	Blank Race:	0
Race Turnout Percentage:	54.25 %	Possible Votes	115	OverVoted Races:	0
Number Elected	1	Total Votes	115	UnderVoted Races:	0

ATTORNEY GENERAL

STEVE KIM (R)	47
LISA MADIGAN (D)	64
DAVID F. BLACK (G)	2
BILL MALAN (LIB)	2

Race Statistics

Registered Voters:	212	Ballots Cast:	115	Blank Race:	0
Race Turnout Percentage:	54.25 %	Possible Votes	115	OverVoted Races:	0
Number Elected	1	Total Votes	115	UnderVoted Races:	0

SECRETARY OF STATE

ROBERT ENRIQUEZ (R)	42
JESSE WHITE (D)	68
No Candidate (NP)	
JOSH HANSON (LIB)	2

Race Statistics

Registered Voters:	212	Ballots Cast:	115	Blank Race:	3
Race Turnout Percentage:	54.25 %	Possible Votes	115	OverVoted Races:	0
Number Elected	1	Total Votes	112	UnderVoted Races:	0



146 DEERFIELD

DEERFIELD

COMPTROLLER

JUDY BAAR TOPINKA (R)	81
DAVID E. MILLER (D)	27
R. ERIKA SCHAFER (G)	1
JULIE FOX (LIB)	3

Race Statistics

Registered Voters:	212	Ballots Cast:	115	Blank Race:	3
Race Turnout Percentage:	54.25 %	Possible Votes	115	OverVoted Races:	0
Number Elected	1	Total Votes	112	UnderVoted Races:	0

TREASURER

DAN RUTHERFORD (R)	78
ROBIN KELLY (D)	30
SCOTT K. SUMMERS (G)	4
JAMES PAULY (LIB)	1

Race Statistics

Registered Voters:	212	Ballots Cast:	115	Blank Race:	2
Race Turnout Percentage:	54.25 %	Possible Votes	115	OverVoted Races:	0
Number Elected	1	Total Votes	113	UnderVoted Races:	0

17TH CONGRESS DIST

BOBBY SCHILLING (R)	67
PHIL HARE (D)	40
ROGER K. DAVIS (G)	6

Race Statistics

Registered Voters:	214	Ballots Cast:	115	Blank Race:	2
Race Turnout Percentage:	53.74 %	Possible Votes	115	OverVoted Races:	0
Number Elected	1	Total Votes	113	UnderVoted Races:	0

94TH REP DIST

RICH MYERS (R)	96
EARL W. GODT II (D)	17
No Candidate (NP)	

Registered Voters:	212	Ballots Cast:	115	Blank Race:	2
Race Turnout Percentage:	54.25 %	Possible Votes	115	OverVoted Races:	0
Number Elected	1	Total Votes	113	UnderVoted Races:	0





DEERFIELD

COUNTY CLERK

No Candidate (NP)

JAMES NELSON (D) 86

No Candidate (NP)

Race Statistics

Registered Voters:	212	Ballots Cast:	115	Blank Race:	29
Race Turnout Percentage:	54.25 %	Possible Votes	115	OverVoted Races:	0
Number Elected	1	Total Votes	86	UnderVoted Races:	0

COUNTY TREASURER

No Candidate (NP)

VICTORIA HARPER (NP) 92 No Candidate (NP)

Race Statistics

Registered Voters:	212	Ballots Cast:	115	Blank Race:	23
Race Turnout Percentage:	54.25 %	Possible Votes	115	OverVoted Races:	0
Number Elected	1	Total Votes	92	UnderVoted Races:	0

COUNTY SHERIFF

No Candidate (NP)

JEFF STANDARD (D) 88
No Candidate (NP)

Race Statistics

Registered Voters:	212	Ballots Cast:	115	Blank Race:	27
Race Turnout Percentage:	54.25 %	Possible Votes	115	OverVoted Races:	0
Number Elected	1	Total Votes	88	UnderVoted Races:	0

REG SUPT (F/S)

No Candidate (NP)

DAVID A. DEMLER (D) 83 No Candidate (NP)

Race Statistics

Registered Voters:	210	Ballots Cast:	113	Blank Race:	30
Race Turnout Percentage:	53.81%	Possible Votes	113	OverVoted Races:	0
Number Elected	1	Total Votes	83	UnderVoted Races:	0



148 DEERFIELD

DEERFIELD

REG SUPT (M/H)

JOHN MEIXNER (R) 2

No Candidate (NP)

No Candidate (NP)

Race Statistics

Registered Voters:	2	Ballots Cast:	2	Blank Race:	0
Race Turnout Percentage:	100.00 %	Possible Votes	2	OverVoted Races:	0
Number Elected	1	Total Votes	2	UnderVoted Races:	0

COUNTY BOARD DIST 3

No Candidate (NP)

, ,	
STEVE CONKLIN (D)	65
JOHN E. TAYLOR (D)	73
NEIL WILLIAMS (D)	51
LARRY G. TAFF (D)	53
No Candidate (NP)	

Race Statistics

Registered Voters:	212	Ballots Cast:	115	Blank Race:	30
Race Turnout Percentage:	54.25 %	Possible Votes	460	OverVoted Races:	0
Number Elected	4	Total Votes	85	UnderVoted Races:	98

CIRCUIT COURT JUDGE

STEVEN R. BORDNER (R)	81
JAMES H. HARRELL (D)	32
No Candidate (NP)	

Race Statistics

Registered Voters:	212	Ballots Cast:	115	Blank Race:	2
Race Turnout Percentage:	54.25 %	Possible Votes	115	OverVoted Races:	0
Number Elected	1	Total Votes	113	UnderVoted Races:	0

RETEN KILBRIDE

YES (NP)	75
NO (NP)	32

Registered Voters:	212	Ballots Cast:	115	Blank Race:	8
Race Turnout Percentage:	54.25 %	Possible Votes	115	OverVoted Races:	0
Number Elected	1	Total Votes	107	UnderVoted Races:	0





DEERFIELD

RETEN McDADE

YES (NP)	81
NO (NP)	21

Race Statistics

Registered Voters:	212	Ballots Cast:	115	Blank Race:	13
Race Turnout Percentage:	54.25 %	Possible Votes	115	OverVoted Races:	0
Number Elected	1	Total Votes	102	UnderVoted Races:	0

RETEN STOVERINK

YES (NP)	75
NO (NP)	26

Race Statistics

Registered Voters:	212	Ballots Cast:	115	Blank Race:	14
Race Turnout Percentage:	54.25 %	Possible Votes	115	OverVoted Races:	0
Number Elected	1	Total Votes	101	UnderVoted Races:	0

COUNTY SALES TAX

YES (NP)	46
NO (NP)	66

Race Statistics

Registered Voters:	212	Ballots Cast:	115	Blank Race:	3
Race Turnout Percentage:	54.25 %	Possible Votes	115	OverVoted Races:	0
Number Elected	1	Total Votes	112	UnderVoted Races:	0



150 DEERFIELD

ELLISVILLE

CONST AMENDMENT

YES (NP)	25
NO (NP)	29

Race Statistics

Registered Voters:	112	Ballots Cast:	62	Blank Race:	8
Race Turnout Percentage:	55.36 %	Possible Votes	62	OverVoted Races:	0
Number Elected	1	Total Votes	54	UnderVoted Races:	0

US SENATOR

MARK KIRK (R)	31
ALEXI GIANNOULIAS (D)	20
LeALAN JONES (G)	7
MIKE LABNO (LIB)	2
Write-in (NP)	0

Race Statistics

Registered Voters:	113	Ballots Cast:	62	Blank Race:	2
Race Turnout Percentage:	54.87 %	Possible Votes	62	OverVoted Races:	0
Number Elected	1	Total Votes	60	UnderVoted Races:	0

US SENATOR - UNEX

MARK KIRK (R)	28
ALEXI GIANNOULIAS (D)	21
LeALAN JONES (G)	8
MIKE LABNO (LIB)	3
Write-in (NP)	0

Race Statistics

Registered Voters:	113	Ballots Cast:	62	Blank Race:	2
Race Turnout Percentage:	54.87 %	Possible Votes	62	OverVoted Races:	0
Number Elected	1	Total Votes	60	UnderVoted Races:	0



151 ELLISVILLE

ELLISVILLE

GOV/LT GOVERNOR

BRADY/PLUMMER (R)	33
QUINN/SIMON (D)	19
WHITNEY/CRAWFORD (G)	6
GREEN/RUTLEDGE (LIB)	0
COHEN/SWILLEY (IND)	2
Write-in (NP)	0

Race Statistics

Registered Voters:	112	Ballots Cast:	62	Blank Race:	2
Race Turnout Percentage:	55.36 %	Possible Votes	62	OverVoted Races:	0
Number Elected	1	Total Votes	60	UnderVoted Races:	0

ATTORNEY GENERAL

STEVE KIM (R)	25
LISA MADIGAN (D)	28
DAVID F. BLACK (G)	6
BILL MALAN (LIB)	2

Race Statistics

Registered Voters:	112	Ballots Cast:	62	Blank Race:	1
Race Turnout Percentage:	55.36 %	Possible Votes	62	OverVoted Races:	0
Number Elected	1	Total Votes	61	UnderVoted Races:	0

SECRETARY OF STATE

ROBERT ENRIQUEZ (R)	21
JESSE WHITE (D)	37
No Candidate (NP)	
JOSH HANSON (LIB)	3

Race Statistics

Registered Voters:	112	Ballots Cast:	62	Blank Race:	1
Race Turnout Percentage:	55.36 %	Possible Votes	62	OverVoted Races:	0
Number Elected	1	Total Votes	61	UnderVoted Races:	0



152 ELLISVILLE

ELLISVILLE

COMPTROLLER

JUDY BAAR TOPINKA (R)	31
DAVID E. MILLER (D)	24
R. ERIKA SCHAFER (G)	3
JULIE FOX (LIB)	2

Race Statistics

Registered Voters:	112	Ballots Cast:	62	Blank Race:	2
Race Turnout Percentage:	55.36 %	Possible Votes	62	OverVoted Races:	0
Number Elected	1	Total Votes	60	UnderVoted Races:	0

TREASURER

DAN RUTHERFORD (R)	29
ROBIN KELLY (D)	24
SCOTT K. SUMMERS (G)	6
JAMES PAULY (LIB)	1

Race Statistics

Registered Voters:	112	Ballots Cast:	62	Blank Race:	2
Race Turnout Percentage:	55.36 %	Possible Votes	62	OverVoted Races:	0
Number Elected	1	Total Votes	60	UnderVoted Races:	0

17TH CONGRESS DIST

BOBBY SCHILLING (R)	30
PHIL HARE (D)	25
ROGER K. DAVIS (G)	6


Race Statistics

Registered Voters:	113	Ballots Cast:	62	Blank Race:	1
Race Turnout Percentage:	54.87 %	Possible Votes	62	OverVoted Races:	0
Number Elected	1	Total Votes	61	UnderVoted Races:	0

94TH REP DIST

RICH MYERS (R)	35
EARL W. GODT II (D)	25
No Candidate (NP)	

Registered Voters:	112	Ballots Cast:	62	Blank Race:	2
Race Turnout Percentage:	55.36 %	Possible Votes	62	OverVoted Races:	0
Number Elected	1	Total Votes	60	UnderVoted Races:	0





ELLISVILLE

COUNTY CLERK

No Candidate (NP)

JAMES NELSON (D) 45 No Candidate (NP)

Race Statistics

Registered Voters:	112	Ballots Cast:	62	Blank Race:	17
Race Turnout Percentage:	55.36 %	Possible Votes	62	OverVoted Races:	0
Number Elected	1	Total Votes	45	UnderVoted Races:	0

COUNTY TREASURER

No Candidate (NP)

VICTORIA HARPER (NP) 47 No Candidate (NP)

Race Statistics

Registered Voters:	112	Ballots Cast:	62	Blank Race:	15
Race Turnout Percentage:	55.36 %	Possible Votes	62	OverVoted Races:	0
Number Elected	1	Total Votes	47	UnderVoted Races:	0

COUNTY SHERIFF

No Candidate (NP)

JEFF STANDARD (D) 49 No Candidate (NP)

Race Statistics

Registered Voters:	112	Ballots Cast:	62	Blank Race:	13
Race Turnout Percentage:	55.36 %	Possible Votes	62	OverVoted Races:	0
Number Elected	1	Total Votes	49	UnderVoted Races:	0

REG SUPT (F/S)

No Candidate (NP)

DAVID A. DEMLER (D) 47 No Candidate (NP)

Registered Voters:	112	Ballots Cast:	62	Blank Race:	15
Race Turnout Percentage:	55.36 %	Possible Votes	62	OverVoted Races:	0
Number Elected	1	Total Votes	47	UnderVoted Races:	0





ELLISVILLE

COUNTY BOARD DIST 3

No Candidate (NP)

STEVE CONKLIN (D)	45
JOHN E. TAYLOR (D)	33
NEIL WILLIAMS (D)	29
LARRY G. TAFF (D)	28
No Candidate (NP)	

Race Statistics

Registered Voters:	112	Ballots Cast:	62	Blank Race:	14
Race Turnout Percentage:	55.36 %	Possible Votes	248	OverVoted Races:	0
Number Elected	4	Total Votes	48	UnderVoted Races:	57

CIRCUIT COURT JUDGE

STEVEN R. BORDNER (R)	31
JAMES H. HARRELL (D)	29
No Candidate (NP)	

Race Statistics

Registered Voters:	112	Ballots Cast:	62	Blank Race:	2
Race Turnout Percentage:	55.36 %	Possible Votes	62	OverVoted Races:	0
Number Elected	1	Total Votes	60	UnderVoted Races:	0

RETEN KILBRIDE

YES (NP)	35
NO (NP)	23

Race Statistics

Registered Voters:	112	Ballots Cast:	62	Blank Race:	4
Race Turnout Percentage:	55.36 %	Possible Votes	62	OverVoted Races:	0
Number Elected	1	Total Votes	58	UnderVoted Races:	0

RETEN McDADE

YES (NP)	31
NO (NP)	24

Registered Voters:	112	Ballots Cast:	62	Blank Race:	7
Race Turnout Percentage:	55.36 %	Possible Votes	62	OverVoted Races:	0
Number Elected	1	Total Votes	55	UnderVoted Races:	0





ELLISVILLE

RETEN STOVERINK

YES (NP)	37
NO (NP)	18

Race Statistics

Registered Voters:	112	Ballots Cast:	62	Blank Race:	7
Race Turnout Percentage:	55.36 %	Possible Votes	62	OverVoted Races:	0
Number Elected	1	Total Votes	55	UnderVoted Races:	0

COUNTY SALES TAX

YES (NP)	24
NO (NP)	37

Race Statistics

Registered Voters:	112	Ballots Cast:	62	Blank Race:	1
Race Turnout Percentage:	55.36 %	Possible Votes	62	OverVoted Races:	0
Number Elected	1	Total Votes	61	UnderVoted Races:	0



156 ELLISVILLE

FAIRVIEW

CONST AMENDMENT

YES (NP)	157
NO (NP)	88

Race Statistics

Registered Voters:	505	Ballots Cast:	261	Blank Race:	16
Race Turnout Percentage:	51.68 %	Possible Votes	261	OverVoted Races:	0
Number Elected	1	Total Votes	245	UnderVoted Races:	0

US SENATOR

MARK KIRK (R)	153
ALEXI GIANNOULIAS (D)	82
LeALAN JONES (G)	14
MIKE LABNO (LIB)	7
Write-in (NP)	0

Race Statistics

Registered Voters:	515	Ballots Cast:	261	Blank Race:	5
Race Turnout Percentage:	50.68 %	Possible Votes	261	OverVoted Races:	0
Number Elected	1	Total Votes	256	UnderVoted Races:	0

US SENATOR - UNEX

MARK KIRK (R)	146
ALEXI GIANNOULIAS (D)	78
LeALAN JONES (G)	12
MIKE LABNO (LIB)	9
Write-in (NP)	0

Registered Voters:	515	Ballots Cast:	261	Blank Race:	16
Race Turnout Percentage:	50.68 %	Possible Votes	261	OverVoted Races:	0
Number Elected	1	Total Votes	245	UnderVoted Races:	0



FAIRVIEW

GOV/LT GOVERNOR

BRADY/PLUMMER (R)	142
QUINN/SIMON (D)	92
WHITNEY/CRAWFORD (G)	10
GREEN/RUTLEDGE (LIB)	1
COHEN/SWILLEY (IND)	8
Write-in (NP)	2

Race Statistics

Registered Voters:	505	Ballots Cast:	261	Blank Race:	4
Race Turnout Percentage:	51.68 %	Possible Votes	261	OverVoted Races:	2
Number Elected	1	Total Votes	257	UnderVoted Races:	0

ATTORNEY GENERAL

STEVE KIM (R)	86
LISA MADIGAN (D)	155
DAVID F. BLACK (G)	12
BILL MALAN (LIB)	4

Race Statistics

Registered Voters:	505	Ballots Cast:	261	Blank Race:	4
Race Turnout Percentage:	51.68 %	Possible Votes	261	OverVoted Races:	0
Number Elected	1	Total Votes	257	UnderVoted Races:	0

SECRETARY OF STATE

ROBERT ENRIQUEZ (R)	64
JESSE WHITE (D)	180
No Candidate (NP)	
JOSH HANSON (LIB)	9

Registered Voters:	505	Ballots Cast:	261	Blank Race:	8
Race Turnout Percentage:	51.68 %	Possible Votes	261	OverVoted Races:	0
Number Elected	1	Total Votes	253	UnderVoted Races:	0



FAIRVIEW

COMPTROLLER

JUDY BAAR TOPINKA (R)	155
DAVID E. MILLER (D)	79
R. ERIKA SCHAFER (G)	10
JULIE FOX (LIB)	8

Race Statistics

Registered Voters:	505	Ballots Cast:	261	Blank Race:	9
Race Turnout Percentage:	51.68 %	Possible Votes	261	OverVoted Races:	0
Number Elected	1	Total Votes	252	UnderVoted Races:	0

TREASURER

DAN RUTHERFORD (R)	152
ROBIN KELLY (D)	88
SCOTT K. SUMMERS (G)	9
JAMES PAULY (LIB)	1

Race Statistics

Registered Voters:	505	Ballots Cast:	261	Blank Race:	11
Race Turnout Percentage:	51.68 %	Possible Votes	261	OverVoted Races:	0
Number Elected	1	Total Votes	250	UnderVoted Races:	0

17TH CONGRESS DIST

BOBBY SCHILLING (R)	133
PHIL HARE (D)	106
ROGER K. DAVIS (G)	14

Race Statistics

Registered Voters:	515	Ballots Cast:	261	Blank Race:	8
Race Turnout Percentage:	50.68 %	Possible Votes	261	OverVoted Races:	0
Number Elected	1	Total Votes	253	UnderVoted Races:	0

STATE SENATOR 46TH DIST

No Candidate (NP)

DAVID KOEHLER (D)	197
No Candidate (NP)	

Registered Voters:	505	Ballots Cast:	261	Blank Race:	64
Race Turnout Percentage:	51.68 %	Possible Votes	261	OverVoted Races:	0
Number Elected	1	Total Votes	197	UnderVoted Races:	0





FAIRVIEW

91ST REP DIST

 MICHAEL D. UNES (R)
 145

 MICHAEL K. SMITH (D)
 111

No Candidate (NP)

Race Statistics

Registered Voters:	505	Ballots Cast:	261	Blank Race:	5
Race Turnout Percentage:	51.68 %	Possible Votes	261	OverVoted Races:	0
Number Elected	1	Total Votes	256	UnderVoted Races:	0

COUNTY CLERK

No Candidate (NP)

JAMES NELSON (D) 198 No Candidate (NP)

Race Statistics

Registered Voters:	505	Ballots Cast:	261	Blank Race:	63
Race Turnout Percentage:	51.68 %	Possible Votes	261	OverVoted Races:	0
Number Elected	1	Total Votes	198	UnderVoted Races:	0

COUNTY TREASURER

No Candidate (NP)

VICTORIA HARPER (NP) 206 No Candidate (NP)

Race Statistics

Registered Voters:	505	Ballots Cast:	261	Blank Race:	55
Race Turnout Percentage:	51.68 %	Possible Votes	261	OverVoted Races:	0
Number Elected	1	Total Votes	206	UnderVoted Races:	0

COUNTY SHERIFF

No Candidate (NP)

JEFF STANDARD (D) 214 No Candidate (NP)

Registered Voters:	505	Ballots Cast:	261	Blank Race:	47
Race Turnout Percentage:	51.68 %	Possible Votes	261	OverVoted Races:	0
Number Elected	1	Total Votes	214	UnderVoted Races:	0





FAIRVIEW

REG SUPT (F/S)

No Candidate (NP)

DAVID A. DEMLER (D) 205

No Candidate (NP)

Race Statistics

Registered Voters:	502	Ballots Cast:	261	Blank Race:	56
Race Turnout Percentage:	51.99 %	Possible Votes	261	OverVoted Races:	0
Number Elected	1	Total Votes	205	UnderVoted Races:	0

REG SUPT (PER)

No Candidate (NP)

GERALD BROOKHART (D) 0

No Candidate (NP)

Race Statistics

Registered Voters:		Ballots Cast:	Blank Race:
Race Turnout Percentage:	%	Possible Votes	OverVoted Races:
Number Elected		Total Votes	UnderVoted Races:

COUNTY BOARD DIST 3

No Candidate (NP)

STEVE CONKLIN (D)	175
JOHN E. TAYLOR (D)	124
NEIL WILLIAMS (D)	117
LARRY G. TAFF (D)	115
No Candidate (NP)	

Race Statistics

Registered Voters:	505	Ballots Cast:	261	Blank Race:	48
Race Turnout Percentage:	51.68 %	Possible Votes	1,044	OverVoted Races:	0
Number Elected	4	Total Votes	213	UnderVoted Races:	321

CIRCUIT COURT JUDGE

STEVEN R. BORDNER (R)	164
JAMES H. HARRELL (D)	81
No Candidate (NP)	

Registered Voters:	505	Ballots Cast:	261	Blank Race:	15
Race Turnout Percentage:	51.68 %	Possible Votes	261	OverVoted Races:	1
Number Elected	1	Total Votes	246	UnderVoted Races:	0





FAIRVIEW

RETEN KILBRIDE

YES (NP)	164
NO (NP)	78

Race Statistics

Registered Voters:	505	Ballots Cast:	261	Blank Race:	19
Race Turnout Percentage:	51.68 %	Possible Votes	261	OverVoted Races:	0
Number Elected	1	Total Votes	242	UnderVoted Races:	0

RETEN McDADE

YES (NP)	166
NO (NP)	60

Race Statistics

Registered Voters:	505	Ballots Cast:	261	Blank Race:	35
Race Turnout Percentage:	51.68 %	Possible Votes	261	OverVoted Races:	0
Number Elected	1	Total Votes	226	UnderVoted Races:	0

RETEN STOVERINK

YES (NP)	150
NO (NP)	72

Race Statistics

Registered Voters:	505	Ballots Cast:	261	Blank Race:	39
Race Turnout Percentage:	51.68 %	Possible Votes	261	OverVoted Races:	0
Number Elected	1	Total Votes	222	UnderVoted Races:	0

COUNTY SALES TAX

YES (NP)	94
NO (NP)	156

Registered Voters:	505	Ballots Cast:	261	Blank Race:	11
Race Turnout Percentage:	51.68 %	Possible Votes	261	OverVoted Races:	0
Number Elected	1	Total Votes	250	UnderVoted Races:	0



FARMERS

CONST AMENDMENT

YES (NP)	62
NO (NP)	43

Race Statistics

Registered Voters:	277	Ballots Cast:	122	Blank Race:	17
Race Turnout Percentage:	44.04 %	Possible Votes	122	OverVoted Races:	0
Number Elected	1	Total Votes	105	UnderVoted Races:	0

US SENATOR

MARK KIRK (R)	78
ALEXI GIANNOULIAS (D)	29
LeALAN JONES (G)	9
MIKE LABNO (LIB)	2
Write-in (NP)	0

Race Statistics

Registered Voters:	283	Ballots Cast:	122	Blank Race:	4
Race Turnout Percentage:	43.11%	Possible Votes	122	OverVoted Races:	0
Number Elected	1	Total Votes	118	UnderVoted Races:	0

US SENATOR - UNEX

MARK KIRK (R)	72
ALEXI GIANNOULIAS (D)	29
LeALAN JONES (G)	5
MIKE LABNO (LIB)	5
Write-in (NP)	0

Race Statistics

Registered Voters:	283	Ballots Cast:	122	Blank Race:	11
Race Turnout Percentage:	43.11%	Possible Votes	122	OverVoted Races:	0
Number Elected	1	Total Votes	111	UnderVoted Races:	0



163 FARMERS

FARMERS

GOV/LT GOVERNOR

BRADY/PLUMMER (R)	75
QUINN/SIMON (D)	29
WHITNEY/CRAWFORD (G)	8
GREEN/RUTLEDGE (LIB)	1
COHEN/SWILLEY (IND)	4
Write-in (NP)	0

Race Statistics

Registered Voters:	277	Ballots Cast:	122	Blank Race:	5
Race Turnout Percentage:	44.04%	Possible Votes	122	OverVoted Races:	0
Number Elected	1	Total Votes	117	UnderVoted Races:	0

ATTORNEY GENERAL

STEVE KIM (R)	45
LISA MADIGAN (D)	71
DAVID F. BLACK (G)	1
BILL MALAN (LIB)	2

Race Statistics

Registered Voters:	277	Ballots Cast:	122	Blank Race:	2
Race Turnout Percentage:	44.04 %	Possible Votes	122	OverVoted Races:	1
Number Elected	1	Total Votes	120	UnderVoted Races:	0

SECRETARY OF STATE

ROBERT ENRIQUEZ (R)	42
JESSE WHITE (D)	71
No Candidate (NP)	
JOSH HANSON (LIB)	5

Race Statistics

Registered Voters:	277	Ballots Cast:	122	Blank Race:	4
Race Turnout Percentage:	44.04%	Possible Votes	122	OverVoted Races:	0
Number Elected	1	Total Votes	118	UnderVoted Races:	0



164 FARMERS

FARMERS

COMPTROLLER

JUDY BAAR TOPINKA (R)	73
DAVID E. MILLER (D)	38
R. ERIKA SCHAFER (G)	3
JULIE FOX (LIB)	4

Race Statistics

Registered Voters:	277	Ballots Cast:	122	Blank Race:	4
Race Turnout Percentage:	44.04 %	Possible Votes	122	OverVoted Races:	0
Number Elected	1	Total Votes	118	UnderVoted Races:	0

TREASURER

DAN RUTHERFORD (R)	73
ROBIN KELLY (D)	39
SCOTT K. SUMMERS (G)	2
JAMES PAULY (LIB)	3

Race Statistics

Registered Voters:	277	Ballots Cast:	122	Blank Race:	4
Race Turnout Percentage:	44.04 %	Possible Votes	122	OverVoted Races:	1
Number Flected	1	Total Votes	118	UnderVoted Races:	0

17TH CONGRESS DIST

BOBBY SCHILLING (R)	71
PHIL HARE (D)	38
ROGER K. DAVIS (G)	8

Race Statistics

Registered Voters:	283	Ballots Cast:	122	Blank Race:	5
Race Turnout Percentage:	43.11%	Possible Votes	122	OverVoted Races:	0
Number Elected	1	Total Votes	117	UnderVoted Races:	0

94TH REP DIST

RICH MYERS (R)	89
EARL W. GODT II (D)	32
No Candidate (NP)	

Registered Voters:	277	Ballots Cast:	122	Blank Race:	1
Race Turnout Percentage:	44.04 %	Possible Votes	122	OverVoted Races:	0
Number Elected	1	Total Votes	121	UnderVoted Races:	0





FARMERS

COUNTY CLERK

No Candidate (NP)

JAMES NELSON (D) 105

No Candidate (NP)

Race Statistics

Registered Voters:	277	Ballots Cast:	122	Blank Race:	17
Race Turnout Percentage:	44.04 %	Possible Votes	122	OverVoted Races:	0
Number Elected	1	Total Votes	105	UnderVoted Races:	0

COUNTY TREASURER

No Candidate (NP)

VICTORIA HARPER (NP) 111
No Candidate (NP)

Race Statistics

Registered Voters:	277	Ballots Cast:	122	Blank Race:	11
Race Turnout Percentage:	44.04 %	Possible Votes	122	OverVoted Races:	0
Number Elected	1	Total Votes	111	UnderVoted Races:	0

COUNTY SHERIFF

No Candidate (NP)

JEFF STANDARD (D) 105 No Candidate (NP)

Race Statistics

Registered Voters:	277	Ballots Cast:	122	Blank Race:	17
Race Turnout Percentage:	44.04%	Possible Votes	122	OverVoted Races:	0
Number Elected	1	Total Votes	105	UnderVoted Races:	0

REG SUPT (F/S)

No Candidate (NP)

DAVID A. DEMLER (D) 100 No Candidate (NP)

Registered Voters:	277	Ballots Cast:	122	Blank Race:	22
Race Turnout Percentage:	44.04 %	Possible Votes	122	OverVoted Races:	0
Number Elected	1	Total Votes	100	UnderVoted Races:	0





FARMERS

COUNTY BOARD DIST 2

No Candidate (NP)

VICKI SUE HOKE (D)	70
BOB BUCHER (D)	79
GARRY HENSLEY (D)	57

No Candidate (NP)

Race Statistics

Registered Voters:	277	Ballots Cast:	122	Blank Race:	22
Race Turnout Percentage:	44.04 %	Possible Votes	366	OverVoted Races:	0
Number Elected	3	Total Votes	100	UnderVoted Races:	94

CIRCUIT COURT JUDGE

STEVEN R. BORDNER (R)	74
JAMES H. HARRELL (D)	42
No Candidate (NP)	

Race Statistics

Registered Voters:	277	Ballots Cast:	122	Blank Race:	6
Race Turnout Percentage:	44.04 %	Possible Votes	122	OverVoted Races:	0
Number Elected	1	Total Votes	116	UnderVoted Races:	0

RETEN KILBRIDE

YES (NP)	74
NO (NP)	36

Race Statistics

Registered Voters:	277	Ballots Cast:	122	Blank Race:	12
Race Turnout Percentage:	44.04 %	Possible Votes	122	OverVoted Races:	0
Number Elected	1	Total Votes	110	UnderVoted Races:	0

RETEN McDADE

YES (NP)	77
NO (NP)	25

Registered Voters:	277	Ballots Cast:	122	Blank Race:	20
Race Turnout Percentage:	44.04 %	Possible Votes	122	OverVoted Races:	0
Number Elected	1	Total Votes	102	UnderVoted Races:	0





FARMERS

RETEN STOVERINK

YES (NP)	74
NO (NP)	30

Race Statistics

Registered Voters:	277	Ballots Cast:	122	Blank Race:	18
Race Turnout Percentage:	44.04 %	Possible Votes	122	OverVoted Races:	0
Number Elected	1	Total Votes	104	UnderVoted Races:	0

COUNTY SALES TAX

YES (NP)	48
NO (NP)	69

Race Statistics

Registered Voters:	277	Ballots Cast:	122	Blank Race:	5
Race Turnout Percentage:	44.04 %	Possible Votes	122	OverVoted Races:	0
Number Elected	1	Total Votes	117	UnderVoted Races:	0



168 FARMERS

FARMINGTON 1

CONST AMENDMENT

YES (NP)	178
NO (NP)	112

Race Statistics

Registered Voters:	632	Ballots Cast:	322	Blank Race:	32
Race Turnout Percentage:	50.95 %	Possible Votes	322	OverVoted Races:	0
Number Elected	1	Total Votes	290	UnderVoted Races:	0

US SENATOR

MARK KIRK (R)	174
ALEXI GIANNOULIAS (D)	112
LeALAN JONES (G)	24
MIKE LABNO (LIB)	6
Write-in (NP)	1

Race Statistics

Registered Voters:	646	Ballots Cast:	323	Blank Race:	6
Race Turnout Percentage:	50.00 %	Possible Votes	323	OverVoted Races:	0
Number Elected	1	Total Votes	317	UnderVoted Races:	0

US SENATOR - UNEX

MARK KIRK (R)	162
ALEXI GIANNOULIAS (D)	105
LeALAN JONES (G)	22
MIKE LABNO (LIB)	10
Write-in (NP)	1

Registered Voters:	646	Ballots Cast:	323	Blank Race:	22
Race Turnout Percentage:	50.00%	Possible Votes	323	OverVoted Races:	1
Number Elected	1	Total Votes	301	UnderVoted Races:	0



FARMINGTON 1

GOV/LT GOVERNOR

BRADY/PLUMMER (R)	172
QUINN/SIMON (D)	122
WHITNEY/CRAWFORD (G)	16
GREEN/RUTLEDGE (LIB)	3
COHEN/SWILLEY (IND)	7
Write-in (NP)	0

Race Statistics

Registered Voters:	632	Ballots Cast:	322	Blank Race:	2
Race Turnout Percentage:	50.95%	Possible Votes	322	OverVoted Races:	0
Number Elected	1	Total Votes	320	UnderVoted Races:	0

ATTORNEY GENERAL

STEVE KIM (R)	104
LISA MADIGAN (D)	202
DAVID F. BLACK (G)	9
BILL MALAN (LIB)	3

Race Statistics

Registered Voters:	632	Ballots Cast:	322	Blank Race:	3
Race Turnout Percentage:	50.95%	Possible Votes	322	OverVoted Races:	1
Number Elected	1	Total Votes	319	UnderVoted Races:	0

SECRETARY OF STATE

ROBERT ENRIQUEZ (R)	81
JESSE WHITE (D)	228
No Candidate (NP)	
JOSH HANSON (LIB)	9

Registered Voters:	632	Ballots Cast:	322	Blank Race:	4
Race Turnout Percentage:	50.95%	Possible Votes	322	OverVoted Races:	0
Number Elected	1	Total Votes	318	UnderVoted Races:	0





FARMINGTON 1

COMPTROLLER

JUDY BAAR TOPINKA (R)	184
DAVID E. MILLER (D)	111
R. ERIKA SCHAFER (G)	10
JULIE FOX (LIB)	8

Race Statistics

Registered Voters:	632	Ballots Cast:	322	Blank Race:	9
Race Turnout Percentage:	50.95 %	Possible Votes	322	OverVoted Races:	0
Number Elected	1	Total Votes	313	UnderVoted Races:	0

TREASURER

DAN RUTHERFORD (R)	188
ROBIN KELLY (D)	110
SCOTT K. SUMMERS (G)	12
JAMES PAULY (LIB)	2

Race Statistics

Registered Voters:	632	Ballots Cast:	322	Blank Race:	10
Race Turnout Percentage:	50.95%	Possible Votes	322	OverVoted Races:	0
Number Elected	1	Total Votes	312	UnderVoted Races:	0

17TH CONGRESS DIST

BOBBY SCHILLING (R)	142
PHIL HARE (D)	151
ROGER K. DAVIS (G)	22

Race Statistics

Registered Voters:	646	Ballots Cast:	323	Blank Race:	8
Race Turnout Percentage:	50.00 %	Possible Votes	323	OverVoted Races:	0
Number Elected	1	Total Votes	315	UnderVoted Races:	0

STATE SENATOR 46TH DIST

No Candidate (NP)

DAVID KOEHLER (D)	257
No Candidate (NP)	

Registered Voters:	632	Ballots Cast:	322	Blank Race:	65
Race Turnout Percentage:	50.95 %	Possible Votes	322	OverVoted Races:	0
Number Elected	1	Total Votes	257	UnderVoted Races:	0





FARMINGTON 1

91ST REP DIST

 MICHAEL D. UNES (R)
 169

 MICHAEL K. SMITH (D)
 147

No Candidate (NP)

Race Statistics

Registered Voters:	632	Ballots Cast:	322	Blank Race:	5
Race Turnout Percentage:	50.95 %	Possible Votes	322	OverVoted Races:	1
Number Elected	1	Total Votes	317	UnderVoted Races:	0

COUNTY CLERK

No Candidate (NP)

JAMES NELSON (D) 265 No Candidate (NP)

Race Statistics

Registered Voters:	632	Ballots Cast:	322	Blank Race:	57
Race Turnout Percentage:	50.95 %	Possible Votes	322	OverVoted Races:	0
Number Elected	1	Total Votes	265	UnderVoted Races:	0

COUNTY TREASURER

No Candidate (NP)

VICTORIA HARPER (NP) 259
No Candidate (NP)

Race Statistics

Registered Voters:	632	Ballots Cast:	322	Blank Race:	63
Race Turnout Percentage:	50.95%	Possible Votes	322	OverVoted Races:	0
Number Elected	1	Total Votes	259	UnderVoted Races:	0

COUNTY SHERIFF

No Candidate (NP)

JEFF STANDARD (D) 270 No Candidate (NP)

Registered Voters:	632	Ballots Cast:	322	Blank Race:	52
Race Turnout Percentage:	50.95%	Possible Votes	322	OverVoted Races:	0
Number Elected	1	Total Votes	270	UnderVoted Races:	0





FARMINGTON 1

REG SUPT (PER)

No Candidate (NP)

GERALD BROOKHART (D) 248

No Candidate (NP)

Race Statistics

Registered Voters:	632	Ballots Cast:	322	Blank Race:	74
Race Turnout Percentage:	50.95 %	Possible Votes	322	OverVoted Races:	0
Number Elected	1	Total Votes	248	UnderVoted Races:	0

COUNTY BOARD DIST 3

No Candidate (NP)

STEVE CONKLIN (D)	234
JOHN E. TAYLOR (D)	169
NEIL WILLIAMS (D)	151
LARRY G. TAFF (D)	186
No Candidate (NP)	

Race Statistics

Registered Voters:	632	Ballots Cast:	322	Blank Race:	45
Race Turnout Percentage:	50.95%	Possible Votes	1,288	OverVoted Races:	0
Number Elected	4	Total Votes	277	UnderVoted Races:	368

CIRCUIT COURT JUDGE

STEVEN R. BORDNER (R)	208
JAMES H. HARRELL (D)	105
No Candidate (NP)	

Race Statistics

Registered Voters:	632	Ballots Cast:	322	Blank Race:	9
Race Turnout Percentage:	50.95%	Possible Votes	322	OverVoted Races:	0
Number Elected	1	Total Votes	313	UnderVoted Races:	0

RETEN KILBRIDE

YES (NP)	225
NO (NP)	68

Registered Voters:	632	Ballots Cast:	322	Blank Race:	29
Race Turnout Percentage:	50.95 %	Possible Votes	322	OverVoted Races:	0
Number Elected	1	Total Votes	293	UnderVoted Races:	0





FARMINGTON 1

RETEN McDADE

YES (NP)	203
NO (NP)	79

Race Statistics

Registered Voters:	632	Ballots Cast:	322	Blank Race:	40
Race Turnout Percentage:	50.95 %	Possible Votes	322	OverVoted Races:	0
Number Elected	1	Total Votes	282	UnderVoted Races:	0

RETEN STOVERINK

YES (NP)	207
NO (NP)	58

Race Statistics

Registered Voters:	632	Ballots Cast:	322	Blank Race:	57
Race Turnout Percentage:	50.95%	Possible Votes	322	OverVoted Races:	0
Number Elected	1	Total Votes	265	UnderVoted Races:	0

COUNTY SALES TAX

YES (NP)	120
NO (NP)	188

Race Statistics

Registered Voters:	632	Ballots Cast:	322	Blank Race:	13
Race Turnout Percentage:	50.95%	Possible Votes	322	OverVoted Races:	1
Number Elected	1	Total Votes	309	UnderVoted Races:	0



FARMINGTON 2

CONST AMENDMENT

YES (NP)	50
NO (NP)	25

Race Statistics

Registered Voters:	200	Ballots Cast:	86	Blank Race:	11
Race Turnout Percentage:	43.00 %	Possible Votes	86	OverVoted Races:	0
Number Elected	1	Total Votes	75	UnderVoted Races:	0

US SENATOR

MARK KIRK (R)	48
ALEXI GIANNOULIAS (D)	30
LeALAN JONES (G)	3
MIKE LABNO (LIB)	2
Write-in (NP)	0

Race Statistics

Registered Voters:	203	Ballots Cast:	86	Blank Race:	3
Race Turnout Percentage:	42.36 %	Possible Votes	86	OverVoted Races:	0
Number Elected	1	Total Votes	83	UnderVoted Races:	0

US SENATOR - UNEX

MARK KIRK (R)	48
ALEXI GIANNOULIAS (D)	28
LeALAN JONES (G)	2
MIKE LABNO (LIB)	2
Write-in (NP)	0

Race Statistics

Registered Voters:	203	Ballots Cast:	86	Blank Race:	6
Race Turnout Percentage:	42.36 %	Possible Votes	86	OverVoted Races:	0
Number Elected	1	Total Votes	80	UnderVoted Races:	0



FARMINGTON 2

GOV/LT GOVERNOR

BRADY/PLUMMER (R)	49
QUINN/SIMON (D)	31
WHITNEY/CRAWFORD (G)	1
GREEN/RUTLEDGE (LIB)	0
COHEN/SWILLEY (IND)	4
Write-in (NP)	0

Race Statistics

Registered Voters:	200	Ballots Cast:	86	Blank Race:	1
Race Turnout Percentage:	43.00 %	Possible Votes	86	OverVoted Races:	0
Number Elected	1	Total Votes	85	UnderVoted Races:	0

ATTORNEY GENERAL

STEVE KIM (R)	26
LISA MADIGAN (D)	54
DAVID F. BLACK (G)	5
BILL MALAN (LIB)	0

Race Statistics

Registered Voters:	200	Ballots Cast:	86	Blank Race:	1
Race Turnout Percentage:	43.00 %	Possible Votes	86	OverVoted Races:	0
Number Elected	1	Total Votes	85	UnderVoted Races:	0

SECRETARY OF STATE

ROBERT ENRIQUEZ (R)	25
JESSE WHITE (D)	55
No Candidate (NP)	
JOSH HANSON (LIB)	4

Race Statistics

Registered Voters:	200	Ballots Cast:	86	Blank Race:	2
Race Turnout Percentage:	43.00 %	Possible Votes	86	OverVoted Races:	0
Number Elected	1	Total Votes	84	UnderVoted Races:	0



FARMINGTON 2

COMPTROLLER

JUDY BAAR TOPINKA (R)	49
DAVID E. MILLER (D)	31
R. ERIKA SCHAFER (G)	2
JULIE FOX (LIB)	4

Race Statistics

Registered Voters:	200	Ballots Cast:	86	Blank Race:	0
Race Turnout Percentage:	43.00 %	Possible Votes	86	OverVoted Races:	0
Number Elected	1	Total Votes	86	UnderVoted Races:	0

TREASURER

DAN RUTHERFORD (R)	47
ROBIN KELLY (D)	35
SCOTT K. SUMMERS (G)	3
JAMES PAULY (LIB)	1

Race Statistics

Registered Voters:	200	Ballots Cast:	86	Blank Race:	0
Race Turnout Percentage:	43.00 %	Possible Votes	86	OverVoted Races:	0
Number Flected	1	Total Votes	86	UnderVoted Races:	0

17TH CONGRESS DIST

BOBBY SCHILLING (R)	39
PHIL HARE (D)	40
ROGER K. DAVIS (G)	4

Race Statistics

Registered Voters:	203	Ballots Cast:	86	Blank Race:	3
Race Turnout Percentage:	42.36 %	Possible Votes	86	OverVoted Races:	0
Number Elected	1	Total Votes	83	UnderVoted Races:	0

STATE SENATOR 46TH DIST

No Candidate (NP)

DAVID KOEHLER (D) 69
No Candidate (NP)

Registered Voters:	200	Ballots Cast:	86	Blank Race:	17
Race Turnout Percentage:	43.00 %	Possible Votes	86	OverVoted Races:	0
Number Elected	1	Total Votes	69	UnderVoted Races:	0





FARMINGTON 2

91ST REP DIST

MICHAEL D. UNES (R)	45
MICHAEL K. SMITH (D)	39
No Candidate (ND)	

Race Statistics

Registered Voters:	200	Ballots Cast:	86	Blank Race:	2
Race Turnout Percentage:	43.00 %	Possible Votes	86	OverVoted Races:	0
Number Elected	1	Total Votes	84	UnderVoted Races:	0

COUNTY CLERK

No Candidate (NP)

JAMES NELSON (D) 72 No Candidate (NP)

Race Statistics

Registered Voters:	200	Ballots Cast:	86	Blank Race:	14
Race Turnout Percentage:	43.00 %	Possible Votes	86	OverVoted Races:	0
Number Elected	1	Total Votes	72	UnderVoted Races:	0

COUNTY TREASURER

No Candidate (NP)

VICTORIA HARPER (NP) 74
No Candidate (NP)

Race Statistics

Registered Voters:	200	Ballots Cast:	86	Blank Race:	12
Race Turnout Percentage:	43.00 %	Possible Votes	86	OverVoted Races:	0
Number Elected	1	Total Votes	74	UnderVoted Races:	0

COUNTY SHERIFF

No Candidate (NP)

JEFF STANDARD (D) 76 No Candidate (NP)

Registered Voters:	200	Ballots Cast:	86	Blank Race:	10
Race Turnout Percentage:	43.00 %	Possible Votes	86	OverVoted Races:	0
Number Elected	1	Total Votes	76	UnderVoted Races:	0





FARMINGTON 2

REG SUPT (PER)

No Candidate (NP)

GERALD BROOKHART (D) 70

No Candidate (NP)

Race Statistics

Registered Voters:	200	Ballots Cast:	86	Blank Race:	16
Race Turnout Percentage:	43.00 %	Possible Votes	86	OverVoted Races:	0
Number Elected	1	Total Votes	70	UnderVoted Races:	0

COUNTY BOARD DIST 3

No Candidate (NP)

STEVE CONKLIN (D)	65
JOHN E. TAYLOR (D)	41
NEIL WILLIAMS (D)	38
LARRY G. TAFF (D)	43
No Candidate (NP)	

Race Statistics

Registered Voters:	200	Ballots Cast:	86	Blank Race:	8
Race Turnout Percentage:	43.00 %	Possible Votes	344	OverVoted Races:	0
Number Elected	4	Total Votes	78	UnderVoted Races:	125

CIRCUIT COURT JUDGE

STEVEN R. BORDNER (R) 51

JAMES H. HARRELL (D) 32

No Candidate (NP)

Race Statistics

Registered Voters:	200	Ballots Cast:	86	Blank Race:	3
Race Turnout Percentage:	43.00 %	Possible Votes	86	OverVoted Races:	0
Number Elected	1	Total Votes	83	UnderVoted Races:	0

RETEN KILBRIDE

YES (NP)	56
NO (NP)	27

Registered Voters:	200	Ballots Cast:	86	Blank Race:	3
Race Turnout Percentage:	43.00 %	Possible Votes	86	OverVoted Races:	0
Number Elected	1	Total Votes	83	UnderVoted Races:	0





FARMINGTON 2

RETEN McDADE

YES (NP)	49
NO (NP)	31

Race Statistics

Registered Voters:	200	Ballots Cast:	86	Blank Race:	6
Race Turnout Percentage:	43.00 %	Possible Votes	86	OverVoted Races:	0
Number Elected	1	Total Votes	80	UnderVoted Races:	0

RETEN STOVERINK

YES (NP)	45
NO (NP)	32

Race Statistics

Registered Voters:	200	Ballots Cast:	86	Blank Race:	9
Race Turnout Percentage:	43.00 %	Possible Votes	86	OverVoted Races:	0
Number Elected	1	Total Votes	77	UnderVoted Races:	0

COUNTY SALES TAX

YES (NP)	31
NO (NP)	55

Race Statistics

Registered Voters:	200	Ballots Cast:	86	Blank Race:	0
Race Turnout Percentage:	43.00 %	Possible Votes	86	OverVoted Races:	0
Number Elected	1	Total Votes	86	UnderVoted Races:	0



FARMINGTON 3

CONST AMENDMENT

YES (NP)	50
NO (NP)	37

Race Statistics

Registered Voters:	193	Ballots Cast:	98	Blank Race:	11
Race Turnout Percentage:	50.78 %	Possible Votes	98	OverVoted Races:	0
Number Elected	1	Total Votes	87	UnderVoted Races:	0

US SENATOR

MARK KIRK (R)	52
ALEXI GIANNOULIAS (D)	34
LeALAN JONES (G)	3
MIKE LABNO (LIB)	5
Write-in (NP)	0

Race Statistics

Registered Voters:	195	Ballots Cast:	99	Blank Race:	5
Race Turnout Percentage:	50.77 %	Possible Votes	99	OverVoted Races:	0
Number Elected	1	Total Votes	94	UnderVoted Races:	0

US SENATOR - UNEX

MARK KIRK (R)	52
ALEXI GIANNOULIAS (D)	33
LeALAN JONES (G)	4
MIKE LABNO (LIB)	2
Write-in (NP)	0

Race Statistics

Registered Voters:	195	Ballots Cast:	99	Blank Race:	8
Race Turnout Percentage:	50.77 %	Possible Votes	99	OverVoted Races:	0
Number Elected	1	Total Votes	91	UnderVoted Races:	0



FARMINGTON 3

GOV/LT GOVERNOR

BRADY/PLUMMER (R)	58
QUINN/SIMON (D)	31
WHITNEY/CRAWFORD (G)	1
GREEN/RUTLEDGE (LIB)	2
COHEN/SWILLEY (IND)	5
Write-in (NP)	0

Race Statistics

Registered Voters:	193	Ballots Cast:	98	Blank Race:	1
Race Turnout Percentage:	50.78 %	Possible Votes	98	OverVoted Races:	0
Number Elected	1	Total Votes	97	UnderVoted Races:	0

ATTORNEY GENERAL

STEVE KIM (R)	36
LISA MADIGAN (D)	56
DAVID F. BLACK (G)	0
BILL MALAN (LIB)	2

Race Statistics

Registered Voters:	193	Ballots Cast:	98	Blank Race:	4
Race Turnout Percentage:	50.78 %	Possible Votes	98	OverVoted Races:	0
Number Elected	1	Total Votes	94	UnderVoted Races:	0

SECRETARY OF STATE

ROBERT ENRIQUEZ (R)	26
JESSE WHITE (D)	66
No Candidate (NP)	
JOSH HANSON (LIB)	3

Race Statistics

Registered Voters:	193	Ballots Cast:	98	Blank Race:	3
Race Turnout Percentage:	50.78 %	Possible Votes	98	OverVoted Races:	0
Number Elected	1	Total Votes	95	UnderVoted Races:	0



FARMINGTON 3

COMPTROLLER

JUDY BAAR TOPINKA (R)	52
DAVID E. MILLER (D)	33
R. ERIKA SCHAFER (G)	3
JULIE FOX (LIB)	5

Race Statistics

Registered Voters:	193	Ballots Cast:	98	Blank Race:	5
Race Turnout Percentage:	50.78 %	Possible Votes	98	OverVoted Races:	0
Number Elected	1	Total Votes	93	UnderVoted Races:	0

TREASURER

DAN RUTHERFORD (R)	55
ROBIN KELLY (D)	33
SCOTT K. SUMMERS (G)	3
JAMES PAULY (LIB)	3

Race Statistics

Registered Voters:	193	Ballots Cast:	98	Blank Race:	4
Race Turnout Percentage:	50.78 %	Possible Votes	98	OverVoted Races:	0
Number Elected	1	Total Votes	94	UnderVoted Races:	0

17TH CONGRESS DIST

BOBBY SCHILLING (R)	42
PHIL HARE (D)	47
ROGER K. DAVIS (G)	6

Race Statistics

Registered Voters:	195	Ballots Cast:	99	Blank Race:	4
Race Turnout Percentage:	50.77 %	Possible Votes	99	OverVoted Races:	0
Number Elected	1	Total Votes	95	UnderVoted Races:	0

STATE SENATOR 46TH DIST

No Candidate (NP)

DAVID KOEHLER (D) 75

No Candidate (NP)

Registered Voters:	193	Ballots Cast:	98	Blank Race:	23
Race Turnout Percentage:	50.78 %	Possible Votes	98	OverVoted Races:	0
Number Elected	1	Total Votes	75	UnderVoted Races:	0





FARMINGTON 3

91ST REP DIST

MICHAEL D. UNES (R) 53
MICHAEL K. SMITH (D) 43

No Candidate (NP)

Race Statistics

Registered Voters:	193	Ballots Cast:	98	Blank Race:	2
Race Turnout Percentage:	50.78 %	Possible Votes	98	OverVoted Races:	0
Number Elected	1	Total Votes	96	UnderVoted Races:	0

COUNTY CLERK

No Candidate (NP)

JAMES NELSON (D) 79 No Candidate (NP)

Race Statistics

Registered Voters:	193	Ballots Cast:	98	Blank Race:	19
Race Turnout Percentage:	50.78 %	Possible Votes	98	OverVoted Races:	0
Number Elected	1	Total Votes	79	UnderVoted Races:	0

COUNTY TREASURER

No Candidate (NP)

VICTORIA HARPER (NP) 76
No Candidate (NP)

Race Statistics

Registered Voters:	193	Ballots Cast:	98	Blank Race:	22
Race Turnout Percentage:	50.78 %	Possible Votes	98	OverVoted Races:	0
Number Elected	1	Total Votes	76	UnderVoted Races:	0

COUNTY SHERIFF

No Candidate (NP)

JEFF STANDARD (D) 86
No Candidate (NP)

Registered Voters:	193	Ballots Cast:	98	Blank Race:	12
Race Turnout Percentage:	50.78 %	Possible Votes	98	OverVoted Races:	0
Number Elected	1	Total Votes	86	UnderVoted Races:	0





FARMINGTON 3

REG SUPT (F/S)

No Candidate (NP)

DAVID A. DEMLER (D) 34 No Candidate (NP)

Race Statistics

Registered Voters:	101	Ballots Cast:	39	Blank Race:	5
Race Turnout Percentage:	38.61 %	Possible Votes	39	OverVoted Races:	0
Number Elected	1	Total Votes	34	UnderVoted Races:	0

REG SUPT (PER)

No Candidate (NP)

GERALD BROOKHART (D) 39
No Candidate (NP)

Race Statistics

Registered Voters:	92	Ballots Cast:	59	Blank Race:	20
Race Turnout Percentage:	64.13 %	Possible Votes	59	OverVoted Races:	0
Number Elected	1	Total Votes	39	UnderVoted Races:	0

COUNTY BOARD DIST 3

No Candidate (NP)

` '	
STEVE CONKLIN (D)	70
JOHN E. TAYLOR (D)	64
NEIL WILLIAMS (D)	50
LARRY G. TAFF (D)	60
No Candidate (NP)	

Race Statistics

Registered Voters:	193	Ballots Cast:	98	Blank Race:	11
Race Turnout Percentage:	50.78 %	Possible Votes	392	OverVoted Races:	0
Number Elected	4	Total Votes	87	UnderVoted Races:	104

CIRCUIT COURT JUDGE

STEVEN R. BORDNER (R)	56
JAMES H. HARRELL (D)	38
No Candidate (NP)	

Registered Voters:	193	Ballots Cast:	98	Blank Race:	4
Race Turnout Percentage:	50.78 %	Possible Votes	98	OverVoted Races:	0
Number Elected	1	Total Votes	94	UnderVoted Races:	0





FARMINGTON 3

RETEN KILBRIDE

YES (NP) 56 NO (NP) 34

Race Statistics

Registered Voters: 193 Ballots Cast: 98 Blank Race: 8 50.78% Race Turnout Percentage: Possible Votes 98 OverVoted Races: 0 Number Elected **Total Votes** 90 UnderVoted Races: 0

RETEN McDADE

YES (NP) 55 NO (NP) 31

Race Statistics

Registered Voters: 193 **Ballots Cast:** 98 Blank Race: 12 Race Turnout Percentage: 50.78% 98 Possible Votes OverVoted Races: 0 Number Elected **Total Votes** 86 UnderVoted Races: 0 1

RETEN STOVERINK

YES (NP) 54 NO (NP) 30

Race Statistics

Registered Voters: 193 **Ballots Cast:** 98 Blank Race: 14 Race Turnout Percentage: 50.78% Possible Votes 98 0 OverVoted Races: Number Elected **Total Votes** 84 UnderVoted Races: 0

COUNTY SALES TAX

YES (NP) 28 NO (NP) 69

Race Statistics

193 98 Registered Voters: Ballots Cast: Blank Race: 1 Race Turnout Percentage: 50.78% Possible Votes 98 OverVoted Races: 0 97 0 Number Elected 1 **Total Votes** UnderVoted Races:



BUSINESS SYSTEMS

FARMINGTON 4

CONST AMENDMENT

YES (NP)	41
NO (NP)	28

Race Statistics

Registered Voters:	152	Ballots Cast:	73	Blank Race:	4
Race Turnout Percentage:	48.03%	Possible Votes	73	OverVoted Races:	0
Number Elected	1	Total Votes	69	UnderVoted Races:	0

US SENATOR

MARK KIRK (R)	39
ALEXI GIANNOULIAS (D)	27
LeALAN JONES (G)	2
MIKE LABNO (LIB)	4
Write-in (NP)	0

Race Statistics

Registered Voters:	154	Ballots Cast:	73	Blank Race:	1
Race Turnout Percentage:	47.40 %	Possible Votes	73	OverVoted Races:	0
Number Elected	1	Total Votes	72	UnderVoted Races:	0

US SENATOR - UNEX

MARK KIRK (R)	37
ALEXI GIANNOULIAS (D)	27
LeALAN JONES (G)	3
MIKE LABNO (LIB)	4
Write-in (NP)	0

Race Statistics

Registered Voters:	154	Ballots Cast:	73	Blank Race:	2
Race Turnout Percentage:	47.40 %	Possible Votes	73	OverVoted Races:	0
Number Elected	1	Total Votes	71	UnderVoted Races:	0



FARMINGTON 4

GOV/LT GOVERNOR

BRADY/PLUMMER (R)	39
QUINN/SIMON (D)	26
WHITNEY/CRAWFORD (G)	2
GREEN/RUTLEDGE (LIB)	2
COHEN/SWILLEY (IND)	3
Write-in (NP)	0

Race Statistics

Registered Voters:	152	Ballots Cast:	73	Blank Race:	0
Race Turnout Percentage:	48.03 %	Possible Votes	73	OverVoted Races:	1
Number Elected	1	Total Votes	73	UnderVoted Races:	0

ATTORNEY GENERAL

STEVE KIM (R)	25
LISA MADIGAN (D)	37
DAVID F. BLACK (G)	2
BILL MALAN (LIB)	9

Race Statistics

Registered Voters:	152	Ballots Cast:	73	Blank Race:	0
Race Turnout Percentage:	48.03%	Possible Votes	73	OverVoted Races:	0
Number Elected	1	Total Votes	73	UnderVoted Races:	0

SECRETARY OF STATE

ROBERT ENRIQUEZ (R)	31
JESSE WHITE (D)	38
No Candidate (NP)	
JOSH HANSON (LIB)	4

Race Statistics

Registered Voters:	152	Ballots Cast:	73	Blank Race:	0
Race Turnout Percentage:	48.03%	Possible Votes	73	OverVoted Races:	0
Number Elected	1	Total Votes	73	UnderVoted Races:	0



FARMINGTON 4

COMPTROLLER

JUDY BAAR TOPINKA (R)	34
DAVID E. MILLER (D)	26
R. ERIKA SCHAFER (G)	3
JULIE FOX (LIB)	10

Race Statistics

Registered Voters:	152	Ballots Cast:	73	Blank Race:	0
Race Turnout Percentage:	48.03 %	Possible Votes	73	OverVoted Races:	0
Number Elected	1	Total Votes	73	UnderVoted Races:	0

TREASURER

DAN RUTHERFORD (R)	37
ROBIN KELLY (D)	27
SCOTT K. SUMMERS (G)	2
JAMES PAULY (LIB)	7

Race Statistics

Registered Voters:	152	Ballots Cast:	73	Blank Race:	0
Race Turnout Percentage:	48.03%	Possible Votes	73	OverVoted Races:	0
Number Flected	1	Total Votes	73	UnderVoted Races:	0

17TH CONGRESS DIST

BOBBY SCHILLING (R)	38
PHIL HARE (D)	30
ROGER K. DAVIS (G)	5

Race Statistics

Registered Voters:	154	Ballots Cast:	73	Blank Race:	0
Race Turnout Percentage:	47.40 %	Possible Votes	73	OverVoted Races:	0
Number Elected	1	Total Votes	73	UnderVoted Races:	0

STATE SENATOR 46TH DIST

No Candidate (NP)

DAVID KOEHLER (D)	53
No Candidate (NP)	

Registered Voters:	152	Ballots Cast:	73	Blank Race:	20
Race Turnout Percentage:	48.03%	Possible Votes	73	OverVoted Races:	0
Number Elected	1	Total Votes	53	UnderVoted Races:	0





FARMINGTON 4

91ST REP DIST

MICHAEL D. UNES (R) 41
MICHAEL K. SMITH (D) 31
No Candidate (NP)

Race Statistics

Registered Voters:	152	Ballots Cast:	73	Blank Race:	1
Race Turnout Percentage:	48.03 %	Possible Votes	73	OverVoted Races:	0
Number Elected	1	Total Votes	72	UnderVoted Races:	0

COUNTY CLERK

No Candidate (NP)

JAMES NELSON (D) 54 No Candidate (NP)

Race Statistics

Registered Voters:	152	Ballots Cast:	73	Blank Race:	19
Race Turnout Percentage:	48.03 %	Possible Votes	73	OverVoted Races:	0
Number Elected	1	Total Votes	54	UnderVoted Races:	0

COUNTY TREASURER

No Candidate (NP)

VICTORIA HARPER (NP) 54

No Candidate (NP)

Race Statistics

Registered Voters:	152	Ballots Cast:	73	Blank Race:	19
Race Turnout Percentage:	48.03%	Possible Votes	73	OverVoted Races:	0
Number Elected	1	Total Votes	54	UnderVoted Races:	0

COUNTY SHERIFF

No Candidate (NP)

JEFF STANDARD (D) 59 No Candidate (NP)

Registered Voters:	152	Ballots Cast:	73	Blank Race:	14
Race Turnout Percentage:	48.03%	Possible Votes	73	OverVoted Races:	0
Number Elected	1	Total Votes	59	UnderVoted Races:	0





FARMINGTON 4

REG SUPT (PER)

No Candidate (NP)

GERALD BROOKHART (D) 53

No Candidate (NP)

Race Statistics

Registered Voters:	152	Ballots Cast:	73	Blank Race:	20
Race Turnout Percentage:	48.03 %	Possible Votes	73	OverVoted Races:	0
Number Elected	1	Total Votes	53	UnderVoted Races:	0

COUNTY BOARD DIST 3

No Candidate (NP)

STEVE CONKLIN (D)	52
JOHN E. TAYLOR (D)	38
NEIL WILLIAMS (D)	30
LARRY G. TAFF (D)	40
No Candidate (NP)	

Race Statistics

Registered Voters:	152	Ballots Cast:	73	Blank Race:	13
Race Turnout Percentage:	48.03%	Possible Votes	292	OverVoted Races:	0
Number Elected	4	Total Votes	60	UnderVoted Races:	80

CIRCUIT COURT JUDGE

STEVEN R. BORDNER (R)	44
JAMES H. HARRELL (D)	29
No Candidate (NP)	

Race Statistics

Registered Voters:	152	Ballots Cast:	73	Blank Race:	0
Race Turnout Percentage:	48.03%	Possible Votes	73	OverVoted Races:	0
Number Elected	1	Total Votes	73	UnderVoted Races:	0

RETEN KILBRIDE

YES (NP)	37
NO (NP)	30

Registered Voters:	152	Ballots Cast:	73	Blank Race:	6
Race Turnout Percentage:	48.03%	Possible Votes	73	OverVoted Races:	0
Number Elected	1	Total Votes	67	UnderVoted Races:	0





FARMINGTON 4

RETEN McDADE

YES (NP)	44
NO (NP)	20

Race Statistics

Registered Voters:	152	Ballots Cast:	73	Blank Race:	9
Race Turnout Percentage:	48.03%	Possible Votes	73	OverVoted Races:	0
Number Elected	1	Total Votes	64	UnderVoted Races:	0

RETEN STOVERINK

YES (NP)	43
NO (NP)	22

Race Statistics

Registered Voters:	152	Ballots Cast:	73	Blank Race:	8
Race Turnout Percentage:	48.03%	Possible Votes	73	OverVoted Races:	0
Number Elected	1	Total Votes	65	UnderVoted Races:	0

COUNTY SALES TAX

YES (NP)	26
NO (NP)	46

Race Statistics

Registered Voters:	152	Ballots Cast:	73	Blank Race:	1
Race Turnout Percentage:	48.03%	Possible Votes	73	OverVoted Races:	0
Number Elected	1	Total Votes	72	UnderVoted Races:	0



FARMINGTON 5

CONST AMENDMENT

YES (NP)	165
NO (NP)	127

Race Statistics

Registered Voters:	598	Ballots Cast:	324	Blank Race:	32
Race Turnout Percentage:	54.18 %	Possible Votes	324	OverVoted Races:	0
Number Elected	1	Total Votes	292	UnderVoted Races:	0

US SENATOR

MARK KIRK (R)	171
ALEXI GIANNOULIAS (D)	107
LeALAN JONES (G)	23
MIKE LABNO (LIB)	8
Write-in (NP)	2

Race Statistics

Registered Voters:	612	Ballots Cast:	324	Blank Race:	13
Race Turnout Percentage:	52.94 %	Possible Votes	324	OverVoted Races:	0
Number Elected	1	Total Votes	311	UnderVoted Races:	0

US SENATOR - UNEX

MARK KIRK (R)	164
ALEXI GIANNOULIAS (D)	100
LeALAN JONES (G)	22
MIKE LABNO (LIB)	13
Write-in (NP)	1

Race Statistics

Registered Voters:	612	Ballots Cast:	324	Blank Race:	23
Race Turnout Percentage:	52.94 %	Possible Votes	324	OverVoted Races:	1
Number Elected	1	Total Votes	301	UnderVoted Races:	0



FARMINGTON 5

GOV/LT GOVERNOR

BRADY/PLUMMER (R)	179
QUINN/SIMON (D)	110
WHITNEY/CRAWFORD (G)	15
GREEN/RUTLEDGE (LIB)	3
COHEN/SWILLEY (IND)	12
Write-in (NP)	0

Race Statistics

Registered Voters:	598	Ballots Cast:	324	Blank Race:	5
Race Turnout Percentage:	54.18 %	Possible Votes	324	OverVoted Races:	0
Number Elected	1	Total Votes	319	UnderVoted Races:	0

ATTORNEY GENERAL

STEVE KIM (R)	93
LISA MADIGAN (D)	207
DAVID F. BLACK (G)	10
BILL MALAN (LIB)	7

Race Statistics

Registered Voters:	598	Ballots Cast:	324	Blank Race:	7
Race Turnout Percentage:	54.18 %	Possible Votes	324	OverVoted Races:	0
Number Elected	1	Total Votes	317	UnderVoted Races:	0

SECRETARY OF STATE

ROBERT ENRIQUEZ (R)	75
JESSE WHITE (D)	230
No Candidate (NP)	
JOSH HANSON (LIB)	10

Race Statistics

Registered Voters:	598	Ballots Cast:	324	Blank Race:	9
Race Turnout Percentage:	54.18 %	Possible Votes	324	OverVoted Races:	0
Number Elected	1	Total Votes	315	UnderVoted Races:	0



FARMINGTON 5

COMPTROLLER

JUDY BAAR TOPINKA (R)	186
DAVID E. MILLER (D)	102
R. ERIKA SCHAFER (G)	10
JULIE FOX (LIB)	13

Race Statistics

Registered Voters:	598	Ballots Cast:	324	Blank Race:	13
Race Turnout Percentage:	54.18 %	Possible Votes	324	OverVoted Races:	0
Number Elected	1	Total Votes	311	UnderVoted Races:	0

TREASURER

DAN RUTHERFORD (R)	188
ROBIN KELLY (D)	100
SCOTT K. SUMMERS (G)	19
JAMES PAULY (LIB)	5

Race Statistics

Registered Voters:	598	Ballots Cast:	324	Blank Race:	11
Race Turnout Percentage:	54.18 %	Possible Votes	324	OverVoted Races:	1
Number Elected	1	Total Votes	313	UnderVoted Races:	0

17TH CONGRESS DIST

BOBBY SCHILLING (R)	145
PHIL HARE (D)	152
ROGER K. DAVIS (G)	21

Race Statistics


Registered Voters:	612	Ballots Cast:	324	Blank Race:	6
Race Turnout Percentage:	52.94 %	Possible Votes	324	OverVoted Races:	0
Number Elected	1	Total Votes	318	UnderVoted Races:	0

STATE SENATOR 46TH DIST

No Candidate (NP)

DAVID KOEHLER (D)	268
No Candidate (NP)	

Registered Voters:	598	Ballots Cast:	324	Blank Race:	56
Race Turnout Percentage:	54.18 %	Possible Votes	324	OverVoted Races:	0
Number Elected	1	Total Votes	268	UnderVoted Races:	0





FARMINGTON 5

91ST REP DIST

 MICHAEL D. UNES (R)
 179

 MICHAEL K. SMITH (D)
 141

No Candidate (NP)

Race Statistics

Registered Voters:	598	Ballots Cast:	324	Blank Race:	4
Race Turnout Percentage:	54.18 %	Possible Votes	324	OverVoted Races:	0
Number Elected	1	Total Votes	320	UnderVoted Races:	0

COUNTY CLERK

No Candidate (NP)

JAMES NELSON (D) 267 No Candidate (NP)

Race Statistics

Registered Voters:	598	Ballots Cast:	324	Blank Race:	57
Race Turnout Percentage:	54.18 %	Possible Votes	324	OverVoted Races:	0
Number Elected	1	Total Votes	267	UnderVoted Races:	0

COUNTY TREASURER

No Candidate (NP)

VICTORIA HARPER (NP) 257 No Candidate (NP)

Race Statistics

Registered Voters:	598	Ballots Cast:	324	Blank Race:	67
Race Turnout Percentage:	54.18 %	Possible Votes	324	OverVoted Races:	0
Number Elected	1	Total Votes	257	UnderVoted Races:	0

COUNTY SHERIFF

No Candidate (NP)

JEFF STANDARD (D) 270 No Candidate (NP)

Registered Voters:	598	Ballots Cast:	324	Blank Race:	54
Race Turnout Percentage:	54.18 %	Possible Votes	324	OverVoted Races:	0
Number Elected	1	Total Votes	270	UnderVoted Races:	0





FARMINGTON 5

REG SUPT (PER)

No Candidate (NP)

GERALD BROOKHART (D) 253

No Candidate (NP)

Race Statistics

Registered Voters:	598	Ballots Cast:	324	Blank Race:	71
Race Turnout Percentage:	54.18 %	Possible Votes	324	OverVoted Races:	0
Number Elected	1	Total Votes	253	UnderVoted Races:	0

COUNTY BOARD DIST 3

No Candidate (NP)

STEVE CONKLIN (D)	239
JOHN E. TAYLOR (D)	155
NEIL WILLIAMS (D)	132
LARRY G. TAFF (D)	164
No Candidate (NP)	

Race Statistics

Registered Voters:	598	Ballots Cast:	324	Blank Race:	44
Race Turnout Percentage:	54.18 %	Possible Votes	1,296	OverVoted Races:	0
Number Elected	4	Total Votes	280	UnderVoted Races:	430

CIRCUIT COURT JUDGE

STEVEN R. BORDNER (R)	218
JAMES H. HARRELL (D)	100
No Candidate (NP)	

, ,

Race Statistics

Registered Voters:	598	Ballots Cast:	324	Blank Race:	6
Race Turnout Percentage:	54.18 %	Possible Votes	324	OverVoted Races:	0
Number Elected	1	Total Votes	318	UnderVoted Races:	0

RETEN KILBRIDE

YES (NP)	216
NO (NP)	85

Registered Voters:	598	Ballots Cast:	324	Blank Race:	23
Race Turnout Percentage:	54.18 %	Possible Votes	324	OverVoted Races:	0
Number Elected	1	Total Votes	301	UnderVoted Races:	0





FARMINGTON 5

RETEN McDADE

YES (NP)	208
NO (NP)	91

Race Statistics

Registered Voters:	598	Ballots Cast:	324	Blank Race:	25
Race Turnout Percentage:	54.18 %	Possible Votes	324	OverVoted Races:	0
Number Elected	1	Total Votes	299	UnderVoted Races:	0

RETEN STOVERINK

YES (NP)	186
NO (NP)	84

Race Statistics

Registered Voters:	598	Ballots Cast:	324	Blank Race:	54
Race Turnout Percentage:	54.18 %	Possible Votes	324	OverVoted Races:	0
Number Elected	1	Total Votes	270	UnderVoted Races:	0

COUNTY SALES TAX

YES (NP)	112
NO (NP)	200

Race Statistics

Registered Voters:	598	Ballots Cast:	324	Blank Race:	12
Race Turnout Percentage:	54.18 %	Possible Votes	324	OverVoted Races:	0
Number Elected	1	Total Votes	312	UnderVoted Races:	0



FARMINGTON 6

CONST AMENDMENT

YES (NP)	78
NO (NP)	79

Race Statistics

Registered Voters:	431	Ballots Cast:	179	Blank Race:	22
Race Turnout Percentage:	41.53 %	Possible Votes	179	OverVoted Races:	0
Number Elected	1	Total Votes	157	UnderVoted Races:	0

US SENATOR

MARK KIRK (R)	84
ALEXI GIANNOULIAS (D)	68
LeALAN JONES (G)	15
MIKE LABNO (LIB)	5
Write-in (NP)	0

Race Statistics

Registered Voters:	443	Ballots Cast:	179	Blank Race:	7
Race Turnout Percentage:	40.41%	Possible Votes	179	OverVoted Races:	0
Number Elected	1	Total Votes	172	UnderVoted Races:	0

US SENATOR - UNEX

MARK KIRK (R)	80
ALEXI GIANNOULIAS (D)	65
LeALAN JONES (G)	13
MIKE LABNO (LIB)	6
Write-in (NP)	1

Race Statistics

Registered Voters:	443	Ballots Cast:	179	Blank Race:	14
Race Turnout Percentage:	40.41%	Possible Votes	179	OverVoted Races:	0
Number Elected	1	Total Votes	165	UnderVoted Races:	0



FARMINGTON 6

GOV/LT GOVERNOR

BRADY/PLUMMER (R)	86
QUINN/SIMON (D)	74
WHITNEY/CRAWFORD (G)	7
GREEN/RUTLEDGE (LIB)	3
COHEN/SWILLEY (IND)	7
Write-in (NP)	1

Race Statistics

Registered Voters:	431	Ballots Cast:	179	Blank Race:	1
Race Turnout Percentage:	41.53 %	Possible Votes	179	OverVoted Races:	0
Number Elected	1	Total Votes	178	UnderVoted Races:	0

ATTORNEY GENERAL

STEVE KIM (R)	44
LISA MADIGAN (D)	118
DAVID F. BLACK (G)	12
BILL MALAN (LIB)	1

Race Statistics

Registered Voters:	431	Ballots Cast:	179	Blank Race:	4
Race Turnout Percentage:	41.53%	Possible Votes	179	OverVoted Races:	0
Number Elected	1	Total Votes	175	UnderVoted Races:	0

SECRETARY OF STATE

ROBERT ENRIQUEZ (R)	43
JESSE WHITE (D)	130
No Candidate (NP)	
JOSH HANSON (LIB)	6

Race Statistics

200

Registered Voters:	431	Ballots Cast:	179	Blank Race:	0
Race Turnout Percentage:	41.53%	Possible Votes	179	OverVoted Races:	0
Number Elected	1	Total Votes	179	UnderVoted Races:	0



FARMINGTON 6

COMPTROLLER

JUDY BAAR TOPINKA (R)	89
DAVID E. MILLER (D)	70
R. ERIKA SCHAFER (G)	9
JULIE FOX (LIB)	7

Race Statistics

Registered Voters:	431	Ballots Cast:	179	Blank Race:	4
Race Turnout Percentage:	41.53 %	Possible Votes	179	OverVoted Races:	0
Number Elected	1	Total Votes	175	UnderVoted Races:	0

TREASURER

DAN RUTHERFORD (R)	83
ROBIN KELLY (D)	73
SCOTT K. SUMMERS (G)	12
JAMES PAULY (LIB)	4

Race Statistics

Registered Voters:	431	Ballots Cast:	179	Blank Race:	7
Race Turnout Percentage:	41.53%	Possible Votes	179	OverVoted Races:	0
Number Elected	1	Total Votes	172	UnderVoted Races:	0

17TH CONGRESS DIST

BOBBY SCHILLING (R)	74
PHIL HARE (D)	91
ROGER K. DAVIS (G)	11

Race Statistics

Registered Voters:	443	Ballots Cast:	179	Blank Race:	3
Race Turnout Percentage:	40.41%	Possible Votes	179	OverVoted Races:	0
Number Elected	1	Total Votes	176	UnderVoted Races:	0

STATE SENATOR 46TH DIST

No Candidate (NP)

DAVID KOEHLER (D)	149
No Candidate (NP)	

Registered Voters:	431	Ballots Cast:	179	Blank Race:	30
Race Turnout Percentage:	41.53 %	Possible Votes	179	OverVoted Races:	0
Number Elected	1	Total Votes	149	UnderVoted Races:	0





FARMINGTON 6

91ST REP DIST

MICHAEL D. UNES (R)	80
MICHAEL K. SMITH (D)	93
No Candidate (NP)	

Race Statistics

Registered Voters:	431	Ballots Cast:	179	Blank Race:	6
Race Turnout Percentage:	41.53 %	Possible Votes	179	OverVoted Races:	0
Number Elected	1	Total Votes	173	UnderVoted Races:	0

COUNTY CLERK

No Candidate (NP)

JAMES NELSON (D)	154
No Candidate (NP)	

Race Statistics

Registered Voters:	431	Ballots Cast:	179	Blank Race:	25
Race Turnout Percentage:	41.53 %	Possible Votes	179	OverVoted Races:	0
Number Elected	1	Total Votes	154	UnderVoted Races:	0

COUNTY TREASURER

No Candidate (NP)

VICTORIA HARPER (NP)	152
No Candidate (NP)	

Race Statistics

Registered Voters:	431	Ballots Cast:	179	Blank Race:	27
Race Turnout Percentage:	41.53%	Possible Votes	179	OverVoted Races:	0
Number Elected	1	Total Votes	152	UnderVoted Races:	0

COUNTY SHERIFF

No Candidate (NP)

JEFF STANDARD (D)	156
No Candidate (NP)	

Registered Voters:	431	Ballots Cast:	179	Blank Race:	23
Race Turnout Percentage:	41.53%	Possible Votes	179	OverVoted Races:	0
Number Elected	1	Total Votes	156	UnderVoted Races:	0





FARMINGTON 6

REG SUPT (PER)

No Candidate (NP)

GERALD BROOKHART (D) 145

No Candidate (NP)

Race Statistics

Registered Voters:	431	Ballots Cast:	179	Blank Race:	34
Race Turnout Percentage:	41.53 %	Possible Votes	179	OverVoted Races:	0
Number Elected	1	Total Votes	145	UnderVoted Races:	0

COUNTY BOARD DIST 3

No Candidate (NP)

STEVE CONKLIN (D)	150
JOHN E. TAYLOR (D)	87
NEIL WILLIAMS (D)	75
LARRY G. TAFF (D)	91
No Candidate (NP)	

Race Statistics

Registered Voters:	431	Ballots Cast:	179	Blank Race:	14
Race Turnout Percentage:	41.53%	Possible Votes	716	OverVoted Races:	0
Number Elected	4	Total Votes	165	UnderVoted Races:	257

CIRCUIT COURT JUDGE

STEVEN R. BORDNER (R)	107
JAMES H. HARRELL (D)	64
No Candidate (NP)	

Race Statistics

Registered Voters:	431	Ballots Cast:	179	Blank Race:	8
Race Turnout Percentage:	41.53%	Possible Votes	179	OverVoted Races:	0
Number Elected	1	Total Votes	171	UnderVoted Races:	0

RETEN KILBRIDE

YES (NP)	123
NO (NP)	45

Registered Voters:	431	Ballots Cast:	179	Blank Race:	11
Race Turnout Percentage:	41.53 %	Possible Votes	179	OverVoted Races:	0
Number Elected	1	Total Votes	168	UnderVoted Races:	0





FARMINGTON 6

RETEN McDADE

YES (NP)	127
NO (NP)	35

Race Statistics

Registered Voters:	431	Ballots Cast:	179	Blank Race:	17
Race Turnout Percentage:	41.53%	Possible Votes	179	OverVoted Races:	0
Number Elected	1	Total Votes	162	UnderVoted Races:	0

RETEN STOVERINK

YES (NP)	116
NO (NP)	43

Race Statistics

Registered Voters:	431	Ballots Cast:	179	Blank Race:	20
Race Turnout Percentage:	41.53 %	Possible Votes	179	OverVoted Races:	0
Number Elected	1	Total Votes	159	UnderVoted Races:	0

COUNTY SALES TAX

YES (NP)	65
NO (NP)	110

Race Statistics

Registered Voters:	431	Ballots Cast:	179	Blank Race:	4
Race Turnout Percentage:	41.53%	Possible Votes	179	OverVoted Races:	0
Number Elected	1	Total Votes	175	UnderVoted Races:	0



HARRIS

CONST AMENDMENT

YES (NP)	68
NO (NP)	56

Race Statistics

Registered Voters:	274	Ballots Cast:	133	Blank Race:	9
Race Turnout Percentage:	48.54 %	Possible Votes	133	OverVoted Races:	0
Number Elected	1	Total Votes	124	UnderVoted Races:	0

US SENATOR

MARK KIRK (R)	90
ALEXI GIANNOULIAS (D)	30
LeALAN JONES (G)	8
MIKE LABNO (LIB)	4
Write-in (NP)	0

Race Statistics

Registered Voters:	277	Ballots Cast:	133	Blank Race:	1
Race Turnout Percentage:	48.01%	Possible Votes	133	OverVoted Races:	0
Number Elected	1	Total Votes	132	UnderVoted Races:	0

US SENATOR - UNEX

MARK KIRK (R)	84
ALEXI GIANNOULIAS (D)	31
LeALAN JONES (G)	8
MIKE LABNO (LIB)	6
Write-in (NP)	0

Race Statistics

205

Registered Voters:	277	Ballots Cast:	133	Blank Race:	4
Race Turnout Percentage:	48.01%	Possible Votes	133	OverVoted Races:	0
Number Elected	1	Total Votes	129	UnderVoted Races:	0





HARRIS

GOV/LT GOVERNOR

BRADY/PLUMMER (R)	93
QUINN/SIMON (D)	27
WHITNEY/CRAWFORD (G)	4
GREEN/RUTLEDGE (LIB)	3
COHEN/SWILLEY (IND)	5
Write-in (NP)	0

Race Statistics

Registered Voters:	274	Ballots Cast:	133	Blank Race:	0
Race Turnout Percentage:	48.54 %	Possible Votes	133	OverVoted Races:	1
Number Elected	1	Total Votes	133	UnderVoted Races:	0

ATTORNEY GENERAL

STEVE KIM (R)	50
LISA MADIGAN (D)	75
DAVID F. BLACK (G)	5
BILL MALAN (LIB)	3

Race Statistics

Registered Voters:	274	Ballots Cast:	133	Blank Race:	0
Race Turnout Percentage:	48.54 %	Possible Votes	133	OverVoted Races:	0
Number Elected	1	Total Votes	133	UnderVoted Races:	0

SECRETARY OF STATE

ROBERT ENRIQUEZ (R)	44
JESSE WHITE (D)	80
No Candidate (NP)	
JOSH HANSON (LIB)	8

Race Statistics

Registered Voters:	274	Ballots Cast:	133	Blank Race:	1
Race Turnout Percentage:	48.54 %	Possible Votes	133	OverVoted Races:	0
Number Elected	1	Total Votes	132	UnderVoted Races:	0



206 HARRIS

HARRIS

COMPTROLLER

JUDY BAAR TOPINKA (R)	83
DAVID E. MILLER (D)	33
R. ERIKA SCHAFER (G)	7
JULIE FOX (LIB)	7

Race Statistics

Registered Voters:	274	Ballots Cast:	133	Blank Race:	3
Race Turnout Percentage:	48.54 %	Possible Votes	133	OverVoted Races:	0
Number Elected	1	Total Votes	130	UnderVoted Races:	0

TREASURER

DAN RUTHERFORD (R)	79
ROBIN KELLY (D)	38
SCOTT K. SUMMERS (G)	10
JAMES PAULY (LIB)	3

Race Statistics

Registered Voters:	274	Ballots Cast:	133	Blank Race:	3
Race Turnout Percentage:	48.54 %	Possible Votes	133	OverVoted Races:	0
Number Elected	1	Total Votes	130	UnderVoted Races:	0

17TH CONGRESS DIST

BOBBY SCHILLING (R)	81
PHIL HARE (D)	41
ROGER K. DAVIS (G)	9

Race Statistics

Registered Voters:	277	Ballots Cast:	133	Blank Race:	2
Race Turnout Percentage:	48.01%	Possible Votes	133	OverVoted Races:	0
Number Elected	1	Total Votes	131	UnderVoted Races:	0

94TH REP DIST

RICH MYERS (R)	100
EARL W. GODT II (D)	32
No Candidate (NP)	

Registered Voters:	274	Ballots Cast:	133	Blank Race:	1
Race Turnout Percentage:	48.54 %	Possible Votes	133	OverVoted Races:	0
Number Elected	1	Total Votes	132	UnderVoted Races:	0





HARRIS

COUNTY CLERK

No Candidate (NP)

JAMES NELSON (D) 110

No Candidate (NP)

Race Statistics

Registered Voters:	274	Ballots Cast:	133	Blank Race:	23
Race Turnout Percentage:	48.54 %	Possible Votes	133	OverVoted Races:	0
Number Elected	1	Total Votes	110	UnderVoted Races:	0

COUNTY TREASURER

No Candidate (NP)

VICTORIA HARPER (NP) 108
No Candidate (NP)

Race Statistics

Registered Voters:	274	Ballots Cast:	133	Blank Race:	25
Race Turnout Percentage:	48.54 %	Possible Votes	133	OverVoted Races:	0
Number Elected	1	Total Votes	108	UnderVoted Races:	0

COUNTY SHERIFF

No Candidate (NP)

JEFF STANDARD (D) 112

No Candidate (NP)

Race Statistics

Registered Voters:	274	Ballots Cast:	133	Blank Race:	21
Race Turnout Percentage:	48.54 %	Possible Votes	133	OverVoted Races:	0
Number Elected	1	Total Votes	112	UnderVoted Races:	0

REG SUPT (F/S)

No Candidate (NP)

DAVID A. DEMLER (D) 78
No Candidate (NP)

Registered Voters:	207	Ballots Cast:	92	Blank Race:	14
Race Turnout Percentage:	44.44 %	Possible Votes	92	OverVoted Races:	0
Number Elected	1	Total Votes	78	UnderVoted Races:	0





HARRIS

REG SUPT (M/H)

JOHN MEIXNER (R) 31

No Candidate (NP)

No Candidate (NP)

Race Statistics

Registered Voters:	67	Ballots Cast:	41	Blank Race:	10
Race Turnout Percentage:	61.19 %	Possible Votes	41	OverVoted Races:	0
Number Elected	1	Total Votes	31	UnderVoted Races:	0

COUNTY BOARD DIST 2

No Candidate (NP)

VICKI SUE HOKE (D)	70
BOB BUCHER (D)	74
GARRY HENSLEY (D)	67

No Candidate (NP)

Race Statistics

Registered Voters:	274	Ballots Cast:	133	Blank Race:	27
Race Turnout Percentage:	48.54 %	Possible Votes	399	OverVoted Races:	0
Number Elected	3	Total Votes	106	UnderVoted Races:	107

CIRCUIT COURT JUDGE

STEVEN R. BORDNER (R)	89
JAMES H. HARRELL (D)	38
No Candidate (NP)	

Race Statistics

Registered Voters:	274	Ballots Cast:	133	Blank Race:	6
Race Turnout Percentage:	48.54 %	Possible Votes	133	OverVoted Races:	0
Number Elected	1	Total Votes	127	UnderVoted Races:	0

RETEN KILBRIDE

YES (NP)	79
NO (NP)	47

Registered Voters:	274	Ballots Cast:	133	Blank Race:	7
Race Turnout Percentage:	48.54 %	Possible Votes	133	OverVoted Races:	0
Number Elected	1	Total Votes	126	UnderVoted Races:	0





HARRIS

RETEN McDADE

YES (NP)	79
NO (NP)	42

Race Statistics

Registered Voters:	274	Ballots Cast:	133	Blank Race:	12
Race Turnout Percentage:	48.54 %	Possible Votes	133	OverVoted Races:	0
Number Elected	1	Total Votes	121	UnderVoted Races:	0

RETEN STOVERINK

YES (NP)	77
NO (NP)	42

Race Statistics

Registered Voters:	274	Ballots Cast:	133	Blank Race:	14
Race Turnout Percentage:	48.54 %	Possible Votes	133	OverVoted Races:	0
Number Elected	1	Total Votes	119	UnderVoted Races:	0

COUNTY SALES TAX

YES (NP)	63
NO (NP)	62

Race Statistics

Registered Voters:	274	Ballots Cast:	133	Blank Race:	8
Race Turnout Percentage:	48.54 %	Possible Votes	133	OverVoted Races:	0
Number Elected	1	Total Votes	125	UnderVoted Races:	0



210 HARRIS

ISABEL

CONST AMENDMENT

YES (NP)	38
NO (NP)	38

Race Statistics

Registered Voters:	172	Ballots Cast:	78	Blank Race:	2
Race Turnout Percentage:	45.35 %	Possible Votes	78	OverVoted Races:	0
Number Elected	1	Total Votes	76	UnderVoted Races:	0

US SENATOR

MARK KIRK (R)	45
ALEXI GIANNOULIAS (D)	20
LeALAN JONES (G)	6
MIKE LABNO (LIB)	5
Write-in (NP)	0

Race Statistics

Registered Voters:	172	Ballots Cast:	78	Blank Race:	2
Race Turnout Percentage:	45.35 %	Possible Votes	78	OverVoted Races:	0
Number Elected	1	Total Votes	76	UnderVoted Races:	0

US SENATOR - UNEX

MARK KIRK (R)	43
ALEXI GIANNOULIAS (D)	19
LeALAN JONES (G)	5
MIKE LABNO (LIB)	6
Write-in (NP)	0

Race Statistics

Registered Voters:	172	Ballots Cast:	78	Blank Race:	5
Race Turnout Percentage:	45.35 %	Possible Votes	78	OverVoted Races:	0
Number Elected	1	Total Votes	73	UnderVoted Races:	0



211 ISABEL

ISABEL

GOV/LT GOVERNOR

BRADY/PLUMMER (R)	45
QUINN/SIMON (D)	21
WHITNEY/CRAWFORD (G)	8
GREEN/RUTLEDGE (LIB)	1
COHEN/SWILLEY (IND)	3
Write-in (NP)	0

Race Statistics

Registered Voters:	172	Ballots Cast:	78	Blank Race:	0
Race Turnout Percentage:	45.35 %	Possible Votes	78	OverVoted Races:	0
Number Elected	1	Total Votes	78	UnderVoted Races:	0

ATTORNEY GENERAL

STEVE KIM (R)	29
LISA MADIGAN (D)	48
DAVID F. BLACK (G)	0
BILL MALAN (LIB)	0

Race Statistics

Registered Voters:	172	Ballots Cast:	78	Blank Race:	1
Race Turnout Percentage:	45.35 %	Possible Votes	78	OverVoted Races:	0
Number Elected	1	Total Votes	77	UnderVoted Races:	0

SECRETARY OF STATE

ROBERT ENRIQUEZ (R)	25
JESSE WHITE (D)	47
No Candidate (NP)	
JOSH HANSON (LIB)	2

Race Statistics

Registered Voters:	172	Ballots Cast:	78	Blank Race:	4
Race Turnout Percentage:	45.35 %	Possible Votes	78	OverVoted Races:	0
Number Elected	1	Total Votes	74	UnderVoted Races:	0



212 ISABEL

ISABEL

COMPTROLLER

JUDY BAAR TOPINKA (R)	51
DAVID E. MILLER (D)	23
R. ERIKA SCHAFER (G)	3
JULIE FOX (LIB)	0

Race Statistics

Registered Voters:	172	Ballots Cast:	78	Blank Race:	1
Race Turnout Percentage:	45.35 %	Possible Votes	78	OverVoted Races:	0
Number Elected	1	Total Votes	77	UnderVoted Races:	0

TREASURER

DAN RUTHERFORD (R)	45
ROBIN KELLY (D)	28
SCOTT K. SUMMERS (G)	1
JAMES PAULY (LIB)	1

Race Statistics

Registered Voters:	172	Ballots Cast:	78	Blank Race:	3
Race Turnout Percentage:	45.35 %	Possible Votes	78	OverVoted Races:	0
Number Elected	1	Total Votes	75	UnderVoted Races:	0

17TH CONGRESS DIST

BOBBY SCHILLING (R)	35
PHIL HARE (D)	34
ROGER K. DAVIS (G)	6

Race Statistics

Registered Voters:	172	Ballots Cast:	78	Blank Race:	3
Race Turnout Percentage:	45.35 %	Possible Votes	78	OverVoted Races:	0
Number Elected	1	Total Votes	75	UnderVoted Races:	0

94TH REP DIST

RICH MYERS (R)	53
EARL W. GODT II (D)	23
No Candidate (NP)	

Registered Voters:	172	Ballots Cast:	78	Blank Race:	2
Race Turnout Percentage:	45.35 %	Possible Votes	78	OverVoted Races:	0
Number Elected	1	Total Votes	76	UnderVoted Races:	0





ISABEL

COUNTY CLERK

No Candidate (NP)

JAMES NELSON (D) 63 No Candidate (NP)

. .

Race Statistics

Registered Voters:	172	Ballots Cast:	78	Blank Race:	15
Race Turnout Percentage:	45.35 %	Possible Votes	78	OverVoted Races:	0
Number Elected	1	Total Votes	63	UnderVoted Races:	0

COUNTY TREASURER

No Candidate (NP)

VICTORIA HARPER (NP) 64 No Candidate (NP)

Race Statistics

Registered Voters:	172	Ballots Cast:	78	Blank Race:	14
Race Turnout Percentage:	45.35 %	Possible Votes	78	OverVoted Races:	0
Number Elected	1	Total Votes	64	UnderVoted Races:	0

COUNTY SHERIFF

No Candidate (NP)

JEFF STANDARD (D) 63 No Candidate (NP)

Race Statistics

Registered Voters:	172	Ballots Cast:	78	Blank Race:	15
Race Turnout Percentage:	45.35 %	Possible Votes	78	OverVoted Races:	0
Number Elected	1	Total Votes	63	UnderVoted Races:	0

REG SUPT (F/S)

No Candidate (NP)

DAVID A. DEMLER (D) 61
No Candidate (NP)

Registered Voters:	172	Ballots Cast:	78	Blank Race:	17
Race Turnout Percentage:	45.35 %	Possible Votes	78	OverVoted Races:	0
Number Elected	1	Total Votes	61	UnderVoted Races:	0





ISABEL

COUNTY BOARD DIST 2

No Candidate (NP)

VICKI SUE HOKE (D)	35
BOB BUCHER (D)	44
GARRY HENSLEY (D)	35

No Candidate (NP)

Race Statistics

Registered Voters:	172	Ballots Cast:	78	Blank Race:	19
Race Turnout Percentage:	45.35 %	Possible Votes	234	OverVoted Races:	0
Number Elected	3	Total Votes	59	UnderVoted Races:	63

CIRCUIT COURT JUDGE

STEVEN R. BORDNER (R)	53
JAMES H. HARRELL (D)	22
No Candidate (NP)	

Race Statistics

Registered Voters:	172	Ballots Cast:	78	Blank Race:	3
Race Turnout Percentage:	45.35 %	Possible Votes	78	OverVoted Races:	0
Number Elected	1	Total Votes	75	UnderVoted Races:	0

RETEN KILBRIDE

YES (NP)	43
NO (NP)	27

Race Statistics

Registered Voters:	172	Ballots Cast:	78	Blank Race:	8
Race Turnout Percentage:	45.35 %	Possible Votes	78	OverVoted Races:	0
Number Elected	1	Total Votes	70	UnderVoted Races:	0

RETEN McDADE

YES (NP)	50
NO (NP)	17

Registered Voters:	172	Ballots Cast:	78	Blank Race:	11
Race Turnout Percentage:	45.35 %	Possible Votes	78	OverVoted Races:	0
Number Elected	1	Total Votes	67	UnderVoted Races:	0





ISABEL

RETEN STOVERINK

YES (NP)	44
NO (NP)	18

Race Statistics

Registered Voters:	172	Ballots Cast:	78	Blank Race:	16
Race Turnout Percentage:	45.35 %	Possible Votes	78	OverVoted Races:	0
Number Elected	1	Total Votes	62	UnderVoted Races:	0

COUNTY SALES TAX

YES (NP)	33
NO (NP)	43

Race Statistics

Registered Voters:	172	Ballots Cast:	78	Blank Race:	2
Race Turnout Percentage:	45.35 %	Possible Votes	78	OverVoted Races:	0
Number Elected	1	Total Votes	76	UnderVoted Races:	0



216 ISABEL

JOSHUA

CONST AMENDMENT

YES (NP)	101
NO (NP)	64

Race Statistics

Registered Voters:	379	Ballots Cast:	182	Blank Race:	16
Race Turnout Percentage:	48.02%	Possible Votes	182	OverVoted Races:	1
Number Elected	1	Total Votes	166	UnderVoted Races:	0

US SENATOR

MARK KIRK (R)	109
ALEXI GIANNOULIAS (D)	56
LeALAN JONES (G)	6
MIKE LABNO (LIB)	4
Write-in (NP)	0

Race Statistics

Registered Voters:	385	Ballots Cast:	182	Blank Race:	7
Race Turnout Percentage:	47.27 %	Possible Votes	182	OverVoted Races:	0
Number Elected	1	Total Votes	175	UnderVoted Races:	0

US SENATOR - UNEX

MARK KIRK (R)	101
ALEXI GIANNOULIAS (D)	57
LeALAN JONES (G)	8
MIKE LABNO (LIB)	4
Write-in (NP)	1

Race Statistics

217

Registered Voters:	385	Ballots Cast:	182	Blank Race:	11
Race Turnout Percentage:	47.27 %	Possible Votes	182	OverVoted Races:	0
Number Elected	1	Total Votes	171	UnderVoted Races:	0



JOSHUA

GOV/LT GOVERNOR

BRADY/PLUMMER (R)	105
QUINN/SIMON (D)	65
WHITNEY/CRAWFORD (G)	4
GREEN/RUTLEDGE (LIB)	0
COHEN/SWILLEY (IND)	4
Write-in (NP)	0

Race Statistics

Registered Voters:	379	Ballots Cast:	182	Blank Race:	3
Race Turnout Percentage:	48.02 %	Possible Votes	182	OverVoted Races:	1
Number Elected	1	Total Votes	179	UnderVoted Races:	0

ATTORNEY GENERAL

STEVE KIM (R)	56
LISA MADIGAN (D)	113
DAVID F. BLACK (G)	5
BILL MALAN (LIB)	2

Race Statistics

Registered Voters:	379	Ballots Cast:	182	Blank Race:	6
Race Turnout Percentage:	48.02%	Possible Votes	182	OverVoted Races:	0
Number Elected	1	Total Votes	176	UnderVoted Races:	0

SECRETARY OF STATE

ROBERT ENRIQUEZ (R)	48
JESSE WHITE (D)	127
No Candidate (NP)	
JOSH HANSON (LIB)	5

Race Statistics

218

Registered Voters:	379	Ballots Cast:	182	Blank Race:	2
Race Turnout Percentage:	48.02%	Possible Votes	182	OverVoted Races:	0
Number Elected	1	Total Votes	180	UnderVoted Races:	0



JOSHUA

COMPTROLLER

JUDY BAAR TOPINKA (R)	106
DAVID E. MILLER (D)	52
R. ERIKA SCHAFER (G)	5
JULIE FOX (LIB)	14

Race Statistics

Registered Voters:	379	Ballots Cast:	182	Blank Race:	5
Race Turnout Percentage:	48.02 %	Possible Votes	182	OverVoted Races:	0
Number Elected	1	Total Votes	177	UnderVoted Races:	0

TREASURER

DAN RUTHERFORD (R)	100
ROBIN KELLY (D)	59
SCOTT K. SUMMERS (G)	8
JAMES PAULY (LIB)	5

Race Statistics

Registered Voters:	379	Ballots Cast:	182	Blank Race:	10
Race Turnout Percentage:	48.02%	Possible Votes	182	OverVoted Races:	0
Number Elected	1	Total Votes	172	UnderVoted Races:	0

17TH CONGRESS DIST

BOBBY SCHILLING (R)	94
PHIL HARE (D)	67
ROGER K. DAVIS (G)	16

Race Statistics

Registered Voters:	385	Ballots Cast:	182	Blank Race:	5
Race Turnout Percentage:	47.27 %	Possible Votes	182	OverVoted Races:	0
Number Elected	1	Total Votes	177	UnderVoted Races:	0

STATE SENATOR 46TH DIST

No Candidate (NP)

DAVID KOEHLER (D)	140
No Candidate (NP)	

Registered Voters:	379	Ballots Cast:	182	Blank Race:	42
Race Turnout Percentage:	48.02 %	Possible Votes	182	OverVoted Races:	0
Number Elected	1	Total Votes	140	UnderVoted Races:	0





JOSHUA

91ST REP DIST

MICHAEL D. UNES (R)	109
MICHAEL K. SMITH (D)	72
No Candidate (NP)	

Race Statistics

Registered Voters:	379	Ballots Cast:	182	Blank Race:	1
Race Turnout Percentage:	48.02%	Possible Votes	182	OverVoted Races:	0
Number Elected	1	Total Votes	181	UnderVoted Races:	0

COUNTY CLERK

No Candidate (NP)

JAMES NELSON (D)	146
No Candidate (NP)	

Race Statistics

Registered Voters:	379	Ballots Cast:	182	Blank Race:	36
Race Turnout Percentage:	48.02 %	Possible Votes	182	OverVoted Races:	0
Number Elected	1	Total Votes	146	UnderVoted Races:	0

COUNTY TREASURER

No Candidate (NP)

VICTORIA HARPER (NP)	138
No Candidate (NP)	

Race Statistics

Registered Voters:	379	Ballots Cast:	182	Blank Race:	44
Race Turnout Percentage:	48.02%	Possible Votes	182	OverVoted Races:	0
Number Elected	1	Total Votes	138	UnderVoted Races:	0

COUNTY SHERIFF

No Candidate (NP)

JEFF STANDARD (D)	149
No Candidate (NP)	

Registered Voters:	379	Ballots Cast:	182	Blank Race:	33
Race Turnout Percentage:	48.02 %	Possible Votes	182	OverVoted Races:	0
Number Elected	1	Total Votes	149	UnderVoted Races:	0





JOSHUA

REG SUPT (F/S)

No Candidate (NP)

DAVID A. DEMLER (D) 143

No Candidate (NP)

Race Statistics

Registered Voters:	379	Ballots Cast:	182	Blank Race:	39
Race Turnout Percentage:	48.02%	Possible Votes	182	OverVoted Races:	0
Number Elected	1	Total Votes	143	UnderVoted Races:	0

COUNTY BOARD DIST 3

No Candidate (NP)

` '	
STEVE CONKLIN (D)	116
JOHN E. TAYLOR (D)	104
NEIL WILLIAMS (D)	90
LARRY G. TAFF (D)	95
No Candidate (NP)	

Race Statistics

Registered Voters:	379	Ballots Cast:	182	Blank Race:	42
Race Turnout Percentage:	48.02%	Possible Votes	728	OverVoted Races:	0
Number Elected	4	Total Votes	140	UnderVoted Races:	155

CIRCUIT COURT JUDGE

STEVEN R. BORDNER (R)	114
JAMES H. HARRELL (D)	61
No Candidate (NP)	

Race Statistics

Registered Voters:	379	Ballots Cast:	182	Blank Race:	7
Race Turnout Percentage:	48.02 %	Possible Votes	182	OverVoted Races:	0
Number Elected	1	Total Votes	175	UnderVoted Races:	0

RETEN KILBRIDE

YES (NP)	116
NO (NP)	51

Registered Voters:	379	Ballots Cast:	182	Blank Race:	14
Race Turnout Percentage:	48.02 %	Possible Votes	182	OverVoted Races:	1
Number Elected	1	Total Votes	168	UnderVoted Races:	0





JOSHUA

RETEN McDADE

YES (NP)	119
NO (NP)	36

Race Statistics

Registered Voters:	379	Ballots Cast:	182	Blank Race:	26
Race Turnout Percentage:	48.02%	Possible Votes	182	OverVoted Races:	1
Number Elected	1	Total Votes	156	UnderVoted Races:	0

RETEN STOVERINK

YES (NP)	112
NO (NP)	41

Race Statistics

Registered Voters:	379	Ballots Cast:	182	Blank Race:	29
Race Turnout Percentage:	48.02%	Possible Votes	182	OverVoted Races:	0
Number Elected	1	Total Votes	153	UnderVoted Races:	0

COUNTY SALES TAX

YES (NP)	83
NO (NP)	93

Race Statistics

Registered Voters:	379	Ballots Cast:	182	Blank Race:	6
Race Turnout Percentage:	48.02 %	Possible Votes	182	OverVoted Races:	0
Number Elected	1	Total Votes	176	UnderVoted Races:	0



222 JOSHUA

KERTON

CONST AMENDMENT

YES (NP)	24
NO (NP)	10

Race Statistics

Registered Voters:	89	Ballots Cast:	38	Blank Race:	4
Race Turnout Percentage:	42.70 %	Possible Votes	38	OverVoted Races:	0
Number Elected	1	Total Votes	34	UnderVoted Races:	0

US SENATOR

MARK KIRK (R)	21
ALEXI GIANNOULIAS (D)	13
LeALAN JONES (G)	2
MIKE LABNO (LIB)	2
Write-in (NP)	0

Race Statistics

Registered Voters:	94	Ballots Cast:	38	Blank Race:	0
Race Turnout Percentage:	40.43 %	Possible Votes	38	OverVoted Races:	0
Number Elected	1	Total Votes	38	UnderVoted Races:	0

US SENATOR - UNEX

MARK KIRK (R)	22
ALEXI GIANNOULIAS (D)	12
LeALAN JONES (G)	1
MIKE LABNO (LIB)	2
Write-in (NP)	0

Race Statistics

Registered Voters:	94	Ballots Cast:	38	Blank Race:	1
Race Turnout Percentage:	40.43%	Possible Votes	38	OverVoted Races:	0
Number Elected	1	Total Votes	37	UnderVoted Races:	0



223 KERTON

KERTON

GOV/LT GOVERNOR

BRADY/PLUMMER (R)	26
QUINN/SIMON (D)	9
WHITNEY/CRAWFORD (G)	1
GREEN/RUTLEDGE (LIB)	0
COHEN/SWILLEY (IND)	2
Write-in (NP)	0

Race Statistics

Registered Voters:	89	Ballots Cast:	38	Blank Race:	0
Race Turnout Percentage:	42.70 %	Possible Votes	38	OverVoted Races:	0
Number Elected	1	Total Votes	38	UnderVoted Races:	0

ATTORNEY GENERAL

STEVE KIM (R)	19
LISA MADIGAN (D)	18
DAVID F. BLACK (G)	0
BILL MALAN (LIB)	1

Race Statistics

Registered Voters:	89	Ballots Cast:	38	Blank Race:	0
Race Turnout Percentage:	42.70 %	Possible Votes	38	OverVoted Races:	0
Number Elected	1	Total Votes	38	UnderVoted Races:	0

SECRETARY OF STATE

ROBERT ENRIQUEZ (R)	21
JESSE WHITE (D)	17
No Candidate (NP)	
JOSH HANSON (LIB)	0

Race Statistics

Registered Voters:	89	Ballots Cast:	38	Blank Race:	0
Race Turnout Percentage:	42.70 %	Possible Votes	38	OverVoted Races:	0
Number Elected	1	Total Votes	38	UnderVoted Races:	0



224 KERTON

KERTON

COMPTROLLER

JUDY BAAR TOPINKA (R)	17
DAVID E. MILLER (D)	15
R. ERIKA SCHAFER (G)	0
JULIE FOX (LIB)	5

Race Statistics

Registered Voters:	89	Ballots Cast:	38	Blank Race:	1
Race Turnout Percentage:	42.70 %	Possible Votes	38	OverVoted Races:	0
Number Elected	1	Total Votes	37	UnderVoted Races:	0

TREASURER

DAN RUTHERFORD (R)	20
ROBIN KELLY (D)	16
SCOTT K. SUMMERS (G)	1
JAMES PAULY (LIB)	1

Race Statistics

Registered Voters:	89	Ballots Cast:	38	Blank Race:	0
Race Turnout Percentage:	42.70 %	Possible Votes	38	OverVoted Races:	0
Number Elected	1	Total Votes	38	UnderVoted Races:	0

17TH CONGRESS DIST

BOBBY SCHILLING (R)	19
PHIL HARE (D)	16
ROGER K. DAVIS (G)	3

Race Statistics

Registered Voters:	94	Ballots Cast:	38	Blank Race:	0
Race Turnout Percentage:	40.43 %	Possible Votes	38	OverVoted Races:	0
Number Elected	1	Total Votes	38	UnderVoted Races:	0

94TH REP DIST

RICH MYERS (R)	21
EARL W. GODT II (D)	17
No Candidate (NP)	

Registered Voters:	89	Ballots Cast:	38	Blank Race:	0
Race Turnout Percentage:	42.70 %	Possible Votes	38	OverVoted Races:	0
Number Elected	1	Total Votes	38	UnderVoted Races:	0





KERTON

COUNTY CLERK

No Candidate (NP)

JAMES NELSON (D) 35 No Candidate (NP)

Race Statistics

Registered Voters: 89 Ballots Cast: 38 Blank Race: 3 Race Turnout Percentage: 42.70% Possible Votes 38 OverVoted Races: 0 Number Elected **Total Votes** 35 UnderVoted Races: 0

COUNTY TREASURER

No Candidate (NP)

VICTORIA HARPER (NP) 34 No Candidate (NP)

Race Statistics

Registered Voters: 89 Ballots Cast: 38 Blank Race: 4 Race Turnout Percentage: 42.70% Possible Votes 38 OverVoted Races: 0 Number Elected **Total Votes** 34 UnderVoted Races: 0 1

COUNTY SHERIFF

No Candidate (NP)

JEFF STANDARD (D) 35 No Candidate (NP)

Race Statistics

89 3 38 Registered Voters: **Ballots Cast:** Blank Race: Race Turnout Percentage: 42.70% Possible Votes 38 OverVoted Races: 0 Number Elected **Total Votes** 35 UnderVoted Races: 0 1

REG SUPT (F/S)

No Candidate (NP)

DAVID A. DEMLER (D) 34 No Candidate (NP)

Race Statistics

89 38 Registered Voters: **Ballots Cast:** Blank Race: 4 42.70% 38 0 Race Turnout Percentage: Possible Votes OverVoted Races: 34 Number Elected 1 **Total Votes** UnderVoted Races: 0





KERTON

COUNTY BOARD DIST 2

No Candidate (NP)

VICKI SUE HOKE (D)	25
BOB BUCHER (D)	23
GARRY HENSLEY (D)	21

No Candidate (NP)

Race Statistics

Registered Voters:	89	Ballots Cast:	38	Blank Race:	6
Race Turnout Percentage:	42.70 %	Possible Votes	114	OverVoted Races:	0
Number Elected	3	Total Votes	32	UnderVoted Races:	27

CIRCUIT COURT JUDGE

STEVEN R. BORDNER (R)	22
JAMES H. HARRELL (D)	13
No Candidate (NP)	

Race Statistics

Registered Voters:	89	Ballots Cast:	38	Blank Race:	3
Race Turnout Percentage:	42.70 %	Possible Votes	38	OverVoted Races:	0
Number Elected	1	Total Votes	35	UnderVoted Races:	0

RETEN KILBRIDE

Υ	YES (NP)	23
١	NO (NP)	14

Race Statistics

Registered Voters:	89	Ballots Cast:	38	Blank Race:	1
Race Turnout Percentage:	42.70 %	Possible Votes	38	OverVoted Races:	0
Number Elected	1	Total Votes	37	UnderVoted Races:	0

RETEN McDADE

YES (NP)	24
NO (NP)	12

Registered Voters:	89	Ballots Cast:	38	Blank Race:	2
Race Turnout Percentage:	42.70 %	Possible Votes	38	OverVoted Races:	0
Number Elected	1	Total Votes	36	UnderVoted Races:	0





KERTON

RETEN STOVERINK

YES (NP)	25
NO (NP)	12

Race Statistics

Registered Voters:	89	Ballots Cast:	38	Blank Race:	1
Race Turnout Percentage:	42.70 %	Possible Votes	38	OverVoted Races:	0
Number Elected	1	Total Votes	37	UnderVoted Races:	0

COUNTY SALES TAX

YES (NP)	7
NO (NP)	28

Race Statistics

Registered Voters:	89	Ballots Cast:	38	Blank Race:	3
Race Turnout Percentage:	42.70 %	Possible Votes	38	OverVoted Races:	0
Number Elected	1	Total Votes	35	UnderVoted Races:	0



228 KERTON

LEE TWP

CONST AMENDMENT

YES (NP)	54
NO (NP)	50

Race Statistics

Registered Voters:	194	Ballots Cast:	112	Blank Race:	8
Race Turnout Percentage:	57.73%	Possible Votes	112	OverVoted Races:	0
Number Elected	1	Total Votes	104	UnderVoted Races:	0

US SENATOR

MARK KIRK (R)	74
ALEXI GIANNOULIAS (D)	23
LeALAN JONES (G)	9
MIKE LABNO (LIB)	2
Write-in (NP)	0

Race Statistics

Registered Voters:	201	Ballots Cast:	112	Blank Race:	4
Race Turnout Percentage:	55.72 %	Possible Votes	112	OverVoted Races:	0
Number Elected	1	Total Votes	108	UnderVoted Races:	0

US SENATOR - UNEX

MARK KIRK (R)	76
ALEXI GIANNOULIAS (D)	23
LeALAN JONES (G)	8
MIKE LABNO (LIB)	1
Write-in (NP)	0

Race Statistics

Registered Voters:	201	Ballots Cast:	112	Blank Race:	4
Race Turnout Percentage:	55.72 %	Possible Votes	112	OverVoted Races:	0
Number Elected	1	Total Votes	108	UnderVoted Races:	0



229 LEE TWP

LEE TWP

GOV/LT GOVERNOR

BRADY/PLUMMER (R)	77
QUINN/SIMON (D)	28
WHITNEY/CRAWFORD (G)	6
GREEN/RUTLEDGE (LIB)	0
COHEN/SWILLEY (IND)	1
Write-in (NP)	0

Race Statistics

Registered Voters:	194	Ballots Cast:	112	Blank Race:	0
Race Turnout Percentage:	57.73%	Possible Votes	112	OverVoted Races:	0
Number Elected	1	Total Votes	112	UnderVoted Races:	0

ATTORNEY GENERAL

STEVE KIM (R)	51
LISA MADIGAN (D)	55
DAVID F. BLACK (G)	5
BILL MALAN (LIB)	0

Race Statistics

Registered Voters:	194	Ballots Cast:	112	Blank Race:	1
Race Turnout Percentage:	57.73%	Possible Votes	112	OverVoted Races:	0
Number Elected	1	Total Votes	111	UnderVoted Races:	0

SECRETARY OF STATE

ROBERT ENRIQUEZ (R)	44
JESSE WHITE (D)	65
No Candidate (NP)	
JOSH HANSON (LIB)	2

Race Statistics

Registered Voters:	194	Ballots Cast:	112	Blank Race:	1
Race Turnout Percentage:	57.73%	Possible Votes	112	OverVoted Races:	0
Number Elected	1	Total Votes	111	UnderVoted Races:	0



230 LEE TWP

LEE TWP

COMPTROLLER

JUDY BAAR TOPINKA (R)	76
DAVID E. MILLER (D)	28
R. ERIKA SCHAFER (G)	6
JULIE FOX (LIB)	0

Race Statistics

Registered Voters:	194	Ballots Cast:	112	Blank Race:	2
Race Turnout Percentage:	57.73%	Possible Votes	112	OverVoted Races:	0
Number Elected	1	Total Votes	110	UnderVoted Races:	0

TREASURER

DAN RUTHERFORD (R)	77
ROBIN KELLY (D)	26
SCOTT K. SUMMERS (G)	6
JAMES PAULY (LIB)	1

Race Statistics

Registered Voters:	194	Ballots Cast:	112	Blank Race:	2
Race Turnout Percentage:	57.73%	Possible Votes	112	OverVoted Races:	0
Number Elected	1	Total Votes	110	UnderVoted Races:	0

17TH CONGRESS DIST

BOBBY SCHILLING (R)	78
PHIL HARE (D)	30
ROGER K. DAVIS (G)	4

Race Statistics

Registered Voters:	201	Ballots Cast:	112	Blank Race:	0
Race Turnout Percentage:	55.72 %	Possible Votes	112	OverVoted Races:	0
Number Elected	1	Total Votes	112	UnderVoted Races:	0

94TH REP DIST

RICH MYERS (R)	88
EARL W. GODT II (D)	24
No Candidate (NP)	

Registered Voters:	194	Ballots Cast:	112	Blank Race:	0
Race Turnout Percentage:	57.73 %	Possible Votes	112	OverVoted Races:	0
Number Elected	1	Total Votes	112	UnderVoted Races:	0





LEE TWP

COUNTY CLERK

No Candidate (NP)

JAMES NELSON (D) 84 No Candidate (NP)

Race Statistics

Registered Voters:	194	Ballots Cast:	112	Blank Race:	28
Race Turnout Percentage:	57.73%	Possible Votes	112	OverVoted Races:	0
Number Elected	1	Total Votes	84	UnderVoted Races:	0

COUNTY TREASURER

No Candidate (NP)

VICTORIA HARPER (NP) 85
No Candidate (NP)

Race Statistics

Registered Voters:	194	Ballots Cast:	112	Blank Race:	27
Race Turnout Percentage:	57.73%	Possible Votes	112	OverVoted Races:	0
Number Elected	1	Total Votes	85	UnderVoted Races:	0

COUNTY SHERIFF

No Candidate (NP)

JEFF STANDARD (D) 86
No Candidate (NP)

Race Statistics


Registered Voters:	194	Ballots Cast:	112	Blank Race:	26
Race Turnout Percentage:	57.73%	Possible Votes	112	OverVoted Races:	0
Number Elected	1	Total Votes	86	UnderVoted Races:	0

REG SUPT (F/S)

No Candidate (NP)

DAVID A. DEMLER (D) 21 No Candidate (NP)

Registered Voters:	47	Ballots Cast:	27	Blank Race:	6
Race Turnout Percentage:	57.45%	Possible Votes	27	OverVoted Races:	0
Number Elected	1	Total Votes	21	UnderVoted Races:	0





LEE TWP

REG SUPT (M/H)

JOHN MEIXNER (R) 67

No Candidate (NP)

No Candidate (NP)

Race Statistics

Registered Voters:	147	Ballots Cast:	85	Blank Race:	18
Race Turnout Percentage:	57.82%	Possible Votes	85	OverVoted Races:	0
Number Elected	1	Total Votes	67	UnderVoted Races:	0

COUNTY BOARD DIST 3

No Candidate (NP)

STEVE CONKLIN (D)	61
JOHN E. TAYLOR (D)	54
NEIL WILLIAMS (D)	42
LARRY G. TAFF (D)	50
No Candidate (NP)	

Race Statistics

Registered Voters:	194	Ballots Cast:	112	Blank Race:	40
Race Turnout Percentage:	57.73%	Possible Votes	448	OverVoted Races:	0
Number Elected	4	Total Votes	72	UnderVoted Races:	81

CIRCUIT COURT JUDGE

STEVEN R. BORDNER (R) 79

JAMES H. HARRELL (D) 29

No Candidate (NP)

Race Statistics

Registered Voters:	194	Ballots Cast:	112	Blank Race:	4
Race Turnout Percentage:	57.73%	Possible Votes	112	OverVoted Races:	0
Number Elected	1	Total Votes	108	UnderVoted Races:	0

RETEN KILBRIDE

YES (NP)	67
NO (NP)	37

Registered Voters:	194	Ballots Cast:	112	Blank Race:	8
Race Turnout Percentage:	57.73%	Possible Votes	112	OverVoted Races:	0
Number Elected	1	Total Votes	104	UnderVoted Races:	0





LEE TWP

RETEN McDADE

YES (NP)	65
NO (NP)	32

Race Statistics

Registered Voters:	194	Ballots Cast:	112	Blank Race:	15
Race Turnout Percentage:	57.73%	Possible Votes	112	OverVoted Races:	0
Number Elected	1	Total Votes	97	UnderVoted Races:	0

RETEN STOVERINK

YES (NP)	66
NO (NP)	29

Race Statistics

Registered Voters:	194	Ballots Cast:	112	Blank Race:	17
Race Turnout Percentage:	57.73%	Possible Votes	112	OverVoted Races:	0
Number Elected	1	Total Votes	95	UnderVoted Races:	0

COUNTY SALES TAX

YES (NP)	55
NO (NP)	50

Race Statistics

Registered Voters:	194	Ballots Cast:	112	Blank Race:	7
Race Turnout Percentage:	57.73 %	Possible Votes	112	OverVoted Races:	0
Number Elected	1	Total Votes	105	UnderVoted Races:	0



234 LEE TWP

LEWISTOWN 1

CONST AMENDMENT

YES (NP)	80
NO (NP)	47

Race Statistics

Registered Voters:	285	Ballots Cast:	141	Blank Race:	14
Race Turnout Percentage:	49.47 %	Possible Votes	141	OverVoted Races:	0
Number Elected	1	Total Votes	127	UnderVoted Races:	0

US SENATOR

MARK KIRK (R)	72
ALEXI GIANNOULIAS (D)	53
LeALAN JONES (G)	10
MIKE LABNO (LIB)	1
Write-in (NP)	0

Race Statistics

Registered Voters:	291	Ballots Cast:	141	Blank Race:	5
Race Turnout Percentage:	48.45%	Possible Votes	141	OverVoted Races:	0
Number Elected	1	Total Votes	136	UnderVoted Races:	0

US SENATOR - UNEX

MARK KIRK (R)	69
ALEXI GIANNOULIAS (D)	49
LeALAN JONES (G)	9
MIKE LABNO (LIB)	3
Write-in (NP)	0

Race Statistics

Registered Voters:	291	Ballots Cast:	141	Blank Race:	11
Race Turnout Percentage:	48.45%	Possible Votes	141	OverVoted Races:	0
Number Elected	1	Total Votes	130	UnderVoted Races:	0



LEWISTOWN 1

GOV/LT GOVERNOR

BRADY/PLUMMER (R)	68
QUINN/SIMON (D)	54
WHITNEY/CRAWFORD (G)	9
GREEN/RUTLEDGE (LIB)	3
COHEN/SWILLEY (IND)	3
Write-in (NP)	0

Race Statistics

Registered Voters:	285	Ballots Cast:	141	Blank Race:	4
Race Turnout Percentage:	49.47 %	Possible Votes	141	OverVoted Races:	0
Number Elected	1	Total Votes	137	UnderVoted Races:	0

ATTORNEY GENERAL

STEVE KIM (R)	33
LISA MADIGAN (D)	96
DAVID F. BLACK (G)	6
BILL MALAN (LIB)	3

Race Statistics

Registered Voters:	285	Ballots Cast:	141	Blank Race:	3
Race Turnout Percentage:	49.47 %	Possible Votes	141	OverVoted Races:	0
Number Elected	1	Total Votes	138	UnderVoted Races:	0

SECRETARY OF STATE

ROBERT ENRIQUEZ (R)	29
JESSE WHITE (D)	105
No Candidate (NP)	
JOSH HANSON (LIB)	4

Race Statistics

Registered Voters:	285	Ballots Cast:	141	Blank Race:	3
Race Turnout Percentage:	49.47 %	Possible Votes	141	OverVoted Races:	0
Number Elected	1	Total Votes	138	UnderVoted Races:	0



LEWISTOWN 1

COMPTROLLER

JUDY BAAR TOPINKA (R)	61
DAVID E. MILLER (D)	62
R. ERIKA SCHAFER (G)	6
JULIE FOX (LIB)	3

Race Statistics

Registered Voters:	285	Ballots Cast:	141	Blank Race:	9
Race Turnout Percentage:	49.47 %	Possible Votes	141	OverVoted Races:	0
Number Elected	1	Total Votes	132	UnderVoted Races:	0

TREASURER

DAN RUTHERFORD (R)	68
ROBIN KELLY (D)	55
SCOTT K. SUMMERS (G)	7
JAMES PAULY (LIB)	3

Race Statistics

Registered Voters:	285	Ballots Cast:	141	Blank Race:	8
Race Turnout Percentage:	49.47 %	Possible Votes	141	OverVoted Races:	0
Number Elected	1	Total Votes	133	UnderVoted Races:	0

17TH CONGRESS DIST

BOBBY SCHILLING (R)	51
PHIL HARE (D)	76
ROGER K. DAVIS (G)	11

Race Statistics

Registered Voters:	291	Ballots Cast:	141	Blank Race:	3
Race Turnout Percentage:	48.45 %	Possible Votes	141	OverVoted Races:	0
Number Elected	1	Total Votes	138	UnderVoted Races:	0

STATE SENATOR 46TH DIST

No Candidate (NP)

DAVID KOEHLER (D)	103
No Candidate (NP)	

Race Statistics

Registered Voters:	285	Ballots Cast:	141	Blank Race:	38
Race Turnout Percentage:	49.47 %	Possible Votes	141	OverVoted Races:	0
Number Elected	1	Total Votes	103	UnderVoted Races:	0



LEWISTOWN 1

91ST REP DIST

MICHAEL D. UNES (R)	80
MICHAEL K. SMITH (D)	58
No Candidate (NP)	

Race Statistics

Registered Voters:	285	Ballots Cast:	141	Blank Race:	3
Race Turnout Percentage:	49.47 %	Possible Votes	141	OverVoted Races:	0
Number Elected	1	Total Votes	138	UnderVoted Races:	0

COUNTY CLERK

No Candidate (NP)

JAMES NELSON (D) 114 No Candidate (NP)

Race Statistics

Registered Voters:	285	Ballots Cast:	141	Blank Race:	27
Race Turnout Percentage:	49.47 %	Possible Votes	141	OverVoted Races:	0
Number Elected	1	Total Votes	114	UnderVoted Races:	0

COUNTY TREASURER

No Candidate (NP)

VICTORIA HARPER (NP) 113

No Candidate (NP)

Race Statistics

Registered Voters:	285	Ballots Cast:	141	Blank Race:	28
Race Turnout Percentage:	49.47 %	Possible Votes	141	OverVoted Races:	0
Number Elected	1	Total Votes	113	UnderVoted Races:	0

COUNTY SHERIFF

No Candidate (NP)

JEFF STANDARD (D) 127 No Candidate (NP)

Registered Voters:	285	Ballots Cast:	141	Blank Race:	14
Race Turnout Percentage:	49.47 %	Possible Votes	141	OverVoted Races:	0
Number Elected	1	Total Votes	127	UnderVoted Races:	0





LEWISTOWN 1

REG SUPT (F/S)

No Candidate (NP)

DAVID A. DEMLER (D) 113 No Candidate (NP)

Race Statistics

Registered Voters:	285	Ballots Cast:	141	Blank Race:	28
Race Turnout Percentage:	49.47 %	Possible Votes	141	OverVoted Races:	0
Number Elected	1	Total Votes	113	UnderVoted Races:	0

COUNTY BOARD DIST 2

No Candidate (NP)

VICKI SUE HOKE (D)	83
BOB BUCHER (D)	86
GARRY HENSLEY (D)	74

No Candidate (NP)

Race Statistics

Registered Voters:	285	Ballots Cast:	141	Blank Race:	32
Race Turnout Percentage:	49.47 %	Possible Votes	423	OverVoted Races:	0
Number Flected	3	Total Votes	109	UnderVoted Races:	84

CIRCUIT COURT JUDGE

STEVEN R. BORDNER (R)	88
JAMES H. HARRELL (D)	50
No Candidate (NP)	

Race Statistics

Registered Voters:	285	Ballots Cast:	141	Blank Race:	3
Race Turnout Percentage:	49.47 %	Possible Votes	141	OverVoted Races:	0
Number Elected	1	Total Votes	138	UnderVoted Races:	0

RETEN KILBRIDE

YES (NP)	84
NO (NP)	47

Registered Voters:	285	Ballots Cast:	141	Blank Race:	10
Race Turnout Percentage:	49.47 %	Possible Votes	141	OverVoted Races:	0
Number Elected	1	Total Votes	131	UnderVoted Races:	0





LEWISTOWN 1

RETEN McDADE

YES (NP)	86
NO (NP)	42

Race Statistics

Registered Voters:	285	Ballots Cast:	141	Blank Race:	13
Race Turnout Percentage:	49.47 %	Possible Votes	141	OverVoted Races:	0
Number Elected	1	Total Votes	128	UnderVoted Races:	0

RETEN STOVERINK

YES (NP)	90
NO (NP)	37

Race Statistics

Registered Voters:	285	Ballots Cast:	141	Blank Race:	14
Race Turnout Percentage:	49.47 %	Possible Votes	141	OverVoted Races:	0
Number Elected	1	Total Votes	127	UnderVoted Races:	0

COUNTY SALES TAX

YES (NP)	62
NO (NP)	74

Race Statistics

Registered Voters:	285	Ballots Cast:	141	Blank Race:	5
Race Turnout Percentage:	49.47 %	Possible Votes	141	OverVoted Races:	0
Number Elected	1	Total Votes	136	UnderVoted Races:	0



LEWISTOWN 2

CONST AMENDMENT

YES (NP)	84
NO (NP)	50

Race Statistics

Registered Voters:	310	Ballots Cast:	150	Blank Race:	16
Race Turnout Percentage:	48.39 %	Possible Votes	150	OverVoted Races:	0
Number Elected	1	Total Votes	134	UnderVoted Races:	0

US SENATOR

MARK KIRK (R)	79
ALEXI GIANNOULIAS (D)	56
LeALAN JONES (G)	10
MIKE LABNO (LIB)	3
Write-in (NP)	0

Race Statistics

Registered Voters:	316	Ballots Cast:	150	Blank Race:	2
Race Turnout Percentage:	47.47 %	Possible Votes	150	OverVoted Races:	0
Number Elected	1	Total Votes	148	UnderVoted Races:	0

US SENATOR - UNEX

MARK KIRK (R)	71
ALEXI GIANNOULIAS (D)	58
LeALAN JONES (G)	7
MIKE LABNO (LIB)	4
Write-in (NP)	0

Race Statistics

Registered Voters:	316	Ballots Cast:	150	Blank Race:	10
Race Turnout Percentage:	47.47 %	Possible Votes	150	OverVoted Races:	0
Number Elected	1	Total Votes	140	UnderVoted Races:	0



LEWISTOWN 2

GOV/LT GOVERNOR

BRADY/PLUMMER (R)	80
QUINN/SIMON (D)	55
WHITNEY/CRAWFORD (G)	8
GREEN/RUTLEDGE (LIB)	0
COHEN/SWILLEY (IND)	5
Write-in (NP)	0

Race Statistics

Registered Voters:	310	Ballots Cast:	150	Blank Race:	1
Race Turnout Percentage:	48.39 %	Possible Votes	150	OverVoted Races:	1
Number Elected	1	Total Votes	149	UnderVoted Races:	0

ATTORNEY GENERAL

STEVE KIM (R)	31
LISA MADIGAN (D)	111
DAVID F. BLACK (G)	3
BILL MALAN (LIB)	1

Race Statistics

Registered Voters:	310	Ballots Cast:	150	Blank Race:	4
Race Turnout Percentage:	48.39 %	Possible Votes	150	OverVoted Races:	0
Number Elected	1	Total Votes	146	UnderVoted Races:	0

SECRETARY OF STATE

ROBERT ENRIQUEZ (R)	29
JESSE WHITE (D)	118
No Candidate (NP)	
JOSH HANSON (LIB)	0

Race Statistics

Registered Voters:	310	Ballots Cast:	150	Blank Race:	3
Race Turnout Percentage:	48.39 %	Possible Votes	150	OverVoted Races:	0
Number Elected	1	Total Votes	147	UnderVoted Races:	0



LEWISTOWN 2

COMPTROLLER

JUDY BAAR TOPINKA (R)	72
DAVID E. MILLER (D)	63
R. ERIKA SCHAFER (G)	4
JULIE FOX (LIB)	3

Race Statistics

Registered Voters:	310	Ballots Cast:	150	Blank Race:	8
Race Turnout Percentage:	48.39 %	Possible Votes	150	OverVoted Races:	0
Number Elected	1	Total Votes	142	UnderVoted Races:	0

TREASURER

DAN RUTHERFORD (R)	71
ROBIN KELLY (D)	69
SCOTT K. SUMMERS (G)	4
JAMES PAULY (LIB)	2

Race Statistics

Registered Voters:	310	Ballots Cast:	150	Blank Race:	4
Race Turnout Percentage:	48.39 %	Possible Votes	150	OverVoted Races:	0
Number Elected	1	Total Votes	146	UnderVoted Races:	0

17TH CONGRESS DIST

BOBBY SCHILLING (R)	52
PHIL HARE (D)	85
ROGER K. DAVIS (G)	6

Race Statistics

Registered Voters:	316	Ballots Cast:	150	Blank Race:	7
Race Turnout Percentage:	47.47 %	Possible Votes	150	OverVoted Races:	0
Number Elected	1	Total Votes	143	UnderVoted Races:	0

STATE SENATOR 46TH DIST

No Candidate (NP)

DAVID KOEHLER (D)	117
No Candidate (NP)	

Registered Voters:	310	Ballots Cast:	150	Blank Race:	33
Race Turnout Percentage:	48.39 %	Possible Votes	150	OverVoted Races:	0
Number Elected	1	Total Votes	117	UnderVoted Races:	0





LEWISTOWN 2

91ST REP DIST

MICHAEL D. UNES (R) 71
MICHAEL K. SMITH (D) 75
No Candidate (NP)

Race Statistics

Registered Voters:	310	Ballots Cast:	150	Blank Race:	4
Race Turnout Percentage:	48.39 %	Possible Votes	150	OverVoted Races:	0
Number Elected	1	Total Votes	146	UnderVoted Races:	0

COUNTY CLERK

No Candidate (NP)

JAMES NELSON (D) 131 No Candidate (NP)

Race Statistics

Registered Voters:	310	Ballots Cast:	150	Blank Race:	19
Race Turnout Percentage:	48.39 %	Possible Votes	150	OverVoted Races:	0
Number Elected	1	Total Votes	131	UnderVoted Races:	0

COUNTY TREASURER

No Candidate (NP)

VICTORIA HARPER (NP) 122 No Candidate (NP)

Race Statistics

Registered Voters:	310	Ballots Cast:	150	Blank Race:	28
Race Turnout Percentage:	48.39 %	Possible Votes	150	OverVoted Races:	0
Number Elected	1	Total Votes	122	UnderVoted Races:	0

COUNTY SHERIFF

No Candidate (NP)

JEFF STANDARD (D) 134 No Candidate (NP)

Registered Voters:	310	Ballots Cast:	150	Blank Race:	16
Race Turnout Percentage:	48.39 %	Possible Votes	150	OverVoted Races:	0
Number Elected	1	Total Votes	134	UnderVoted Races:	0





LEWISTOWN 2

REG SUPT (F/S)

No Candidate (NP)

DAVID A. DEMLER (D) 124 No Candidate (NP)

Race Statistics

Registered Voters:	310	Ballots Cast:	150	Blank Race:	26
Race Turnout Percentage:	48.39 %	Possible Votes	150	OverVoted Races:	0
Number Elected	1	Total Votes	124	UnderVoted Races:	0

COUNTY BOARD DIST 2

No Candidate (NP)

VICKI SUE HOKE (D)	91
BOB BUCHER (D)	95
GARRY HENSLEY (D)	86

No Candidate (NP)

Race Statistics

Registered Voters:	310	Ballots Cast:	150	Blank Race:	27
Race Turnout Percentage:	48.39 %	Possible Votes	450	OverVoted Races:	0
Number Elected	3	Total Votes	123	UnderVoted Races:	97

CIRCUIT COURT JUDGE

STEVEN R. BORDNER (R)	94
JAMES H. HARRELL (D)	52
No Candidate (NP)	

Race Statistics

Registered Voters:	310	Ballots Cast:	150	Blank Race:	4
Race Turnout Percentage:	48.39 %	Possible Votes	150	OverVoted Races:	0
Number Elected	1	Total Votes	146	UnderVoted Races:	0

RETEN KILBRIDE

YES (NP)	94
NO (NP)	44

Registered Voters:	310	Ballots Cast:	150	Blank Race:	12
Race Turnout Percentage:	48.39 %	Possible Votes	150	OverVoted Races:	0
Number Elected	1	Total Votes	138	UnderVoted Races:	0





LEWISTOWN 2

RETEN McDADE

YES (NP)	98
NO (NP)	33

Race Statistics

Registered Voters:	310	Ballots Cast:	150	Blank Race:	19
Race Turnout Percentage:	48.39 %	Possible Votes	150	OverVoted Races:	0
Number Elected	1	Total Votes	131	UnderVoted Races:	0

RETEN STOVERINK

YES (NP)	95
NO (NP)	35

Race Statistics

Registered Voters:	310	Ballots Cast:	150	Blank Race:	20
Race Turnout Percentage:	48.39 %	Possible Votes	150	OverVoted Races:	0
Number Elected	1	Total Votes	130	UnderVoted Races:	0

COUNTY SALES TAX

YES (NP)	49
NO (NP)	91

Race Statistics

Registered Voters:	310	Ballots Cast:	150	Blank Race:	10
Race Turnout Percentage:	48.39 %	Possible Votes	150	OverVoted Races:	0
Number Elected	1	Total Votes	140	UnderVoted Races:	0



LEWISTOWN 3

CONST AMENDMENT

YES (NP)	87
NO (NP)	61

Race Statistics

Registered Voters:	328	Ballots Cast:	170	Blank Race:	22
Race Turnout Percentage:	51.83 %	Possible Votes	170	OverVoted Races:	0
Number Elected	1	Total Votes	148	UnderVoted Races:	0

US SENATOR

MARK KIRK (R)	77
ALEXI GIANNOULIAS (D)	63
LeALAN JONES (G)	22
MIKE LABNO (LIB)	3
Write-in (NP)	0

Race Statistics

Registered Voters:	334	Ballots Cast:	170	Blank Race:	5
Race Turnout Percentage:	50.90 %	Possible Votes	170	OverVoted Races:	0
Number Elected	1	Total Votes	165	UnderVoted Races:	0

US SENATOR - UNEX

MARK KIRK (R)	73
ALEXI GIANNOULIAS (D)	63
LeALAN JONES (G)	21
MIKE LABNO (LIB)	5
Write-in (NP)	0

Race Statistics

Registered Voters:	334	Ballots Cast:	170	Blank Race:	8
Race Turnout Percentage:	50.90 %	Possible Votes	170	OverVoted Races:	0
Number Elected	1	Total Votes	162	UnderVoted Races:	0



LEWISTOWN 3

GOV/LT GOVERNOR

BRADY/PLUMMER (R)	73
QUINN/SIMON (D)	70
WHITNEY/CRAWFORD (G)	17
GREEN/RUTLEDGE (LIB)	1
COHEN/SWILLEY (IND)	8
Write-in (NP)	0

Race Statistics

Registered Voters:	328	Ballots Cast:	170	Blank Race:	1
Race Turnout Percentage:	51.83 %	Possible Votes	170	OverVoted Races:	0
Number Elected	1	Total Votes	169	UnderVoted Races:	0

ATTORNEY GENERAL

STEVE KIM (R)	39
LISA MADIGAN (D)	117
DAVID F. BLACK (G)	6
BILL MALAN (LIB)	3

Race Statistics

Registered Voters:	328	Ballots Cast:	170	Blank Race:	5
Race Turnout Percentage:	51.83%	Possible Votes	170	OverVoted Races:	0
Number Elected	1	Total Votes	165	UnderVoted Races:	0

SECRETARY OF STATE

ROBERT ENRIQUEZ (R)	37
JESSE WHITE (D)	122
No Candidate (NP)	
JOSH HANSON (LIB)	8

Race Statistics

Registered Voters:	328	Ballots Cast:	170	Blank Race:	3
Race Turnout Percentage:	51.83%	Possible Votes	170	OverVoted Races:	0
Number Elected	1	Total Votes	167	UnderVoted Races:	0



LEWISTOWN 3

COMPTROLLER

JUDY BAAR TOPINKA (R)	78
DAVID E. MILLER (D)	76
R. ERIKA SCHAFER (G)	6
JULIE FOX (LIB)	3

Race Statistics

Registered Voters:	328	Ballots Cast:	170	Blank Race:	7
Race Turnout Percentage:	51.83 %	Possible Votes	170	OverVoted Races:	0
Number Elected	1	Total Votes	163	UnderVoted Races:	0

TREASURER

DAN RUTHERFORD (R)	73
ROBIN KELLY (D)	83
SCOTT K. SUMMERS (G)	9
JAMES PAULY (LIB)	0

Race Statistics

Registered Voters:	328	Ballots Cast:	170	Blank Race:	5
Race Turnout Percentage:	51.83%	Possible Votes	170	OverVoted Races:	0
Number Elected	1	Total Votes	165	UnderVoted Races:	0

17TH CONGRESS DIST

BOBBY SCHILLING (R)	58
PHIL HARE (D)	93
ROGER K. DAVIS (G)	14

Race Statistics

Registered Voters:	334	Ballots Cast:	170	Blank Race:	5
Race Turnout Percentage:	50.90 %	Possible Votes	170	OverVoted Races:	0
Number Elected	1	Total Votes	165	UnderVoted Races:	0

STATE SENATOR 46TH DIST

No Candidate (NP)

DAVID KOEHLER (D)	142
No Candidate (NP)	

Registered Voters:	328	Ballots Cast:	170	Blank Race:	28
Race Turnout Percentage:	51.83 %	Possible Votes	170	OverVoted Races:	0
Number Elected	1	Total Votes	142	UnderVoted Races:	0





LEWISTOWN 3

91ST REP DIST

MICHAEL D. UNES (R) 73
MICHAEL K. SMITH (D) 95
No Candidate (NP)

Race Statistics

Registered Voters:	328	Ballots Cast:	170	Blank Race:	2
Race Turnout Percentage:	51.83 %	Possible Votes	170	OverVoted Races:	0
Number Elected	1	Total Votes	168	UnderVoted Races:	0

COUNTY CLERK

No Candidate (NP)

JAMES NELSON (D) 147 No Candidate (NP)

Race Statistics

Registered Voters:	328	Ballots Cast:	170	Blank Race:	23
Race Turnout Percentage:	51.83 %	Possible Votes	170	OverVoted Races:	0
Number Elected	1	Total Votes	147	UnderVoted Races:	0

COUNTY TREASURER

No Candidate (NP)

VICTORIA HARPER (NP) 143 No Candidate (NP)

Race Statistics

Registered Voters:	328	Ballots Cast:	170	Blank Race:	27
Race Turnout Percentage:	51.83%	Possible Votes	170	OverVoted Races:	0
Number Elected	1	Total Votes	143	UnderVoted Races:	0

COUNTY SHERIFF

No Candidate (NP)

JEFF STANDARD (D) 148 No Candidate (NP)

Registered Voters:	328	Ballots Cast:	170	Blank Race:	22
Race Turnout Percentage:	51.83%	Possible Votes	170	OverVoted Races:	0
Number Elected	1	Total Votes	148	UnderVoted Races:	0





LEWISTOWN 3

REG SUPT (F/S)

No Candidate (NP)

DAVID A. DEMLER (D) 131

No Candidate (NP)

Race Statistics

Registered Voters:	328	Ballots Cast:	170	Blank Race:	39
Race Turnout Percentage:	51.83 %	Possible Votes	170	OverVoted Races:	0
Number Elected	1	Total Votes	131	UnderVoted Races:	0

COUNTY BOARD DIST 2

No Candidate (NP)

VICKI SUE HOKE (D)	99
BOB BUCHER (D)	101
GARRY HENSLEY (D)	84

No Candidate (NP)

Race Statistics

Registered Voters:	328	Ballots Cast:	170	Blank Race:	31
Race Turnout Percentage:	51.83%	Possible Votes	510	OverVoted Races:	0
Number Elected	3	Total Votes	139	UnderVoted Races:	133

CIRCUIT COURT JUDGE

STEVEN R. BORDNER (R)	104
JAMES H. HARRELL (D)	61
No Candidate (NP)	

Race Statistics

Registered Voters:	328	Ballots Cast:	170	Blank Race:	5
Race Turnout Percentage:	51.83%	Possible Votes	170	OverVoted Races:	0
Number Elected	1	Total Votes	165	UnderVoted Races:	0

RETEN KILBRIDE

YES (NP)	118
NO (NP)	39

Registered Voters:	328	Ballots Cast:	170	Blank Race:	12
Race Turnout Percentage:	51.83 %	Possible Votes	170	OverVoted Races:	1
Number Elected	1	Total Votes	158	UnderVoted Races:	0





LEWISTOWN 3

RETEN McDADE

YES (NP)	114
NO (NP)	34

Race Statistics

Registered Voters:	328	Ballots Cast:	170	Blank Race:	22
Race Turnout Percentage:	51.83 %	Possible Votes	170	OverVoted Races:	0
Number Elected	1	Total Votes	148	UnderVoted Races:	0

RETEN STOVERINK

YES (NP)	109
NO (NP)	37

Race Statistics

Registered Voters:	328	Ballots Cast:	170	Blank Race:	24
Race Turnout Percentage:	51.83 %	Possible Votes	170	OverVoted Races:	0
Number Elected	1	Total Votes	146	UnderVoted Races:	0

COUNTY SALES TAX

YES (NP)	79
NO (NP)	82

Race Statistics

Registered Voters:	328	Ballots Cast:	170	Blank Race:	9
Race Turnout Percentage:	51.83%	Possible Votes	170	OverVoted Races:	0
Number Elected	1	Total Votes	161	UnderVoted Races:	0



LEWISTOWN 4

CONST AMENDMENT

YES (NP)	112
NO (NP)	70

Race Statistics

Registered Voters:	391	Ballots Cast:	209	Blank Race:	27
Race Turnout Percentage:	53.45 %	Possible Votes	209	OverVoted Races:	0
Number Elected	1	Total Votes	182	UnderVoted Races:	0

US SENATOR

MARK KIRK (R)	98
ALEXI GIANNOULIAS (D)	83
LeALAN JONES (G)	16
MIKE LABNO (LIB)	2
Write-in (NP)	0

Race Statistics

Registered Voters:	394	Ballots Cast:	209	Blank Race:	10
Race Turnout Percentage:	53.05 %	Possible Votes	209	OverVoted Races:	0
Number Elected	1	Total Votes	199	UnderVoted Races:	0

US SENATOR - UNEX

MARK KIRK (R)	95
ALEXI GIANNOULIAS (D)	82
LeALAN JONES (G)	15
MIKE LABNO (LIB)	4
Write-in (NP)	0

Race Statistics

Registered Voters:	394	Ballots Cast:	209	Blank Race:	13
Race Turnout Percentage:	53.05 %	Possible Votes	209	OverVoted Races:	0
Number Elected	1	Total Votes	196	UnderVoted Races:	0



LEWISTOWN 4

GOV/LT GOVERNOR

BRADY/PLUMMER (R)	111
QUINN/SIMON (D)	76
WHITNEY/CRAWFORD (G)	11
GREEN/RUTLEDGE (LIB)	3
COHEN/SWILLEY (IND)	6
Write-in (NP)	0

Race Statistics

Registered Voters:	391	Ballots Cast:	209	Blank Race:	2
Race Turnout Percentage:	53.45 %	Possible Votes	209	OverVoted Races:	0
Number Elected	1	Total Votes	207	UnderVoted Races:	0

ATTORNEY GENERAL

STEVE KIM (R)	48
LISA MADIGAN (D)	149
DAVID F. BLACK (G)	7
BILL MALAN (LIB)	1

Race Statistics

Registered Voters:	391	Ballots Cast:	209	Blank Race:	4
Race Turnout Percentage:	53.45 %	Possible Votes	209	OverVoted Races:	0
Number Elected	1	Total Votes	205	UnderVoted Races:	0

SECRETARY OF STATE

ROBERT ENRIQUEZ (R)	46
JESSE WHITE (D)	155
No Candidate (NP)	
JOSH HANSON (LIB)	5

Race Statistics

Registered Voters:	391	Ballots Cast:	209	Blank Race:	3
Race Turnout Percentage:	53.45 %	Possible Votes	209	OverVoted Races:	0
Number Elected	1	Total Votes	206	UnderVoted Races:	0



LEWISTOWN 4

COMPTROLLER

JUDY BAAR TOPINKA (R)	96
DAVID E. MILLER (D)	90
R. ERIKA SCHAFER (G)	11
JULIE FOX (LIB)	4

Race Statistics

Registered Voters:	391	Ballots Cast:	209	Blank Race:	8
Race Turnout Percentage:	53.45 %	Possible Votes	209	OverVoted Races:	0
Number Elected	1	Total Votes	201	UnderVoted Races:	0

TREASURER

DAN RUTHERFORD (R)	91
ROBIN KELLY (D)	97
SCOTT K. SUMMERS (G)	9
JAMES PAULY (LIB)	3

Race Statistics

Registered Voters:	391	Ballots Cast:	209	Blank Race:	9
Race Turnout Percentage:	53.45 %	Possible Votes	209	OverVoted Races:	0
Number Elected	1	Total Votes	200	UnderVoted Races:	0

17TH CONGRESS DIST

BOBBY SCHILLING (R)	87
PHIL HARE (D)	105
ROGER K. DAVIS (G)	10

Race Statistics

Registered Voters:	394	Ballots Cast:	209	Blank Race:	7
Race Turnout Percentage:	53.05 %	Possible Votes	209	OverVoted Races:	0
Number Elected	1	Total Votes	202	UnderVoted Races:	0

STATE SENATOR 46TH DIST

No Candidate (NP)

DAVID KOEHLER (D)	162
No Candidate (NP)	

Registered Voters:	391	Ballots Cast:	209	Blank Race:	47
Race Turnout Percentage:	53.45 %	Possible Votes	209	OverVoted Races:	0
Number Elected	1	Total Votes	162	UnderVoted Races:	0





LEWISTOWN 4

91ST REP DIST

MICHAEL D. UNES (R) 111

MICHAEL K. SMITH (D) 96

No Candidate (NP)

Race Statistics

Registered Voters:	391	Ballots Cast:	209	Blank Race:	2
Race Turnout Percentage:	53.45 %	Possible Votes	209	OverVoted Races:	0
Number Elected	1	Total Votes	207	UnderVoted Races:	0

COUNTY CLERK

No Candidate (NP)

JAMES NELSON (D) 171 No Candidate (NP)

Race Statistics

Registered Voters:	391	Ballots Cast:	209	Blank Race:	38
Race Turnout Percentage:	53.45 %	Possible Votes	209	OverVoted Races:	0
Number Elected	1	Total Votes	171	UnderVoted Races:	0

COUNTY TREASURER

No Candidate (NP)

VICTORIA HARPER (NP) 164
No Candidate (NP)

Race Statistics

Registered Voters:	391	Ballots Cast:	209	Blank Race:	45
Race Turnout Percentage:	53.45 %	Possible Votes	209	OverVoted Races:	0
Number Elected	1	Total Votes	164	UnderVoted Races:	0

COUNTY SHERIFF

No Candidate (NP)

JEFF STANDARD (D) 173 No Candidate (NP)

Registered Voters:	391	Ballots Cast:	209	Blank Race:	36
Race Turnout Percentage:	53.45 %	Possible Votes	209	OverVoted Races:	0
Number Elected	1	Total Votes	173	UnderVoted Races:	0





LEWISTOWN 4

REG SUPT (F/S)

No Candidate (NP)

DAVID A. DEMLER (D) 166
No Candidate (NP)

Race Statistics

Registered Voters:	391	Ballots Cast:	209	Blank Race:	43
Race Turnout Percentage:	53.45 %	Possible Votes	209	OverVoted Races:	0
Number Elected	1	Total Votes	166	UnderVoted Races:	0

COUNTY BOARD DIST 2

No Candidate (NP)

VI	ICKI SUE HOKE (D)	125
В	OB BUCHER (D)	113
G	ARRY HENSLEY (D)	105

No Candidate (NP)

Race Statistics

Registered Voters:	391	Ballots Cast:	209	Blank Race:	47
Race Turnout Percentage:	53.45 %	Possible Votes	627	OverVoted Races:	0
Number Elected	3	Total Votes	162	UnderVoted Races:	143

CIRCUIT COURT JUDGE

STEVEN R. BORD	ONER (R)	137
JAMES H. HARRE	ELL (D)	64
No Candidate (NP	')	

Race Statistics

Registered Voters:	391	Ballots Cast:	209	Blank Race:	8
Race Turnout Percentage:	53.45 %	Possible Votes	209	OverVoted Races:	0
Number Elected	1	Total Votes	201	UnderVoted Races:	0

RETEN KILBRIDE

YES (NP)	129
NO (NP)	55

Registered Voters:	391	Ballots Cast:	209	Blank Race:	25
Race Turnout Percentage:	53.45 %	Possible Votes	209	OverVoted Races:	0
Number Elected	1	Total Votes	184	UnderVoted Races:	0





LEWISTOWN 4

RETEN McDADE

YES (NP)	123
NO (NP)	52

Race Statistics

Registered Voters:	391	Ballots Cast:	209	Blank Race:	34
Race Turnout Percentage:	53.45 %	Possible Votes	209	OverVoted Races:	0
Number Elected	1	Total Votes	175	UnderVoted Races:	0

RETEN STOVERINK

YES (NP)	116
NO (NP)	56

Race Statistics

Registered Voters:	391	Ballots Cast:	209	Blank Race:	37
Race Turnout Percentage:	53.45 %	Possible Votes	209	OverVoted Races:	0
Number Elected	1	Total Votes	172	UnderVoted Races:	0

COUNTY SALES TAX

YES (NP)	92
NO (NP)	106

Race Statistics

Registered Voters:	391	Ballots Cast:	209	Blank Race:	11
Race Turnout Percentage:	53.45 %	Possible Votes	209	OverVoted Races:	0
Number Elected	1	Total Votes	198	UnderVoted Races:	0



LEWISTOWN 5

CONST AMENDMENT

YES (NP)	78
NO (NP)	58

Race Statistics

Registered Voters:	312	Ballots Cast:	151	Blank Race:	15
Race Turnout Percentage:	48.40 %	Possible Votes	151	OverVoted Races:	0
Number Elected	1	Total Votes	136	UnderVoted Races:	0

US SENATOR

MARK KIRK (R)	82
ALEXI GIANNOULIAS (D)	47
LeALAN JONES (G)	12
MIKE LABNO (LIB)	8
Write-in (NP)	0

Race Statistics

Registered Voters:	316	Ballots Cast:	152	Blank Race:	3
Race Turnout Percentage:	48.10 %	Possible Votes	152	OverVoted Races:	0
Number Elected	1	Total Votes	149	UnderVoted Races:	0

US SENATOR - UNEX

MARK KIRK (R)	79
ALEXI GIANNOULIAS (D)	44
LeALAN JONES (G)	14
MIKE LABNO (LIB)	2
Write-in (NP)	0

Race Statistics

Registered Voters:	316	Ballots Cast:	152	Blank Race:	13
Race Turnout Percentage:	48.10%	Possible Votes	152	OverVoted Races:	0
Number Elected	1	Total Votes	139	UnderVoted Races:	0



LEWISTOWN 5

GOV/LT GOVERNOR

BRADY/PLUMMER (R)	86
QUINN/SIMON (D)	52
WHITNEY/CRAWFORD (G)	4
GREEN/RUTLEDGE (LIB)	3
COHEN/SWILLEY (IND)	6
Write-in (NP)	0

Race Statistics

Registered Voters:	312	Ballots Cast:	151	Blank Race:	0
Race Turnout Percentage:	48.40 %	Possible Votes	151	OverVoted Races:	0
Number Elected	1	Total Votes	151	UnderVoted Races:	0

ATTORNEY GENERAL

STEVE KIM (R)	43
LISA MADIGAN (D)	96
DAVID F. BLACK (G)	4
BILL MALAN (LIB)	4

Race Statistics

Registered Voters:	312	Ballots Cast:	151	Blank Race:	4
Race Turnout Percentage:	48.40 %	Possible Votes	151	OverVoted Races:	0
Number Elected	1	Total Votes	147	UnderVoted Races:	0

SECRETARY OF STATE

ROBERT ENRIQUEZ (R)	39
JESSE WHITE (D)	102
No Candidate (NP)	
JOSH HANSON (LIB)	6

Race Statistics

Registered Voters:	312	Ballots Cast:	151	Blank Race:	4
Race Turnout Percentage:	48.40 %	Possible Votes	151	OverVoted Races:	0
Number Elected	1	Total Votes	147	UnderVoted Races:	0



LEWISTOWN 5

COMPTROLLER

JUDY BAAR TOPINKA (R)	80
DAVID E. MILLER (D)	49
R. ERIKA SCHAFER (G)	9
JULIE FOX (LIB)	8

Race Statistics

Registered Voters:	312	Ballots Cast:	151	Blank Race:	5
Race Turnout Percentage:	48.40 %	Possible Votes	151	OverVoted Races:	0
Number Elected	1	Total Votes	146	UnderVoted Races:	0

TREASURER

DAN RUTHERFORD (R)	80
ROBIN KELLY (D)	53
SCOTT K. SUMMERS (G)	6
JAMES PAULY (LIB)	5

Race Statistics

Registered Voters:	312	Ballots Cast:	151	Blank Race:	7
Race Turnout Percentage:	48.40 %	Possible Votes	151	OverVoted Races:	0
Number Elected	1	Total Votes	144	UnderVoted Races:	0

17TH CONGRESS DIST

BOBBY SCHILLING (R)	71
PHIL HARE (D)	68
ROGER K. DAVIS (G)	10

Race Statistics

Registered Voters:	316	Ballots Cast:	152	Blank Race:	3
Race Turnout Percentage:	48.10 %	Possible Votes	152	OverVoted Races:	0
Number Elected	1	Total Votes	149	UnderVoted Races:	0

STATE SENATOR 46TH DIST

No Candidate (NP)

DAVID KOEHLER (D)	115
No Candidate (NP)	

Registered Voters:	312	Ballots Cast:	151	Blank Race:	36
Race Turnout Percentage:	48.40 %	Possible Votes	151	OverVoted Races:	0
Number Elected	1	Total Votes	115	UnderVoted Races:	0





LEWISTOWN 5

91ST REP DIST

MICHAEL D. UNES (R) 90
MICHAEL K. SMITH (D) 57
No Candidate (NP)

Race Statistics

Registered Voters:	312	Ballots Cast:	151	Blank Race:	4
Race Turnout Percentage:	48.40 %	Possible Votes	151	OverVoted Races:	0
Number Elected	1	Total Votes	147	UnderVoted Races:	0

COUNTY CLERK

No Candidate (NP)

JAMES NELSON (D) 120 No Candidate (NP)

Race Statistics

Registered Voters:	312	Ballots Cast:	151	Blank Race:	31
Race Turnout Percentage:	48.40 %	Possible Votes	151	OverVoted Races:	0
Number Elected	1	Total Votes	120	UnderVoted Races:	0

COUNTY TREASURER

No Candidate (NP)

VICTORIA HARPER (NP) 112

No Candidate (NP)

Race Statistics

Registered Voters:	312	Ballots Cast:	151	Blank Race:	39
Race Turnout Percentage:	48.40 %	Possible Votes	151	OverVoted Races:	0
Number Elected	1	Total Votes	112	UnderVoted Races:	0

COUNTY SHERIFF

No Candidate (NP)

JEFF STANDARD (D) 124 No Candidate (NP)

Registered Voters:	312	Ballots Cast:	151	Blank Race:	27
Race Turnout Percentage:	48.40 %	Possible Votes	151	OverVoted Races:	0
Number Elected	1	Total Votes	124	UnderVoted Races:	0





LEWISTOWN 5

REG SUPT (F/S)

No Candidate (NP)

DAVID A. DEMLER (D) 117 No Candidate (NP)

Race Statistics

Registered Voters:	312	Ballots Cast:	151	Blank Race:	34
Race Turnout Percentage:	48.40 %	Possible Votes	151	OverVoted Races:	0
Number Elected	1	Total Votes	117	UnderVoted Races:	0

COUNTY BOARD DIST 2

No Candidate (NP)

VICKI SUE HOKE (D)	84
BOB BUCHER (D)	85
GARRY HENSLEY (D)	72

No Candidate (NP)

Race Statistics

Registered Voters:	312	Ballots Cast:	151	Blank Race:	37
Race Turnout Percentage:	48.40 %	Possible Votes	453	OverVoted Races:	0
Number Elected	3	Total Votes	114	UnderVoted Races:	101

CIRCUIT COURT JUDGE

9	STEVEN R. BORDNER (R)	105
	JAMES H. HARRELL (D)	44
1	No Candidate (NP)	

Race Statistics

Registered Voters:	312	Ballots Cast:	151	Blank Race:	2
Race Turnout Percentage:	48.40 %	Possible Votes	151	OverVoted Races:	0
Number Elected	1	Total Votes	149	UnderVoted Races:	0

RETEN KILBRIDE

YES (NP)	89
NO (NP)	40

Registered Voters:	312	Ballots Cast:	151	Blank Race:	22
Race Turnout Percentage:	48.40 %	Possible Votes	151	OverVoted Races:	0
Number Elected	1	Total Votes	129	UnderVoted Races:	0





LEWISTOWN 5

RETEN McDADE

YES (NP)	86
NO (NP)	40

Race Statistics

Registered Voters:	312	Ballots Cast:	151	Blank Race:	25
Race Turnout Percentage:	48.40 %	Possible Votes	151	OverVoted Races:	0
Number Elected	1	Total Votes	126	UnderVoted Races:	0

RETEN STOVERINK

YES (NP)	78
NO (NP)	44

Race Statistics

Registered Voters:	312	Ballots Cast:	151	Blank Race:	29
Race Turnout Percentage:	48.40 %	Possible Votes	151	OverVoted Races:	0
Number Elected	1	Total Votes	122	UnderVoted Races:	0

COUNTY SALES TAX

YES (NP)	51
NO (NP)	95

Race Statistics

Registered Voters:	312	Ballots Cast:	151	Blank Race:	5
Race Turnout Percentage:	48.40 %	Possible Votes	151	OverVoted Races:	0
Number Elected	1	Total Votes	146	UnderVoted Races:	0



LEWISTOWN 6

CONST AMENDMENT

YES (NP)	131
NO (NP)	69

Race Statistics

Registered Voters:	430	Ballots Cast:	223	Blank Race:	23
Race Turnout Percentage:	51.86 %	Possible Votes	223	OverVoted Races:	0
Number Elected	1	Total Votes	200	UnderVoted Races:	0

US SENATOR

MARK KIRK (R)	99
ALEXI GIANNOULIAS (D)	99
LeALAN JONES (G)	16
MIKE LABNO (LIB)	4
Write-in (NP)	1

Race Statistics

Registered Voters:	439	Ballots Cast:	223	Blank Race:	4
Race Turnout Percentage:	50.80 %	Possible Votes	223	OverVoted Races:	0
Number Elected	1	Total Votes	219	UnderVoted Races:	0

US SENATOR - UNEX

MARK KIRK (R)	92
ALEXI GIANNOULIAS (D)	90
LeALAN JONES (G)	17
MIKE LABNO (LIB)	7
Write-in (NP)	1

Race Statistics

Registered Voters:	439	Ballots Cast:	223	Blank Race:	16
Race Turnout Percentage:	50.80 %	Possible Votes	223	OverVoted Races:	0
Number Elected	1	Total Votes	207	UnderVoted Races:	0



LEWISTOWN 6

GOV/LT GOVERNOR

BRADY/PLUMMER (R)	98
QUINN/SIMON (D)	101
WHITNEY/CRAWFORD (G)	10
GREEN/RUTLEDGE (LIB)	4
COHEN/SWILLEY (IND)	8
Write-in (NP)	0

Race Statistics

Registered Voters:	430	Ballots Cast:	223	Blank Race:	2
Race Turnout Percentage:	51.86 %	Possible Votes	223	OverVoted Races:	0
Number Elected	1	Total Votes	221	UnderVoted Races:	0

ATTORNEY GENERAL

STEVE KIM (R)	49
LISA MADIGAN (D)	159
DAVID F. BLACK (G)	3
BILL MALAN (LIB)	6

Race Statistics

Registered Voters:	430	Ballots Cast:	223	Blank Race:	5
Race Turnout Percentage:	51.86 %	Possible Votes	223	OverVoted Races:	1
Number Elected	1	Total Votes	218	UnderVoted Races:	0

SECRETARY OF STATE

ROBERT ENRIQUEZ (R)	41
JESSE WHITE (D)	170
No Candidate (NP)	
JOSH HANSON (LIB)	6

Race Statistics

Registered Voters:	430	Ballots Cast:	223	Blank Race:	6
Race Turnout Percentage:	51.86 %	Possible Votes	223	OverVoted Races:	0
Number Elected	1	Total Votes	217	UnderVoted Races:	0



LEWISTOWN 6

COMPTROLLER

JUDY BAAR TOPINKA (R)	104
DAVID E. MILLER (D)	92
R. ERIKA SCHAFER (G)	4
JULIE FOX (LIB)	11

Race Statistics

Registered Voters:	430	Ballots Cast:	223	Blank Race:	12
Race Turnout Percentage:	51.86 %	Possible Votes	223	OverVoted Races:	0
Number Elected	1	Total Votes	211	UnderVoted Races:	0

TREASURER

DAN RUTHERFORD (R)	101
ROBIN KELLY (D)	102
SCOTT K. SUMMERS (G)	5
JAMES PAULY (LIB)	4

Race Statistics

Registered Voters:	430	Ballots Cast:	223	Blank Race:	11
Race Turnout Percentage:	51.86 %	Possible Votes	223	OverVoted Races:	0
Number Elected	1	Total Votes	212	UnderVoted Races:	0

17TH CONGRESS DIST

BOBBY SCHILLING (R)	72
PHIL HARE (D)	133
ROGER K. DAVIS (G)	13

Race Statistics

Registered Voters:	439	Ballots Cast:	223	Blank Race:	5
Race Turnout Percentage:	50.80 %	Possible Votes	223	OverVoted Races:	0
Number Elected	1	Total Votes	218	UnderVoted Races:	0

STATE SENATOR 46TH DIST

No Candidate (NP)

DAVID KOEHLER (D)	183
No Candidate (NP)	

Registered Voters:	430	Ballots Cast:	223	Blank Race:	40
Race Turnout Percentage:	51.86 %	Possible Votes	223	OverVoted Races:	0
Number Elected	1	Total Votes	183	UnderVoted Races:	0





LEWISTOWN 6

91ST REP DIST

MICHAEL D. UNES (R) 99
MICHAEL K. SMITH (D) 119
No Candidate (NP)

Race Statistics

Registered Voters:	430	Ballots Cast:	223	Blank Race:	5
Race Turnout Percentage:	51.86 %	Possible Votes	223	OverVoted Races:	0
Number Elected	1	Total Votes	218	UnderVoted Races:	0

COUNTY CLERK

No Candidate (NP)

JAMES NELSON (D) 190 No Candidate (NP)

Race Statistics

Registered Voters:	430	Ballots Cast:	223	Blank Race:	33
Race Turnout Percentage:	51.86 %	Possible Votes	223	OverVoted Races:	0
Number Elected	1	Total Votes	190	UnderVoted Races:	0

COUNTY TREASURER

No Candidate (NP)

VICTORIA HARPER (NP) 184
No Candidate (NP)

Race Statistics

Registered Voters:	430	Ballots Cast:	223	Blank Race:	39
Race Turnout Percentage:	51.86 %	Possible Votes	223	OverVoted Races:	0
Number Elected	1	Total Votes	184	UnderVoted Races:	0

COUNTY SHERIFF

No Candidate (NP)

JEFF STANDARD (D) 200 No Candidate (NP)

Registered Voters:	430	Ballots Cast:	223	Blank Race:	23
Race Turnout Percentage:	51.86 %	Possible Votes	223	OverVoted Races:	0
Number Elected	1	Total Votes	200	UnderVoted Races:	0





LEWISTOWN 6

REG SUPT (F/S)

No Candidate (NP)

DAVID A. DEMLER (D) 187

No Candidate (NP)

Race Statistics

Registered Voters:	430	Ballots Cast:	223	Blank Race:	36
Race Turnout Percentage:	51.86 %	Possible Votes	223	OverVoted Races:	0
Number Elected	1	Total Votes	187	UnderVoted Races:	0

COUNTY BOARD DIST 2

No Candidate (NP)

VICKI SUE HOKE (D)	136
BOB BUCHER (D)	136
GARRY HENSLEY (D)	114

No Candidate (NP)

Race Statistics

Registered Voters:	430	Ballots Cast:	223	Blank Race:	37
Race Turnout Percentage:	51.86 %	Possible Votes	669	OverVoted Races:	0
Number Elected	3	Total Votes	186	UnderVoted Races:	172

CIRCUIT COURT JUDGE

STEVEN R. BORDNER (R)	136
JAMES H. HARRELL (D)	80
No Candidate (NP)	

,

Race Statistics

Registered Voters:	430	Ballots Cast:	223	Blank Race:	6
Race Turnout Percentage:	51.86 %	Possible Votes	223	OverVoted Races:	1
Number Elected	1	Total Votes	217	UnderVoted Races:	0

RETEN KILBRIDE

YES (NP)	142
NO (NP)	56

Registered Voters:	430	Ballots Cast:	223	Blank Race:	24
Race Turnout Percentage:	51.86 %	Possible Votes	223	OverVoted Races:	1
Number Elected	1	Total Votes	199	UnderVoted Races:	0





LEWISTOWN 6

RETEN McDADE

YES (NP)	136
NO (NP)	55

Race Statistics

Registered Voters:	430	Ballots Cast:	223	Blank Race:	32
Race Turnout Percentage:	51.86 %	Possible Votes	223	OverVoted Races:	0
Number Elected	1	Total Votes	191	UnderVoted Races:	0

RETEN STOVERINK

YES (NP)	139
NO (NP)	46

Race Statistics

Registered Voters:	430	Ballots Cast:	223	Blank Race:	38
Race Turnout Percentage:	51.86 %	Possible Votes	223	OverVoted Races:	0
Number Elected	1	Total Votes	185	UnderVoted Races:	0

COUNTY SALES TAX

YES (NP)	102
NO (NP)	106

Race Statistics

Registered Voters:	430	Ballots Cast:	223	Blank Race:	15
Race Turnout Percentage:	51.86 %	Possible Votes	223	OverVoted Races:	0
Number Elected	1	Total Votes	208	UnderVoted Races:	0



LIVERPOOL

CONST AMENDMENT

YES (NP)	128
NO (NP)	96

Race Statistics

Registered Voters:	487	Ballots Cast:	256	Blank Race:	31
Race Turnout Percentage:	52.57 %	Possible Votes	256	OverVoted Races:	1
Number Elected	1	Total Votes	225	UnderVoted Races:	0

US SENATOR

MARK KIRK (R)	135
ALEXI GIANNOULIAS (D)	85
LeALAN JONES (G)	18
MIKE LABNO (LIB)	8
Write-in (NP)	0

Race Statistics

Registered Voters:	495	Ballots Cast:	256	Blank Race:	10
Race Turnout Percentage:	51.72 %	Possible Votes	256	OverVoted Races:	0
Number Elected	1	Total Votes	246	UnderVoted Races:	0

US SENATOR - UNEX

MARK KIRK (R)	127
ALEXI GIANNOULIAS (D)	79
LeALAN JONES (G)	18
MIKE LABNO (LIB)	8
Write-in (NP)	0

Race Statistics

Registered Voters:	495	Ballots Cast:	256	Blank Race:	24
Race Turnout Percentage:	51.72%	Possible Votes	256	OverVoted Races:	0
Number Elected	1	Total Votes	232	UnderVoted Races:	0



LIVERPOOL

GOV/LT GOVERNOR

BRADY/PLUMMER (R)	133
QUINN/SIMON (D)	82
WHITNEY/CRAWFORD (G)	14
GREEN/RUTLEDGE (LIB)	4
COHEN/SWILLEY (IND)	21
Write-in (NP)	0

Race Statistics

Registered Voters:	487	Ballots Cast:	256	Blank Race:	2
Race Turnout Percentage:	52.57 %	Possible Votes	256	OverVoted Races:	0
Number Elected	1	Total Votes	254	UnderVoted Races:	0

ATTORNEY GENERAL

STEVE KIM (R)	86
LISA MADIGAN (D)	155
DAVID F. BLACK (G)	7
BILL MALAN (LIB)	4

Race Statistics

Registered Voters:	487	Ballots Cast:	256	Blank Race:	4
Race Turnout Percentage:	52.57 %	Possible Votes	256	OverVoted Races:	0
Number Elected	1	Total Votes	252	UnderVoted Races:	0

SECRETARY OF STATE

ROBERT ENRIQUEZ (R)	69
JESSE WHITE (D)	173
No Candidate (NP)	
JOSH HANSON (LIB)	10

Race Statistics

Registered Voters:	487	Ballots Cast:	256	Blank Race:	4
Race Turnout Percentage:	52.57 %	Possible Votes	256	OverVoted Races:	0
Number Elected	1	Total Votes	252	UnderVoted Races:	0



LIVERPOOL

COMPTROLLER

JUDY BAAR TOPINKA (R)	148
DAVID E. MILLER (D)	79
R. ERIKA SCHAFER (G)	9
JULIE FOX (LIB)	10

Race Statistics

Registered Voters:	487	Ballots Cast:	256	Blank Race:	10
Race Turnout Percentage:	52.57 %	Possible Votes	256	OverVoted Races:	0
Number Elected	1	Total Votes	246	UnderVoted Races:	0

TREASURER

DAN RUTHERFORD (R)	144
ROBIN KELLY (D)	78
SCOTT K. SUMMERS (G)	16
JAMES PAULY (LIB)	7

Race Statistics

Registered Voters:	487	Ballots Cast:	256	Blank Race:	11
Race Turnout Percentage:	52.57 %	Possible Votes	256	OverVoted Races:	0
Number Elected	1	Total Votes	245	UnderVoted Races:	0

17TH CONGRESS DIST

BOBBY SCHILLING (R)	134
PHIL HARE (D)	104
ROGER K. DAVIS (G)	16

Race Statistics

Registered Voters:	495	Ballots Cast:	256	Blank Race:	2
Race Turnout Percentage:	51.72%	Possible Votes	256	OverVoted Races:	0
Number Elected	1	Total Votes	254	UnderVoted Races:	0

STATE SENATOR 46TH DIST

No Candidate (NP)

DAVID KOEHLER (D)	170
No Candidate (NP)	

Race Statistics

Registered Voters:	487	Ballots Cast:	256	Blank Race:	86
Race Turnout Percentage:	52.57 %	Possible Votes	256	OverVoted Races:	0
Number Elected	1	Total Votes	170	UnderVoted Races:	0



LIVERPOOL

91ST REP DIST

MICHAEL D. UNES (R) 140
MICHAEL K. SMITH (D) 109
No Candidate (NP)

Race Statistics

Registered Voters:	487	Ballots Cast:	256	Blank Race:	7
Race Turnout Percentage:	52.57 %	Possible Votes	256	OverVoted Races:	0
Number Elected	1	Total Votes	249	UnderVoted Races:	0

COUNTY CLERK

No Candidate (NP)

JAMES NELSON (D) 183 No Candidate (NP)

Race Statistics

Registered Voters:	487	Ballots Cast:	256	Blank Race:	73
Race Turnout Percentage:	52.57 %	Possible Votes	256	OverVoted Races:	0
Number Elected	1	Total Votes	183	UnderVoted Races:	0

COUNTY TREASURER

No Candidate (NP)

VICTORIA HARPER (NP) 183 No Candidate (NP)

Race Statistics

Registered Voters:	487	Ballots Cast:	256	Blank Race:	73
Race Turnout Percentage:	52.57 %	Possible Votes	256	OverVoted Races:	0
Number Elected	1	Total Votes	183	UnderVoted Races:	0

COUNTY SHERIFF

No Candidate (NP)

JEFF STANDARD (D) 201 No Candidate (NP)

Registered Voters:	487	Ballots Cast:	256	Blank Race:	55
Race Turnout Percentage:	52.57 %	Possible Votes	256	OverVoted Races:	0
Number Flected	1	Total Votes	201	UnderVoted Races:	0





LIVERPOOL

REG SUPT (F/S)

No Candidate (NP)

DAVID A. DEMLER (D) 175 No Candidate (NP)

Race Statistics

Registered Voters:	487	Ballots Cast:	256	Blank Race:	81
Race Turnout Percentage:	52.57 %	Possible Votes	256	OverVoted Races:	0
Number Elected	1	Total Votes	175	UnderVoted Races:	0

COUNTY BOARD DIST 2

No Candidate (NP)

VICKI SUE HOKE (D)	123
BOB BUCHER (D)	131
GARRY HENSLEY (D)	119

No Candidate (NP)

Race Statistics

Registered Voters:	487	Ballots Cast:	256	Blank Race:	75
Race Turnout Percentage:	52.57 %	Possible Votes	768	OverVoted Races:	0
Number Elected	3	Total Votes	181	UnderVoted Races:	170

CIRCUIT COURT JUDGE

STEVEN R. BORDNER (R)	150
JAMES H. HARRELL (D)	90
No Candidate (NP)	

Race Statistics

Registered Voters:	487	Ballots Cast:	256	Blank Race:	16
Race Turnout Percentage:	52.57 %	Possible Votes	256	OverVoted Races:	0
Number Elected	1	Total Votes	240	UnderVoted Races:	0

RETEN KILBRIDE

YES (NP)	154
NO (NP)	75

Registered Voters:	487	Ballots Cast:	256	Blank Race:	27
Race Turnout Percentage:	52.57 %	Possible Votes	256	OverVoted Races:	0
Number Elected	1	Total Votes	229	UnderVoted Races:	0





LIVERPOOL

RETEN McDADE

YES (NP)	139
NO (NP)	68

Race Statistics

Registered Voters:	487	Ballots Cast:	256	Blank Race:	49
Race Turnout Percentage:	52.57 %	Possible Votes	256	OverVoted Races:	0
Number Elected	1	Total Votes	207	UnderVoted Races:	0

RETEN STOVERINK

YES (NP)	139
NO (NP)	63

Race Statistics

Registered Voters:	487	Ballots Cast:	256	Blank Race:	54
Race Turnout Percentage:	52.57 %	Possible Votes	256	OverVoted Races:	0
Number Elected	1	Total Votes	202	UnderVoted Races:	0

COUNTY SALES TAX

YES (NP)	91
NO (NP)	143

Race Statistics

Registered Voters:	487	Ballots Cast:	256	Blank Race:	22
Race Turnout Percentage:	52.57 %	Possible Votes	256	OverVoted Races:	0
Number Elected	1	Total Votes	234	UnderVoted Races:	0



ORION

CONST AMENDMENT

YES (NP)	277
NO (NP)	179

Race Statistics

Registered Voters:	909	Ballots Cast:	514	Blank Race:	57
Race Turnout Percentage:	56.55 %	Possible Votes	514	OverVoted Races:	1
Number Elected	1	Total Votes	457	UnderVoted Races:	0

US SENATOR

MARK KIRK (R)	230
ALEXI GIANNOULIAS (D)	211
LeALAN JONES (G)	40
MIKE LABNO (LIB)	13
Write-in (NP)	0

Race Statistics

Registered Voters:	921	Ballots Cast:	515	Blank Race:	20
Race Turnout Percentage:	55.92 %	Possible Votes	515	OverVoted Races:	1
Number Elected	1	Total Votes	495	UnderVoted Races:	0

US SENATOR - UNEX

MARK KIRK (R)	215
ALEXI GIANNOULIAS (D)	200
LeALAN JONES (G)	40
MIKE LABNO (LIB)	14
Write-in (NP)	2

Race Statistics

Registered Voters:	921	Ballots Cast:	515	Blank Race:	44
Race Turnout Percentage:	55.92%	Possible Votes	515	OverVoted Races:	0
Number Elected	1	Total Votes	471	UnderVoted Races:	0



277 ORION

ORION

GOV/LT GOVERNOR

BRADY/PLUMMER (R)	235
QUINN/SIMON (D)	219
WHITNEY/CRAWFORD (G)	20
GREEN/RUTLEDGE (LIB)	2
COHEN/SWILLEY (IND)	30
Write-in (NP)	0

Race Statistics

Registered Voters:	909	Ballots Cast:	514	Blank Race:	8
Race Turnout Percentage:	56.55 %	Possible Votes	514	OverVoted Races:	0
Number Elected	1	Total Votes	506	UnderVoted Races:	0

ATTORNEY GENERAL

STEVE KIM (R)	137
LISA MADIGAN (D)	348
DAVID F. BLACK (G)	12
BILL MALAN (LIB)	5

Race Statistics

Registered Voters:	909	Ballots Cast:	514	Blank Race:	12
Race Turnout Percentage:	56.55 %	Possible Votes	514	OverVoted Races:	0
Number Elected	1	Total Votes	502	UnderVoted Races:	0

SECRETARY OF STATE

ROBERT ENRIQUEZ (R)	116
JESSE WHITE (D)	380
No Candidate (NP)	
JOSH HANSON (LIB)	11

Race Statistics

Registered Voters:	909	Ballots Cast:	514	Blank Race:	7
Race Turnout Percentage:	56.55 %	Possible Votes	514	OverVoted Races:	0
Number Elected	1	Total Votes	507	UnderVoted Races:	0



278 ORION

ORION

COMPTROLLER

JUDY BAAR TOPINKA (R)	237
DAVID E. MILLER (D)	218
R. ERIKA SCHAFER (G)	21
JULIE FOX (LIB)	12

Race Statistics

Registered Voters:	909	Ballots Cast:	514	Blank Race:	25
Race Turnout Percentage:	56.55 %	Possible Votes	514	OverVoted Races:	1
Number Elected	1	Total Votes	489	UnderVoted Races:	0

TREASURER

DAN RUTHERFORD (R)	238
ROBIN KELLY (D)	223
SCOTT K. SUMMERS (G)	24
JAMES PAULY (LIB)	5

Race Statistics

Registered Voters:	909	Ballots Cast:	514	Blank Race:	24
Race Turnout Percentage:	56.55 %	Possible Votes	514	OverVoted Races:	0
Number Elected	1	Total Votes	490	UnderVoted Races:	0

17TH CONGRESS DIST

BOBBY SCHILLING (R)	194
PHIL HARE (D)	294
ROGER K. DAVIS (G)	18

Race Statistics

Registered Voters:	921	Ballots Cast:	515	Blank Race:	8
Race Turnout Percentage:	55.92 %	Possible Votes	515	OverVoted Races:	1
Number Elected	1	Total Votes	507	UnderVoted Races:	0

STATE SENATOR 46TH DIST

No Candidate (NP)

DAVID KOEHLER (D)	423
No Candidate (NP)	

Registered Voters:	909	Ballots Cast:	514	Blank Race:	91
Race Turnout Percentage:	56.55 %	Possible Votes	514	OverVoted Races:	0
Number Elected	1	Total Votes	423	UnderVoted Races:	0





ORION

91ST REP DIST

 MICHAEL D. UNES (R)
 215

 MICHAEL K. SMITH (D)
 288

No Candidate (NP)

Race Statistics

Registered Voters:	909	Ballots Cast:	514	Blank Race:	10
Race Turnout Percentage:	56.55 %	Possible Votes	514	OverVoted Races:	1
Number Elected	1	Total Votes	504	UnderVoted Races:	0

COUNTY CLERK

No Candidate (NP)

JAMES NELSON (D) 427 No Candidate (NP)

Race Statistics

Registered Voters:	909	Ballots Cast:	514	Blank Race:	87
Race Turnout Percentage:	56.55 %	Possible Votes	514	OverVoted Races:	0
Number Elected	1	Total Votes	427	UnderVoted Races:	0

COUNTY TREASURER

No Candidate (NP)

VICTORIA HARPER (NP) 416

No Candidate (NP)

Race Statistics

Registered Voters:	909	Ballots Cast:	514	Blank Race:	98
Race Turnout Percentage:	56.55 %	Possible Votes	514	OverVoted Races:	0
Number Elected	1	Total Votes	416	UnderVoted Races:	0

COUNTY SHERIFF

No Candidate (NP)

JEFF STANDARD (D) 437 No Candidate (NP)

Registered Voters:	909	Ballots Cast:	514	Blank Race:	77
Race Turnout Percentage:	56.55 %	Possible Votes	514	OverVoted Races:	0
Number Elected	1	Total Votes	437	UnderVoted Races:	0





ORION

REG SUPT (F/S)

No Candidate (NP)

DAVID A. DEMLER (D) 401

No Candidate (NP)

Race Statistics

Registered Voters:	866	Ballots Cast:	496	Blank Race:	95
Race Turnout Percentage:	57.27 %	Possible Votes	496	OverVoted Races:	0
Number Elected	1	Total Votes	401	UnderVoted Races:	0

REG SUPT (PER)

No Candidate (NP)

GERALD BROOKHART (D) 10

No Candidate (NP)

Race Statistics

Registered Voters:	43	Ballots Cast:	18	Blank Race:	8
Race Turnout Percentage:	41.86 %	Possible Votes	18	OverVoted Races:	0
Number Elected	1	Total Votes	10	UnderVoted Races:	0

COUNTY BOARD DIST 3

No Candidate (NP)

` ,	
STEVE CONKLIN (D)	320
JOHN E. TAYLOR (D)	307
NEIL WILLIAMS (D)	263
LARRY G. TAFF (D)	254
No Candidate (NP)	

Race Statistics

Registered Voters:	909	Ballots Cast:	514	Blank Race:	76
Race Turnout Percentage:	56.55 %	Possible Votes	2,056	OverVoted Races:	0
Number Elected	4	Total Votes	438	UnderVoted Races:	608

CIRCUIT COURT JUDGE

STEVEN R. BORDNER (R)	264
JAMES H. HARRELL (D)	227
No Condidate (ND)	

No Candidate (NP)

Registered Voters:	909	Ballots Cast:	514	Blank Race:	23
Race Turnout Percentage:	56.55 %	Possible Votes	514	OverVoted Races:	0
Number Elected	1	Total Votes	491	UnderVoted Races:	0





ORION

RETEN KILBRIDE

YES (NP)	320
NO (NP)	156

Race Statistics

Registered Voters:	909	Ballots Cast:	514	Blank Race:	38
Race Turnout Percentage:	56.55 %	Possible Votes	514	OverVoted Races:	0
Number Elected	1	Total Votes	476	UnderVoted Races:	0

RETEN McDADE

YES (NP)	318
NO (NP)	143

Race Statistics

Registered Voters:	909	Ballots Cast:	514	Blank Race:	52
Race Turnout Percentage:	56.55 %	Possible Votes	514	OverVoted Races:	1
Number Elected	1	Total Votes	462	UnderVoted Races:	0

RETEN STOVERINK

YES (NP)	306
NO (NP)	143

Race Statistics

Registered Voters:	909	Ballots Cast:	514	Blank Race:	65
Race Turnout Percentage:	56.55 %	Possible Votes	514	OverVoted Races:	0
Number Elected	1	Total Votes	449	UnderVoted Races:	0

COUNTY SALES TAX

YES (NP)	216
NO (NP)	269

Race Statistics

Registered Voters:	909	Ballots Cast:	514	Blank Race:	29
Race Turnout Percentage:	56.55 %	Possible Votes	514	OverVoted Races:	0
Number Elected	1	Total Votes	485	UnderVoted Races:	0



282 ORION

PLEASANT

CONST AMENDMENT

YES (NP)	153
NO (NP)	106

Race Statistics

Registered Voters:	568	Ballots Cast:	289	Blank Race:	30
Race Turnout Percentage:	50.88 %	Possible Votes	289	OverVoted Races:	0
Number Elected	1	Total Votes	259	UnderVoted Races:	0

US SENATOR

MARK KIRK (R)	148
ALEXI GIANNOULIAS (D)	102
LeALAN JONES (G)	24
MIKE LABNO (LIB)	6
Write-in (NP)	0

Race Statistics

Registered Voters:	586	Ballots Cast:	289	Blank Race:	9
Race Turnout Percentage:	49.32 %	Possible Votes	289	OverVoted Races:	0
Number Elected	1	Total Votes	280	UnderVoted Races:	0

US SENATOR - UNEX

MARK KIRK (R)	135
ALEXI GIANNOULIAS (D)	99
LeALAN JONES (G)	23
MIKE LABNO (LIB)	13
Write-in (NP)	0

Race Statistics

Registered Voters:	586	Ballots Cast:	289	Blank Race:	19
Race Turnout Percentage:	49.32 %	Possible Votes	289	OverVoted Races:	0
Number Elected	1	Total Votes	270	UnderVoted Races:	0



283 PLEASANT

PLEASANT

GOV/LT GOVERNOR

BRADY/PLUMMER (R)	154
QUINN/SIMON (D)	102
WHITNEY/CRAWFORD (G)	10
GREEN/RUTLEDGE (LIB)	6
COHEN/SWILLEY (IND)	11
Write-in (NP)	0

Race Statistics

Registered Voters:	568	Ballots Cast:	289	Blank Race:	6
Race Turnout Percentage:	50.88 %	Possible Votes	289	OverVoted Races:	0
Number Elected	1	Total Votes	283	UnderVoted Races:	0

ATTORNEY GENERAL

STEVE KIM (R)	74
LISA MADIGAN (D)	202
DAVID F. BLACK (G)	6
BILL MALAN (LIB)	3

Race Statistics

Registered Voters:	568	Ballots Cast:	289	Blank Race:	4
Race Turnout Percentage:	50.88 %	Possible Votes	289	OverVoted Races:	0
Number Elected	1	Total Votes	285	UnderVoted Races:	0

SECRETARY OF STATE

ROBERT ENRIQUEZ (R)	69
JESSE WHITE (D)	207
No Candidate (NP)	
JOSH HANSON (LIB)	10

Race Statistics

Registered Voters:	568	Ballots Cast:	289	Blank Race:	3
Race Turnout Percentage:	50.88 %	Possible Votes	289	OverVoted Races:	0
Number Elected	1	Total Votes	286	UnderVoted Races:	0



284 PLEASANT

PLEASANT

COMPTROLLER

JUDY BAAR TOPINKA (R)	153
DAVID E. MILLER (D)	109
R. ERIKA SCHAFER (G)	6
JULIE FOX (LIB)	10

Race Statistics

Registered Voters:	568	Ballots Cast:	289	Blank Race:	11
Race Turnout Percentage:	50.88 %	Possible Votes	289	OverVoted Races:	0
Number Elected	1	Total Votes	278	UnderVoted Races:	0

TREASURER

DAN RUTHERFORD (R)	156
ROBIN KELLY (D)	111
SCOTT K. SUMMERS (G)	6
JAMES PAULY (LIB)	5

Race Statistics

Registered Voters:	568	Ballots Cast:	289	Blank Race:	11
Race Turnout Percentage:	50.88 %	Possible Votes	289	OverVoted Races:	0
Number Elected	1	Total Votes	278	UnderVoted Races:	0

17TH CONGRESS DIST

BOBBY SCHILLING (R)	127
PHIL HARE (D)	140
ROGER K. DAVIS (G)	13

Race Statistics

Registered Voters:	586	Ballots Cast:	289	Blank Race:	9
Race Turnout Percentage:	49.32 %	Possible Votes	289	OverVoted Races:	0
Number Elected	1	Total Votes	280	UnderVoted Races:	0

94TH REP DIST

RIC	CH MYERS (R)	195
EA	RL W. GODT II (D)	87
No	Candidate (NP)	

Registered Voters:	568	Ballots Cast:	289	Blank Race:	7
Race Turnout Percentage:	50.88 %	Possible Votes	289	OverVoted Races:	0
Number Elected	1	Total Votes	282	UnderVoted Races:	0





PLEASANT

COUNTY CLERK

No Candidate (NP)

JAMES NELSON (D) 232 No Candidate (NP)

Race Statistics

Registered Voters: 568 Ballots Cast: 289 Blank Race: 57 Race Turnout Percentage: 50.88% Possible Votes 289 OverVoted Races: 0 Number Elected **Total Votes** 232 UnderVoted Races: 0 1

COUNTY TREASURER

No Candidate (NP)

VICTORIA HARPER (NP) 239 No Candidate (NP)

Race Statistics

Registered Voters: 568 Ballots Cast: 289 Blank Race: 50 Race Turnout Percentage: 50.88% Possible Votes 289 OverVoted Races: 0 Number Elected **Total Votes** 239 UnderVoted Races: 0

COUNTY SHERIFF

No Candidate (NP)

JEFF STANDARD (D) 231

No Candidate (NP)

Race Statistics

568 289 58 Registered Voters: Ballots Cast: Blank Race: Race Turnout Percentage: 50.88% Possible Votes 289 OverVoted Races: 0 Number Elected **Total Votes** 231 UnderVoted Races: 0 1

REG SUPT (F/S)

No Candidate (NP)

DAVID A. DEMLER (D) 228 No Candidate (NP)

Race Statistics

568 289 61 Registered Voters: Ballots Cast: Blank Race: 50.88% 289 0 Race Turnout Percentage: Possible Votes OverVoted Races: 228 Number Elected 1 **Total Votes** UnderVoted Races: 0





PLEASANT

COUNTY BOARD DIST 2

No Candidate (NP)

VICKI SUE HOKE (D)	188
BOB BUCHER (D)	148
GARRY HENSLEY (D)	157

No Candidate (NP)

Race Statistics

Registered Voters:	568	Ballots Cast:	289	Blank Race:	45
Race Turnout Percentage:	50.88 %	Possible Votes	867	OverVoted Races:	0
Number Elected	3	Total Votes	244	UnderVoted Races:	239

CIRCUIT COURT JUDGE

STEVEN R. BORDNER (R)	176
JAMES H. HARRELL (D)	99
No Candidate (NP)	

Race Statistics

Registered Voters:	568	Ballots Cast:	289	Blank Race:	14
Race Turnout Percentage:	50.88 %	Possible Votes	289	OverVoted Races:	0
Number Elected	1	Total Votes	275	UnderVoted Races:	0

RETEN KILBRIDE

YES (NP)	186
NO (NP)	78

Race Statistics

Registered Voters:	568	Ballots Cast:	289	Blank Race:	25
Race Turnout Percentage:	50.88 %	Possible Votes	289	OverVoted Races:	0
Number Elected	1	Total Votes	264	UnderVoted Races:	0

RETEN McDADE

YES (NP)	186
NO (NP)	66

Registered Voters:	568	Ballots Cast:	289	Blank Race:	37
Race Turnout Percentage:	50.88 %	Possible Votes	289	OverVoted Races:	0
Number Elected	1	Total Votes	252	UnderVoted Races:	0





PLEASANT

RETEN STOVERINK

YES (NP)	176
NO (NP)	68

Race Statistics

Registered Voters:	568	Ballots Cast:	289	Blank Race:	45
Race Turnout Percentage:	50.88 %	Possible Votes	289	OverVoted Races:	0
Number Elected	1	Total Votes	244	UnderVoted Races:	0

COUNTY SALES TAX

YES (NP)	131
NO (NP)	139

Race Statistics

Registered Voters:	568	Ballots Cast:	289	Blank Race:	19
Race Turnout Percentage:	50.88 %	Possible Votes	289	OverVoted Races:	0
Number Elected	1	Total Votes	270	UnderVoted Races:	0



288 PLEASANT

PUTMAN 1

CONST AMENDMENT

YES (NP)	248
NO (NP)	116

Race Statistics

Registered Voters:	880	Ballots Cast:	398	Blank Race:	34
Race Turnout Percentage:	45.23 %	Possible Votes	398	OverVoted Races:	0
Number Elected	1	Total Votes	364	UnderVoted Races:	0

US SENATOR

MARK KIRK (R)	195
ALEXI GIANNOULIAS (D)	157
LeALAN JONES (G)	26
MIKE LABNO (LIB)	11
Write-in (NP)	1

Race Statistics

Registered Voters:	910	Ballots Cast:	398	Blank Race:	8
Race Turnout Percentage:	43.74 %	Possible Votes	398	OverVoted Races:	0
Number Elected	1	Total Votes	390	UnderVoted Races:	0

US SENATOR - UNEX

MARK KIRK (R)	183
ALEXI GIANNOULIAS (D)	150
LeALAN JONES (G)	28
MIKE LABNO (LIB)	10
Write-in (NP)	1

Race Statistics

Registered Voters:	910	Ballots Cast:	398	Blank Race:	25
Race Turnout Percentage:	43.74 %	Possible Votes	398	OverVoted Races:	1
Number Elected	1	Total Votes	373	UnderVoted Races:	0



289 PUTMAN 1

PUTMAN 1

GOV/LT GOVERNOR

BRADY/PLUMMER (R)	194
QUINN/SIMON (D)	165
WHITNEY/CRAWFORD (G)	17
GREEN/RUTLEDGE (LIB)	2
COHEN/SWILLEY (IND)	13
Write-in (NP)	1

Race Statistics

Registered Voters:	880	Ballots Cast:	398	Blank Race:	5
Race Turnout Percentage:	45.23 %	Possible Votes	398	OverVoted Races:	1
Number Elected	1	Total Votes	393	UnderVoted Races:	0

ATTORNEY GENERAL

STEVE KIM (R)	107
LISA MADIGAN (D)	269
DAVID F. BLACK (G)	9
BILL MALAN (LIB)	5

Race Statistics

Registered Voters:	880	Ballots Cast:	398	Blank Race:	8
Race Turnout Percentage:	45.23 %	Possible Votes	398	OverVoted Races:	0
Number Elected	1	Total Votes	390	UnderVoted Races:	0

SECRETARY OF STATE

ROBERT ENRIQUEZ (R)	103
JESSE WHITE (D)	274
No Candidate (NP)	
JOSH HANSON (LIB)	14

Registered Voters:	880	Ballots Cast:	398	Blank Race:	7
Race Turnout Percentage:	45.23 %	Possible Votes	398	OverVoted Races:	0
Number Elected	1	Total Votes	391	UnderVoted Races:	0



PUTMAN 1

COMPTROLLER

JUDY BAAR TOPINKA (R)	201
DAVID E. MILLER (D)	153
R. ERIKA SCHAFER (G)	12
JULIE FOX (LIB)	21

Race Statistics

Registered Voters:	880	Ballots Cast:	398	Blank Race:	11
Race Turnout Percentage:	45.23 %	Possible Votes	398	OverVoted Races:	0
Number Elected	1	Total Votes	387	UnderVoted Races:	0

TREASURER

DAN RUTHERFORD (R)	214
ROBIN KELLY (D)	148
SCOTT K. SUMMERS (G)	17
JAMES PAULY (LIB)	8

Race Statistics

Registered Voters:	880	Ballots Cast:	398	Blank Race:	11
Race Turnout Percentage:	45.23 %	Possible Votes	398	OverVoted Races:	0
Number Elected	1	Total Votes	387	UnderVoted Races:	0

17TH CONGRESS DIST

BOBBY SCHILLING (R)	164
PHIL HARE (D)	206
ROGER K. DAVIS (G)	20

Race Statistics

Registered Voters:	910	Ballots Cast:	398	Blank Race:	8
Race Turnout Percentage:	43.74 %	Possible Votes	398	OverVoted Races:	0
Number Elected	1	Total Votes	390	UnderVoted Races:	0

STATE SENATOR 46TH DIST

No Candidate (NP)

DAVID KOEHLER (D)	322
No Candidate (NP)	

Registered Voters:	880	Ballots Cast:	398	Blank Race:	76
Race Turnout Percentage:	45.23 %	Possible Votes	398	OverVoted Races:	0
Number Elected	1	Total Votes	322	UnderVoted Races:	0





PUTMAN 1

91ST REP DIST

 MICHAEL D. UNES (R)
 210

 MICHAEL K. SMITH (D)
 181

No Candidate (NP)

Race Statistics

Registered Voters:	880	Ballots Cast:	398	Blank Race:	7
Race Turnout Percentage:	45.23 %	Possible Votes	398	OverVoted Races:	0
Number Elected	1	Total Votes	391	UnderVoted Races:	0

COUNTY CLERK

No Candidate (NP)

JAMES NELSON (D) 336 No Candidate (NP)

Race Statistics

Registered Voters:	880	Ballots Cast:	398	Blank Race:	62
Race Turnout Percentage:	45.23 %	Possible Votes	398	OverVoted Races:	0
Number Elected	1	Total Votes	336	UnderVoted Races:	0

COUNTY TREASURER

No Candidate (NP)

VICTORIA HARPER (NP) 325 No Candidate (NP)

Race Statistics


Registered Voters:	880	Ballots Cast:	398	Blank Race:	73
Race Turnout Percentage:	45.23 %	Possible Votes	398	OverVoted Races:	0
Number Elected	1	Total Votes	325	UnderVoted Races:	0

COUNTY SHERIFF

No Candidate (NP)

JEFF STANDARD (D) 339 No Candidate (NP)

Registered Voters:	880	Ballots Cast:	398	Blank Race:	59
Race Turnout Percentage:	45.23 %	Possible Votes	398	OverVoted Races:	0
Number Elected	1	Total Votes	339	UnderVoted Races:	0





PUTMAN 1

REG SUPT (F/S)

No Candidate (NP)

DAVID A. DEMLER (D) 344

No Candidate (NP)

Race Statistics

Registered Voters:	880	Ballots Cast:	398	Blank Race:	54
Race Turnout Percentage:	45.23 %	Possible Votes	398	OverVoted Races:	0
Number Elected	1	Total Votes	344	UnderVoted Races:	0

COUNTY BOARD DIST 2

No Candidate (NP)

VICKI SUE HOKE (D)	237
BOB BUCHER (D)	221
GARRY HENSLEY (D)	231

No Candidate (NP)

Race Statistics

Registered Voters:	880	Ballots Cast:	398	Blank Race:	79
Race Turnout Percentage:	45.23 %	Possible Votes	1,194	OverVoted Races:	0
Number Elected	3	Total Votes	319	UnderVoted Races:	268

CIRCUIT COURT JUDGE

STEVEN R. BORDNER (R)	243
JAMES H. HARRELL (D)	142

No Candidate (NP)

Race Statistics

Registered Voters:	880	Ballots Cast:	398	Blank Race:	13
Race Turnout Percentage:	45.23 %	Possible Votes	398	OverVoted Races:	0
Number Elected	1	Total Votes	385	UnderVoted Races:	0

RETEN KILBRIDE

YES (NP)	266
NO (NP)	105

Registered Voters:	880	Ballots Cast:	398	Blank Race:	27
Race Turnout Percentage:	45.23 %	Possible Votes	398	OverVoted Races:	0
Number Elected	1	Total Votes	371	UnderVoted Races:	0





PUTMAN 1

RETEN McDADE

YES (NP)	268
NO (NP)	86

Race Statistics

Registered Voters:	880	Ballots Cast:	398	Blank Race:	43
Race Turnout Percentage:	45.23 %	Possible Votes	398	OverVoted Races:	1
Number Elected	1	Total Votes	355	UnderVoted Races:	0

RETEN STOVERINK

YES (NP)	263
NO (NP)	86

Race Statistics

Registered Voters:	880	Ballots Cast:	398	Blank Race:	49
Race Turnout Percentage:	45.23 %	Possible Votes	398	OverVoted Races:	0
Number Elected	1	Total Votes	349	UnderVoted Races:	0

COUNTY SALES TAX

YES (NP)	202
NO (NP)	180

Race Statistics

Registered Voters:	880	Ballots Cast:	398	Blank Race:	16
Race Turnout Percentage:	45.23 %	Possible Votes	398	OverVoted Races:	0
Number Elected	1	Total Votes	382	UnderVoted Races:	0



294 PUTMAN 1

PUTMAN 2

CONST AMENDMENT

YES (NP)	185
NO (NP)	109

Race Statistics

Registered Voters:	632	Ballots Cast:	335	Blank Race:	39
Race Turnout Percentage:	53.01%	Possible Votes	335	OverVoted Races:	2
Number Elected	1	Total Votes	296	UnderVoted Races:	0

US SENATOR

MARK KIRK (R)	163
ALEXI GIANNOULIAS (D)	137
LeALAN JONES (G)	14
MIKE LABNO (LIB)	9
Write-in (NP)	0

Race Statistics

Registered Voters:	663	Ballots Cast:	335	Blank Race:	12
Race Turnout Percentage:	50.53 %	Possible Votes	335	OverVoted Races:	0
Number Elected	1	Total Votes	323	UnderVoted Races:	0

US SENATOR - UNEX

MARK KIRK (R)	155
ALEXI GIANNOULIAS (D)	132
LeALAN JONES (G)	17
MIKE LABNO (LIB)	8
Write-in (NP)	0

Race Statistics

Registered Voters:	663	Ballots Cast:	335	Blank Race:	23
Race Turnout Percentage:	50.53 %	Possible Votes	335	OverVoted Races:	0
Number Elected	1	Total Votes	312	UnderVoted Races:	0



295 PUTMAN 2

PUTMAN 2

GOV/LT GOVERNOR

BRADY/PLUMMER (R)	164
QUINN/SIMON (D)	146
WHITNEY/CRAWFORD (G)	11
GREEN/RUTLEDGE (LIB)	6
COHEN/SWILLEY (IND)	7
Write-in (NP)	0

Race Statistics

Registered Voters:	632	Ballots Cast:	335	Blank Race:	0
Race Turnout Percentage:	53.01 %	Possible Votes	335	OverVoted Races:	1
Number Elected	1	Total Votes	335	UnderVoted Races:	0

ATTORNEY GENERAL

STEVE KIM (R)	97
LISA MADIGAN (D)	222
DAVID F. BLACK (G)	9
BILL MALAN (LIB)	4

Race Statistics

Registered Voters:	632	Ballots Cast:	335	Blank Race:	3
Race Turnout Percentage:	53.01%	Possible Votes	335	OverVoted Races:	0
Number Elected	1	Total Votes	332	UnderVoted Races:	0

SECRETARY OF STATE

ROBERT ENRIQUEZ (R)	86
JESSE WHITE (D)	233
No Candidate (NP)	
JOSH HANSON (LIB)	13

Registered Voters:	632	Ballots Cast:	335	Blank Race:	2
Race Turnout Percentage:	53.01%	Possible Votes	335	OverVoted Races:	1
Number Elected	1	Total Votes	333	UnderVoted Races:	0



PUTMAN 2

COMPTROLLER

JUDY BAAR TOPINKA (R)	187
DAVID E. MILLER (D)	117
R. ERIKA SCHAFER (G)	15
JULIE FOX (LIB)	13

Race Statistics

Registered Voters:	632	Ballots Cast:	335	Blank Race:	3
Race Turnout Percentage:	53.01%	Possible Votes	335	OverVoted Races:	0
Number Elected	1	Total Votes	332	UnderVoted Races:	0

TREASURER

DAN RUTHERFORD (R)	178
ROBIN KELLY (D)	133
SCOTT K. SUMMERS (G)	12
JAMES PAULY (LIB)	8

Race Statistics

Registered Voters:	632	Ballots Cast:	335	Blank Race:	4
Race Turnout Percentage:	53.01%	Possible Votes	335	OverVoted Races:	0
Number Elected	1	Total Votes	331	UnderVoted Races:	0

17TH CONGRESS DIST

BOBBY SCHILLING (R)	136
PHIL HARE (D)	179
ROGER K. DAVIS (G)	17

Race Statistics

Registered Voters:	663	Ballots Cast:	335	Blank Race:	3
Race Turnout Percentage:	50.53 %	Possible Votes	335	OverVoted Races:	0
Number Elected	1	Total Votes	332	UnderVoted Races:	0

STATE SENATOR 46TH DIST

No Candidate (NP)

DAVID KOEHLER (D)	286
No Candidate (NP)	

Registered Voters:	632	Ballots Cast:	335	Blank Race:	49
Race Turnout Percentage:	53.01%	Possible Votes	335	OverVoted Races:	0
Number Elected	1	Total Votes	286	UnderVoted Races:	0





PUTMAN 2

91ST REP DIST

 MICHAEL D. UNES (R)
 166

 MICHAEL K. SMITH (D)
 163

No Candidate (NP)

Race Statistics

Registered Voters:	632	Ballots Cast:	335	Blank Race:	6
Race Turnout Percentage:	53.01 %	Possible Votes	335	OverVoted Races:	0
Number Elected	1	Total Votes	329	UnderVoted Races:	0

COUNTY CLERK

No Candidate (NP)

JAMES NELSON (D) 292 No Candidate (NP)

Race Statistics

Registered Voters:	632	Ballots Cast:	335	Blank Race:	43
Race Turnout Percentage:	53.01%	Possible Votes	335	OverVoted Races:	0
Number Elected	1	Total Votes	292	UnderVoted Races:	0

COUNTY TREASURER

No Candidate (NP)

VICTORIA HARPER (NP) 288

No Candidate (NP)

Race Statistics

Registered Voters:	632	Ballots Cast:	335	Blank Race:	47
Race Turnout Percentage:	53.01%	Possible Votes	335	OverVoted Races:	0
Number Elected	1	Total Votes	288	UnderVoted Races:	0

COUNTY SHERIFF

No Candidate (NP)

JEFF STANDARD (D) 298 No Candidate (NP)

Registered Voters:	632	Ballots Cast:	335	Blank Race:	37
Race Turnout Percentage:	53.01%	Possible Votes	335	OverVoted Races:	0
Number Elected	1	Total Votes	298	UnderVoted Races:	0





PUTMAN 2

REG SUPT (F/S)

No Candidate (NP)

DAVID A. DEMLER (D) 293

No Candidate (NP)

Race Statistics

Registered Voters:	632	Ballots Cast:	335	Blank Race:	42
Race Turnout Percentage:	53.01%	Possible Votes	335	OverVoted Races:	0
Number Elected	1	Total Votes	293	UnderVoted Races:	0

COUNTY BOARD DIST 2

No Candidate (NP)

VICKI SUE HOKE (D)	235
BOB BUCHER (D)	190
GARRY HENSLEY (D)	217

No Candidate (NP)

Race Statistics

Registered Voters:	632	Ballots Cast:	335	Blank Race:	42
Race Turnout Percentage:	53.01%	Possible Votes	1,005	OverVoted Races:	0
Number Elected	3	Total Votes	293	UnderVoted Races:	237

CIRCUIT COURT JUDGE

STEVEN R. BORDNER (R)	204
JAMES H. HARRELL (D)	120

No Candidate (NP)

Race Statistics

Registered Voters:	632	Ballots Cast:	335	Blank Race:	11
Race Turnout Percentage:	53.01%	Possible Votes	335	OverVoted Races:	0
Number Elected	1	Total Votes	324	UnderVoted Races:	0

RETEN KILBRIDE

YES (NP)	235
NO (NP)	78

Registered Voters:	632	Ballots Cast:	335	Blank Race:	22
Race Turnout Percentage:	53.01%	Possible Votes	335	OverVoted Races:	0
Number Elected	1	Total Votes	313	UnderVoted Races:	0





PUTMAN 2

RETEN McDADE

YES (NP)	233
NO (NP)	73

Race Statistics

Registered Voters:	632	Ballots Cast:	335	Blank Race:	28
Race Turnout Percentage:	53.01%	Possible Votes	335	OverVoted Races:	1
Number Elected	1	Total Votes	307	UnderVoted Races:	0

RETEN STOVERINK

YES (NP)	223
NO (NP)	79

Race Statistics

Registered Voters:	632	Ballots Cast:	335	Blank Race:	31
Race Turnout Percentage:	53.01%	Possible Votes	335	OverVoted Races:	2
Number Elected	1	Total Votes	304	UnderVoted Races:	0

COUNTY SALES TAX

YES (NP)	146
NO (NP)	174

Race Statistics

Registered Voters:	632	Ballots Cast:	335	Blank Race:	15
Race Turnout Percentage:	53.01%	Possible Votes	335	OverVoted Races:	0
Number Elected	1	Total Votes	320	UnderVoted Races:	0



300 PUTMAN 2

UNION

CONST AMENDMENT

YES (NP)	148
NO (NP)	105

Race Statistics

Registered Voters:	659	Ballots Cast:	300	Blank Race:	47
Race Turnout Percentage:	45.52 %	Possible Votes	300	OverVoted Races:	0
Number Elected	1	Total Votes	253	UnderVoted Races:	0

US SENATOR

MARK KIRK (R)	146
ALEXI GIANNOULIAS (D)	116
LeALAN JONES (G)	20
MIKE LABNO (LIB)	7
Write-in (NP)	0

Race Statistics

Registered Voters:	677	Ballots Cast:	304	Blank Race:	15
Race Turnout Percentage:	44.90 %	Possible Votes	304	OverVoted Races:	0
Number Elected	1	Total Votes	289	UnderVoted Races:	0

US SENATOR - UNEX

MARK KIRK (R)	138
ALEXI GIANNOULIAS (D)	114
LeALAN JONES (G)	18
MIKE LABNO (LIB)	12
Write-in (NP)	0

Race Statistics

Registered Voters:	677	Ballots Cast:	304	Blank Race:	21
Race Turnout Percentage:	44.90 %	Possible Votes	304	OverVoted Races:	1
Number Elected	1	Total Votes	283	UnderVoted Races:	0



301 UNION

UNION

GOV/LT GOVERNOR

BRADY/PLUMMER (R)	156
QUINN/SIMON (D)	117
WHITNEY/CRAWFORD (G)	9
GREEN/RUTLEDGE (LIB)	1
COHEN/SWILLEY (IND)	13
Write-in (NP)	0

Race Statistics

Registered Voters:	659	Ballots Cast:	300	Blank Race:	3
Race Turnout Percentage:	45.52 %	Possible Votes	300	OverVoted Races:	1
Number Elected	1	Total Votes	297	UnderVoted Races:	0

ATTORNEY GENERAL

STEVE KIM (R)	97
LISA MADIGAN (D)	193
DAVID F. BLACK (G)	7
BILL MALAN (LIB)	1

Race Statistics

Registered Voters:	659	Ballots Cast:	300	Blank Race:	2
Race Turnout Percentage:	45.52 %	Possible Votes	300	OverVoted Races:	0
Number Elected	1	Total Votes	298	UnderVoted Races:	0

SECRETARY OF STATE

ROBERT ENRIQUEZ (R)	90
JESSE WHITE (D)	201
No Candidate (NP)	
JOSH HANSON (LIB)	9

Race Statistics

Registered Voters:	659	Ballots Cast:	300	Blank Race:	0
Race Turnout Percentage:	45.52%	Possible Votes	300	OverVoted Races:	0
Number Elected	1	Total Votes	300	UnderVoted Races:	0



302 UNION

UNION

COMPTROLLER

JUDY BAAR TOPINKA (R)	159
DAVID E. MILLER (D)	119
R. ERIKA SCHAFER (G)	11
JULIE FOX (LIB)	7

Race Statistics

Registered Voters:	659	Ballots Cast:	300	Blank Race:	4
Race Turnout Percentage:	45.52 %	Possible Votes	300	OverVoted Races:	0
Number Elected	1	Total Votes	296	UnderVoted Races:	0

TREASURER

DAN RUTHERFORD (R)	143
ROBIN KELLY (D)	135
SCOTT K. SUMMERS (G)	12
JAMES PAULY (LIB)	4

Race Statistics

Registered Voters:	659	Ballots Cast:	300	Blank Race:	6
Race Turnout Percentage:	45.52 %	Possible Votes	300	OverVoted Races:	0
Number Elected	1	Total Votes	294	UnderVoted Races:	0

17TH CONGRESS DIST

BOBBY SCHILLING (R)	132
PHIL HARE (D)	150
ROGER K. DAVIS (G)	19

Race Statistics

Registered Voters:	677	Ballots Cast:	304	Blank Race:	3
Race Turnout Percentage:	44.90 %	Possible Votes	304	OverVoted Races:	0
Number Elected	1	Total Votes	301	UnderVoted Races:	0

94TH REP DIST

RICH MYERS (R)	181
EARL W. GODT II (D)	112
No Candidate (NP)	

Registered Voters:	659	Ballots Cast:	300	Blank Race:	7
Race Turnout Percentage:	45.52 %	Possible Votes	300	OverVoted Races:	0
Number Elected	1	Total Votes	293	UnderVoted Races:	0





UNION

COUNTY CLERK

No Candidate (NP)

JAMES NELSON (D) 240

No Candidate (NP)

Race Statistics

Registered Voters:	659	Ballots Cast:	300	Blank Race:	60
Race Turnout Percentage:	45.52 %	Possible Votes	300	OverVoted Races:	0
Number Elected	1	Total Votes	240	UnderVoted Races:	0

COUNTY TREASURER

No Candidate (NP)

VICTORIA HARPER (NP) 242 No Candidate (NP)

Race Statistics

Registered Voters:	659	Ballots Cast:	300	Blank Race:	58
Race Turnout Percentage:	45.52 %	Possible Votes	300	OverVoted Races:	0
Number Elected	1	Total Votes	242	UnderVoted Races:	0

COUNTY SHERIFF

No Candidate (NP)

JEFF STANDARD (D) 244 No Candidate (NP)

Race Statistics

Registered Voters:	659	Ballots Cast:	300	Blank Race:	56
Race Turnout Percentage:	45.52 %	Possible Votes	300	OverVoted Races:	0
Number Elected	1	Total Votes	244	UnderVoted Races:	0

REG SUPT (F/S)

No Candidate (NP)

DAVID A. DEMLER (D) 231 No Candidate (NP)

Registered Voters:	659	Ballots Cast:	300	Blank Race:	69
Race Turnout Percentage:	45.52 %	Possible Votes	300	OverVoted Races:	0
Number Elected	1	Total Votes	231	UnderVoted Races:	0





UNION

COUNTY BOARD DIST 3

No Candidate (NP)

STEVE CONKLIN (D)	195
JOHN E. TAYLOR (D)	168
NEIL WILLIAMS (D)	157
LARRY G. TAFF (D)	148
No Candidate (NP)	

Race Statistics

Registered Voters:	659	Ballots Cast:	300	Blank Race:	75
Race Turnout Percentage:	45.52 %	Possible Votes	1,200	OverVoted Races:	0
Number Elected	4	Total Votes	225	UnderVoted Races:	232

CIRCUIT COURT JUDGE

STEVEN R. BORDNER (R)	158
JAMES H. HARRELL (D)	132
No Candidate (NP)	

Race Statistics

Registered Voters:	659	Ballots Cast:	300	Blank Race:	9
Race Turnout Percentage:	45.52 %	Possible Votes	300	OverVoted Races:	1
Number Elected	1	Total Votes	291	UnderVoted Races:	0

RETEN KILBRIDE

YES (NP)	192
NO (NP)	82

Race Statistics

Registered Voters:	659	Ballots Cast:	300	Blank Race:	26
Race Turnout Percentage:	45.52 %	Possible Votes	300	OverVoted Races:	0
Number Elected	1	Total Votes	274	UnderVoted Races:	0

RETEN McDADE

YES (NP)	196
NO (NP)	59

Registered Voters:	659	Ballots Cast:	300	Blank Race:	45
Race Turnout Percentage:	45.52 %	Possible Votes	300	OverVoted Races:	0
Number Elected	1	Total Votes	255	UnderVoted Races:	0





UNION

RETEN STOVERINK

YES (NP)	189
NO (NP)	59

Race Statistics

Registered Voters:	659	Ballots Cast:	300	Blank Race:	52
Race Turnout Percentage:	45.52 %	Possible Votes	300	OverVoted Races:	0
Number Elected	1	Total Votes	248	UnderVoted Races:	0

COUNTY SALES TAX

YES (NP)	110
NO (NP)	163

Race Statistics

Registered Voters:	659	Ballots Cast:	300	Blank Race:	27
Race Turnout Percentage:	45.52 %	Possible Votes	300	OverVoted Races:	0
Number Elected	1	Total Votes	273	UnderVoted Races:	0



306 UNION

VERMONT 1

CONST AMENDMENT

YES (NP)	84
NO (NP)	49

Race Statistics

Registered Voters:	348	Ballots Cast:	146	Blank Race:	13
Race Turnout Percentage:	41.95%	Possible Votes	146	OverVoted Races:	0
Number Elected	1	Total Votes	133	UnderVoted Races:	0

US SENATOR

MARK KIRK (R)	84
ALEXI GIANNOULIAS (D)	45
LeALAN JONES (G)	6
MIKE LABNO (LIB)	5
Write-in (NP)	0

Race Statistics

Registered Voters:	360	Ballots Cast:	146	Blank Race:	6
Race Turnout Percentage:	40.56 %	Possible Votes	146	OverVoted Races:	0
Number Elected	1	Total Votes	140	UnderVoted Races:	0

US SENATOR - UNEX

MARK KIRK (R)	82
ALEXI GIANNOULIAS (D)	42
LeALAN JONES (G)	4
MIKE LABNO (LIB)	6
Write-in (NP)	0

Race Statistics

307

Registered Voters:	360	Ballots Cast:	146	Blank Race:	11
Race Turnout Percentage:	40.56 %	Possible Votes	146	OverVoted Races:	1
Number Elected	1	Total Votes	135	UnderVoted Races:	0



VERMONT 1

GOV/LT GOVERNOR

BRADY/PLUMMER (R)	85
QUINN/SIMON (D)	47
WHITNEY/CRAWFORD (G)	5
GREEN/RUTLEDGE (LIB)	2
COHEN/SWILLEY (IND)	4
Write-in (NP)	0

Race Statistics

Registered Voters:	348	Ballots Cast:	146	Blank Race:	3
Race Turnout Percentage:	41.95%	Possible Votes	146	OverVoted Races:	0
Number Elected	1	Total Votes	143	UnderVoted Races:	0

ATTORNEY GENERAL

STEVE KIM (R)	49
LISA MADIGAN (D)	90
DAVID F. BLACK (G)	2
BILL MALAN (LIB)	4

Race Statistics

Registered Voters:	348	Ballots Cast:	146	Blank Race:	1
Race Turnout Percentage:	41.95%	Possible Votes	146	OverVoted Races:	0
Number Elected	1	Total Votes	145	UnderVoted Races:	0

SECRETARY OF STATE

ROBERT ENRIQUEZ (R)	50
JESSE WHITE (D)	89
No Candidate (NP)	
JOSH HANSON (LIB)	5

Race Statistics

Registered Voters:	348	Ballots Cast:	146	Blank Race:	2
Race Turnout Percentage:	41.95%	Possible Votes	146	OverVoted Races:	0
Number Elected	1	Total Votes	144	UnderVoted Races:	0



VERMONT 1

COMPTROLLER

JUDY BAAR TOPINKA (R)	82
DAVID E. MILLER (D)	48
R. ERIKA SCHAFER (G)	4
JULIE FOX (LIB)	7

Race Statistics

Registered Voters:	348	Ballots Cast:	146	Blank Race:	5
Race Turnout Percentage:	41.95%	Possible Votes	146	OverVoted Races:	0
Number Elected	1	Total Votes	141	UnderVoted Races:	0

TREASURER

DAN RUTHERFORD (R)	84
ROBIN KELLY (D)	49
SCOTT K. SUMMERS (G)	2
JAMES PAULY (LIB)	5

Race Statistics

Registered Voters:	348	Ballots Cast:	146	Blank Race:	6
Race Turnout Percentage:	41.95%	Possible Votes	146	OverVoted Races:	0
Number Elected	1	Total Votes	140	UnderVoted Races:	0

17TH CONGRESS DIST

BOBBY SCHILLING (R)	69
PHIL HARE (D)	65
ROGER K. DAVIS (G)	5

Race Statistics

Registered Voters:	360	Ballots Cast:	146	Blank Race:	7
Race Turnout Percentage:	40.56 %	Possible Votes	146	OverVoted Races:	0
Number Elected	1	Total Votes	139	UnderVoted Races:	0

94TH REP DIST

RICH MYERS (R)	99
EARL W. GODT II (D)	41
No Candidate (NP)	

Registered Voters:	348	Ballots Cast:	146	Blank Race:	6
Race Turnout Percentage:	41.95%	Possible Votes	146	OverVoted Races:	0
Number Elected	1	Total Votes	140	UnderVoted Races:	0





VERMONT 1

COUNTY CLERK

No Candidate (NP)

JAMES NELSON (D) 112

No Candidate (NP)

Race Statistics

Registered Voters:	348	Ballots Cast:	146	Blank Race:	34
Race Turnout Percentage:	41.95%	Possible Votes	146	OverVoted Races:	0
Number Elected	1	Total Votes	112	UnderVoted Races:	0

COUNTY TREASURER

No Candidate (NP)

VICTORIA HARPER (NP) 122 No Candidate (NP)

Race Statistics

Registered Voters:	348	Ballots Cast:	146	Blank Race:	24
Race Turnout Percentage:	41.95%	Possible Votes	146	OverVoted Races:	0
Number Elected	1	Total Votes	122	UnderVoted Races:	0

COUNTY SHERIFF

No Candidate (NP)

JEFF STANDARD (D) 117

No Candidate (NP)

Race Statistics

Registered Voters:	348	Ballots Cast:	146	Blank Race:	29
Race Turnout Percentage:	41.95%	Possible Votes	146	OverVoted Races:	0
Number Elected	1	Total Votes	117	UnderVoted Races:	0

REG SUPT (F/S)

No Candidate (NP)

DAVID A. DEMLER (D) 112 No Candidate (NP)

Registered Voters:	345	Ballots Cast:	146	Blank Race:	34
Race Turnout Percentage:	42.32 %	Possible Votes	146	OverVoted Races:	0
Number Elected	1	Total Votes	112	UnderVoted Races:	0





VERMONT 1

REG SUPT (M/H)

JOHN MEIXNER (R) 0

No Candidate (NP)

No Candidate (NP)

Race Statistics

Registered Voters: Ballots Cast: Blank Race:
Race Turnout Percentage: % Possible Votes OverVoted Races:
Number Elected Total Votes UnderVoted Races:

COUNTY BOARD DIST 2

No Candidate (NP)

VICKI SUE HOKE (D)	85
BOB BUCHER (D)	86
GARRY HENSLEY (D)	75

No Candidate (NP)

Race Statistics

Registered Voters:	348	Ballots Cast:	146	Blank Race:	29
Race Turnout Percentage:	41.95%	Possible Votes	438	OverVoted Races:	0
Number Elected	3	Total Votes	117	UnderVoted Races:	105

CIRCUIT COURT JUDGE

STEVEN R. BORDNER (R) 91

JAMES H. HARRELL (D) 47

No Candidate (NP)

Race Statistics

Registered Voters:	348	Ballots Cast:	146	Blank Race:	8
Race Turnout Percentage:	41.95 %	Possible Votes	146	OverVoted Races:	0
Number Elected	1	Total Votes	138	UnderVoted Races:	0

RETEN KILBRIDE

YES (NP)	91
NO (NP)	36

Registered Voters:	348	Ballots Cast:	146	Blank Race:	19
Race Turnout Percentage:	41.95%	Possible Votes	146	OverVoted Races:	0
Number Elected	1	Total Votes	127	UnderVoted Races:	0





VERMONT 1

RETEN McDADE

YES (NP)	92
NO (NP)	32

Race Statistics

Registered Voters:	348	Ballots Cast:	146	Blank Race:	22
Race Turnout Percentage:	41.95%	Possible Votes	146	OverVoted Races:	0
Number Elected	1	Total Votes	124	UnderVoted Races:	0

RETEN STOVERINK

YES (NP)	93
NO (NP)	29

Race Statistics

Registered Voters:	348	Ballots Cast:	146	Blank Race:	24
Race Turnout Percentage:	41.95%	Possible Votes	146	OverVoted Races:	0
Number Elected	1	Total Votes	122	UnderVoted Races:	0

COUNTY SALES TAX

YES (NP)	61
NO (NP)	73

Race Statistics

Registered Voters:	348	Ballots Cast:	146	Blank Race:	12
Race Turnout Percentage:	41.95%	Possible Votes	146	OverVoted Races:	0
Number Elected	1	Total Votes	134	UnderVoted Races:	0



VERMONT 2

CONST AMENDMENT

YES (NP)	57
NO (NP)	43

Race Statistics

Registered Voters:	206	Ballots Cast:	108	Blank Race:	8
Race Turnout Percentage:	52.43 %	Possible Votes	108	OverVoted Races:	0
Number Elected	1	Total Votes	100	UnderVoted Races:	0

US SENATOR

MARK KIRK (R)	52
ALEXI GIANNOULIAS (D)	42
LeALAN JONES (G)	8
MIKE LABNO (LIB)	4
Write-in (NP)	1

Race Statistics

Registered Voters:	211	Ballots Cast:	108	Blank Race:	1
Race Turnout Percentage:	51.18 %	Possible Votes	108	OverVoted Races:	0
Number Elected	1	Total Votes	107	UnderVoted Races:	0

US SENATOR - UNEX

MARK KIRK (R)	50
ALEXI GIANNOULIAS (D)	41
LeALAN JONES (G)	7
MIKE LABNO (LIB)	5
Write-in (NP)	1

Race Statistics

Registered Voters:	211	Ballots Cast:	108	Blank Race:	4
Race Turnout Percentage:	51.18%	Possible Votes	108	OverVoted Races:	0
Number Elected	1	Total Votes	104	UnderVoted Races:	0



VERMONT 2

GOV/LT GOVERNOR

BRADY/PLUMMER (R)	55
QUINN/SIMON (D)	40
WHITNEY/CRAWFORD (G)	2
GREEN/RUTLEDGE (LIB)	1
COHEN/SWILLEY (IND)	8
Write-in (NP)	0

Race Statistics

Registered Voters:	206	Ballots Cast:	108	Blank Race:	1
Race Turnout Percentage:	52.43 %	Possible Votes	108	OverVoted Races:	1
Number Elected	1	Total Votes	107	UnderVoted Races:	0

ATTORNEY GENERAL

STEVE KIM (R)	31
LISA MADIGAN (D)	74
DAVID F. BLACK (G)	1
BILL MALAN (LIB)	2

Race Statistics

Registered Voters:	206	Ballots Cast:	108	Blank Race:	0
Race Turnout Percentage:	52.43 %	Possible Votes	108	OverVoted Races:	0
Number Elected	1	Total Votes	108	UnderVoted Races:	0

SECRETARY OF STATE

ROBERT ENRIQUEZ (R)	34
JESSE WHITE (D)	70
No Candidate (NP)	
JOSH HANSON (LIB)	3

Race Statistics

Registered Voters:	206	Ballots Cast:	108	Blank Race:	1
Race Turnout Percentage:	52.43 %	Possible Votes	108	OverVoted Races:	0
Number Elected	1	Total Votes	107	UnderVoted Races:	0



VERMONT 2

COMPTROLLER

JUDY BAAR TOPINKA (R)	52
DAVID E. MILLER (D)	48
R. ERIKA SCHAFER (G)	3
JULIE FOX (LIB)	3

Race Statistics

Registered Voters:	206	Ballots Cast:	108	Blank Race:	2
Race Turnout Percentage:	52.43 %	Possible Votes	108	OverVoted Races:	0
Number Elected	1	Total Votes	106	UnderVoted Races:	0

TREASURER

DAN RUTHERFORD (R)	52
ROBIN KELLY (D)	50
SCOTT K. SUMMERS (G)	2
JAMES PAULY (LIB)	2

Race Statistics

Registered Voters:	206	Ballots Cast:	108	Blank Race:	2
Race Turnout Percentage:	52.43 %	Possible Votes	108	OverVoted Races:	0
Number Elected	1	Total Votes	106	UnderVoted Races:	0

17TH CONGRESS DIST

BOBBY SCHILLING (R)	46
PHIL HARE (D)	58
ROGER K. DAVIS (G)	3

Race Statistics

Registered Voters:	211	Ballots Cast:	108	Blank Race:	1
Race Turnout Percentage:	51.18 %	Possible Votes	108	OverVoted Races:	0
Number Elected	1	Total Votes	107	UnderVoted Races:	0

94TH REP DIST

RICH MYERS (R)	70
EARL W. GODT II (D)	38
No Candidate (NP)	

Registered Voters:	206	Ballots Cast:	108	Blank Race:	0
Race Turnout Percentage:	52.43 %	Possible Votes	108	OverVoted Races:	0
Number Elected	1	Total Votes	108	UnderVoted Races:	0





VERMONT 2

COUNTY CLERK

No Candidate (NP)

JAMES NELSON (D) 92 No Candidate (NP)

Race Statistics

Registered Voters: 206 **Ballots Cast:** 108 Blank Race: 16 Race Turnout Percentage: 52.43% Possible Votes 108 OverVoted Races: 0 Number Elected **Total Votes** 92 UnderVoted Races: 0 1

COUNTY TREASURER

No Candidate (NP)

VICTORIA HARPER (NP) 93 No Candidate (NP)

Race Statistics

206 Registered Voters: Ballots Cast: 108 Blank Race: 15 Race Turnout Percentage: 52.43% Possible Votes 108 OverVoted Races: 0 Number Elected **Total Votes** 93 UnderVoted Races: 0

COUNTY SHERIFF

No Candidate (NP)

JEFF STANDARD (D) 92

No Candidate (NP)

Race Statistics

206 108 16 Registered Voters: Ballots Cast: Blank Race: Race Turnout Percentage: 52.43% Possible Votes 108 OverVoted Races: 0 Number Elected **Total Votes** 92 UnderVoted Races: 0 1

REG SUPT (F/S)

No Candidate (NP)

DAVID A. DEMLER (D) 88
No Candidate (NP)

Race Statistics

206 108 20 Registered Voters: **Ballots Cast:** Blank Race: 52.43% 108 0 Race Turnout Percentage: Possible Votes OverVoted Races: Number Elected 1 **Total Votes** 88 UnderVoted Races: 0





VERMONT 2

REG SUPT (M/H)

JOHN MEIXNER (R) 0

No Candidate (NP)

No Candidate (NP)

Race Statistics

Registered Voters: Ballots Cast: Blank Race:
Race Turnout Percentage: % Possible Votes OverVoted Races:
Number Elected Total Votes UnderVoted Races:

COUNTY BOARD DIST 2

No Candidate (NP)

VICKI SUE HOKE (D)	68
BOB BUCHER (D)	74
GARRY HENSLEY (D)	63

No Candidate (NP)

Race Statistics

Registered Voters:	206	Ballots Cast:	108	Blank Race:	19
Race Turnout Percentage:	52.43 %	Possible Votes	324	OverVoted Races:	0
Number Elected	3	Total Votes	89	UnderVoted Races:	62

CIRCUIT COURT JUDGE

STEVEN R. BORDNER (R)	63
JAMES H. HARRELL (D)	43
No Candidate (NP)	

Race Statistics

Registered Voters:	206	Ballots Cast:	108	Blank Race:	2
Race Turnout Percentage:	52.43 %	Possible Votes	108	OverVoted Races:	0
Number Elected	1	Total Votes	106	UnderVoted Races:	0

RETEN KILBRIDE

YES (NP)	67
NO (NP)	33

Registered Voters:	206	Ballots Cast:	108	Blank Race:	8
Race Turnout Percentage:	52.43 %	Possible Votes	108	OverVoted Races:	0
Number Elected	1	Total Votes	100	UnderVoted Races:	0





VERMONT 2

RETEN McDADE

YES (NP) 72 NO (NP) 21

Race Statistics

Registered Voters:	206	Ballots Cast:	108	Blank Race:	14
Race Turnout Percentage:	52.43 %	Possible Votes	108	OverVoted Races:	1
Number Elected	1	Total Votes	94	UnderVoted Races:	0

RETEN STOVERINK

YES (NP)	69
NO (NP)	22

Race Statistics

Registered Voters:	206	Ballots Cast:	108	Blank Race:	17
Race Turnout Percentage:	52.43 %	Possible Votes	108	OverVoted Races:	0
Number Elected	1	Total Votes	91	UnderVoted Races:	0

COUNTY SALES TAX

YES (NP)	53
NO (NP)	46

Race Statistics

Registered Voters:	206	Ballots Cast:	108	Blank Race:	9
Race Turnout Percentage:	52.43 %	Possible Votes	108	OverVoted Races:	0
Number Elected	1	Total Votes	99	UnderVoted Races:	0



VERMONT 3

CONST AMENDMENT

YES (NP)	28
NO (NP)	23

Race Statistics

Registered Voters:	120	Ballots Cast:	57	Blank Race:	6
Race Turnout Percentage:	47.50 %	Possible Votes	57	OverVoted Races:	0
Number Elected	1	Total Votes	51	UnderVoted Races:	0

US SENATOR

MARK KIRK (R)	37
ALEXI GIANNOULIAS (D)	13
LeALAN JONES (G)	3
MIKE LABNO (LIB)	4
Write-in (NP)	0

Race Statistics

Registered Voters:	121	Ballots Cast:	57	Blank Race:	0
Race Turnout Percentage:	47.11%	Possible Votes	57	OverVoted Races:	0
Number Elected	1	Total Votes	57	UnderVoted Races:	0

US SENATOR - UNEX

MARK KIRK (R)	37
ALEXI GIANNOULIAS (D)	13
LeALAN JONES (G)	4
MIKE LABNO (LIB)	3
Write-in (NP)	0

Race Statistics

Registered Voters:	121	Ballots Cast:	57	Blank Race:	0
Race Turnout Percentage:	47.11%	Possible Votes	57	OverVoted Races:	0
Number Elected	1	Total Votes	57	UnderVoted Races:	0



VERMONT 3

GOV/LT GOVERNOR

BRADY/PLUMMER (R)	41
QUINN/SIMON (D)	11
WHITNEY/CRAWFORD (G)	3
GREEN/RUTLEDGE (LIB)	0
COHEN/SWILLEY (IND)	2
Write-in (NP)	0

Race Statistics

Registered Voters:	120	Ballots Cast:	57	Blank Race:	0
Race Turnout Percentage:	47.50 %	Possible Votes	57	OverVoted Races:	0
Number Elected	1	Total Votes	57	UnderVoted Races:	0

ATTORNEY GENERAL

STEVE KIM (R)	27
LISA MADIGAN (D)	26
DAVID F. BLACK (G)	1
BILL MALAN (LIB)	1

Race Statistics

Registered Voters:	120	Ballots Cast:	57	Blank Race:	2
Race Turnout Percentage:	47.50 %	Possible Votes	57	OverVoted Races:	0
Number Elected	1	Total Votes	55	UnderVoted Races:	0

SECRETARY OF STATE

ROBERT ENRIQUEZ (R)	24
JESSE WHITE (D)	29
No Candidate (NP)	
JOSH HANSON (LIB)	2

Race Statistics

Registered Voters:	120	Ballots Cast:	57	Blank Race:	2
Race Turnout Percentage:	47.50 %	Possible Votes	57	OverVoted Races:	0
Number Elected	1	Total Votes	55	UnderVoted Races:	0



VERMONT 3

COMPTROLLER

JUDY BAAR TOPINKA (R)	33
DAVID E. MILLER (D)	17
R. ERIKA SCHAFER (G)	1
JULIE FOX (LIB)	3

Race Statistics

Registered Voters:	120	Ballots Cast:	57	Blank Race:	3
Race Turnout Percentage:	47.50 %	Possible Votes	57	OverVoted Races:	0
Number Elected	1	Total Votes	54	UnderVoted Races:	0

TREASURER

DAN RUTHERFORD (R)	43
ROBIN KELLY (D)	12
SCOTT K. SUMMERS (G)	0
JAMES PAULY (LIB)	0

Race Statistics

Registered Voters:	120	Ballots Cast:	57	Blank Race:	2
Race Turnout Percentage:	47.50 %	Possible Votes	57	OverVoted Races:	0
Number Flected	1	Total Votes	55	UnderVoted Races:	0

17TH CONGRESS DIST

BOBBY SCHILLING (R)	36
PHIL HARE (D)	15
ROGER K. DAVIS (G)	5

Race Statistics

Registered Voters:	121	Ballots Cast:	57	Blank Race:	1
Race Turnout Percentage:	47.11 %	Possible Votes	57	OverVoted Races:	0
Number Elected	1	Total Votes	56	UnderVoted Races:	0

94TH REP DIST

RICH MYERS (R)	44
EARL W. GODT II (D)	12
No Candidate (NP)	

Registered Voters:	120	Ballots Cast:	57	Blank Race:	1
Race Turnout Percentage:	47.50 %	Possible Votes	57	OverVoted Races:	0
Number Elected	1	Total Votes	56	UnderVoted Races:	0





VERMONT 3

COUNTY CLERK

No Candidate (NP)

JAMES NELSON (D) 40 No Candidate (NP)

Race Statistics

Registered Voters:	120	Ballots Cast:	57	Blank Race:	17
Race Turnout Percentage:	47.50 %	Possible Votes	57	OverVoted Races:	0
Number Elected	1	Total Votes	40	UnderVoted Races:	0

COUNTY TREASURER

No Candidate (NP)

VICTORIA HARPER (NP) 43 No Candidate (NP)

Race Statistics

Registered Voters:	120	Ballots Cast:	57	Blank Race:	14
Race Turnout Percentage:	47.50 %	Possible Votes	57	OverVoted Races:	0
Number Elected	1	Total Votes	43	UnderVoted Races:	0

COUNTY SHERIFF

No Candidate (NP)

JEFF STANDARD (D) 43 No Candidate (NP)

Race Statistics

Registered Voters:	120	Ballots Cast:	57	Blank Race:	14
Race Turnout Percentage:	47.50 %	Possible Votes	57	OverVoted Races:	0
Number Elected	1	Total Votes	43	UnderVoted Races:	0

REG SUPT (F/S)

No Candidate (NP)

DAVID A. DEMLER (D) 38 No Candidate (NP)

Race Statistics

120 57 19 Registered Voters: Ballots Cast: Blank Race: Race Turnout Percentage: 47.50% 57 0 Possible Votes OverVoted Races: 38 0 Number Elected 1 **Total Votes** UnderVoted Races:





VERMONT 3

COUNTY BOARD DIST 2

No Candidate (NP)

VICKI SUE HOKE (D)	23
BOB BUCHER (D)	32
GARRY HENSLEY (D)	17

No Candidate (NP)

Race Statistics

Registered Voters:	120	Ballots Cast:	57	Blank Race:	16
Race Turnout Percentage:	47.50 %	Possible Votes	171	OverVoted Races:	0
Number Elected	3	Total Votes	41	UnderVoted Races:	51

CIRCUIT COURT JUDGE

STEVEN R. BORDNER (R)	41
JAMES H. HARRELL (D)	16
No Candidate (NP)	

Race Statistics

Registered Voters:	120	Ballots Cast:	57	Blank Race:	0
Race Turnout Percentage:	47.50 %	Possible Votes	57	OverVoted Races:	0
Number Elected	1	Total Votes	57	UnderVoted Races:	0

RETEN KILBRIDE

YES (NP)	35
NO (NP)	17

Race Statistics

Registered Voters:	120	Ballots Cast:	57	Blank Race:	5
Race Turnout Percentage:	47.50 %	Possible Votes	57	OverVoted Races:	0
Number Elected	1	Total Votes	52	UnderVoted Races:	0

RETEN McDADE

YES (NP)	34
NO (NP)	15

Registered Voters:	120	Ballots Cast:	57	Blank Race:	8
Race Turnout Percentage:	47.50 %	Possible Votes	57	OverVoted Races:	0
Number Elected	1	Total Votes	49	UnderVoted Races:	0





VERMONT 3

RETEN STOVERINK

YES (NP)	33
NO (NP)	14

Race Statistics

Registered Voters:	120	Ballots Cast:	57	Blank Race:	10
Race Turnout Percentage:	47.50 %	Possible Votes	57	OverVoted Races:	0
Number Elected	1	Total Votes	47	UnderVoted Races:	0

COUNTY SALES TAX

YES (NP)	16
NO (NP)	38

Race Statistics

Registered Voters:	120	Ballots Cast:	57	Blank Race:	3
Race Turnout Percentage:	47.50 %	Possible Votes	57	OverVoted Races:	0
Number Elected	1	Total Votes	54	UnderVoted Races:	0



WATERFORD

CONST AMENDMENT

YES (NP)	38
NO (NP)	26

Race Statistics

Registered Voters:	138	Ballots Cast:	72	Blank Race:	8
Race Turnout Percentage:	52.17 %	Possible Votes	72	OverVoted Races:	0
Number Elected	1	Total Votes	64	UnderVoted Races:	0

US SENATOR

MARK KIRK (R)	37
ALEXI GIANNOULIAS (D)	27
LeALAN JONES (G)	1
MIKE LABNO (LIB)	3
Write-in (NP)	1

Race Statistics

Registered Voters:	139	Ballots Cast:	72	Blank Race:	3
Race Turnout Percentage:	51.80 %	Possible Votes	72	OverVoted Races:	0
Number Elected	1	Total Votes	69	UnderVoted Races:	0

US SENATOR - UNEX

MARK KIRK (R)	32
ALEXI GIANNOULIAS (D)	27
LeALAN JONES (G)	4
MIKE LABNO (LIB)	1
Write-in (NP)	1

Race Statistics

Registered Voters:	139	Ballots Cast:	72	Blank Race:	7
Race Turnout Percentage:	51.80 %	Possible Votes	72	OverVoted Races:	0
Number Elected	1	Total Votes	65	UnderVoted Races:	0



325 WATERFORD

WATERFORD

GOV/LT GOVERNOR

BRADY/PLUMMER (R)	35
QUINN/SIMON (D)	29
WHITNEY/CRAWFORD (G)	1
GREEN/RUTLEDGE (LIB)	2
COHEN/SWILLEY (IND)	5
Write-in (NP)	0

Race Statistics

Registered Voters:	138	Ballots Cast:	72	Blank Race:	0
Race Turnout Percentage:	52.17 %	Possible Votes	72	OverVoted Races:	0
Number Elected	1	Total Votes	72	UnderVoted Races:	0

ATTORNEY GENERAL

STEVE KIM (R)	20
LISA MADIGAN (D)	45
DAVID F. BLACK (G)	4
BILL MALAN (LIB)	0

Race Statistics

Registered Voters:	138	Ballots Cast:	72	Blank Race:	3
Race Turnout Percentage:	52.17 %	Possible Votes	72	OverVoted Races:	0
Number Elected	1	Total Votes	69	UnderVoted Races:	0

SECRETARY OF STATE

ROBERT ENRIQUEZ (R)	18
JESSE WHITE (D)	45
No Candidate (NP)	
JOSH HANSON (LIB)	7

Race Statistics

Registered Voters:	138	Ballots Cast:	72	Blank Race:	2
Race Turnout Percentage:	52.17 %	Possible Votes	72	OverVoted Races:	0
Number Elected	1	Total Votes	70	UnderVoted Races:	0



326 WATERFORD

WATERFORD

COMPTROLLER

JUDY BAAR TOPINKA (R)	37
DAVID E. MILLER (D)	30
R. ERIKA SCHAFER (G)	1
JULIE FOX (LIB)	2

Race Statistics

Registered Voters:	138	Ballots Cast:	72	Blank Race:	2
Race Turnout Percentage:	52.17 %	Possible Votes	72	OverVoted Races:	0
Number Elected	1	Total Votes	70	UnderVoted Races:	0

TREASURER

DAN RUTHERFORD (R)	35
ROBIN KELLY (D)	30
SCOTT K. SUMMERS (G)	2
JAMES PAULY (LIB)	2

Race Statistics

Registered Voters:	138	Ballots Cast:	72	Blank Race:	3
Race Turnout Percentage:	52.17 %	Possible Votes	72	OverVoted Races:	0
Number Elected	1	Total Votes	69	UnderVoted Races:	0

17TH CONGRESS DIST

BOBBY SCHILLING (R)	32
PHIL HARE (D)	33
ROGER K. DAVIS (G)	4

Race Statistics

Registered Voters:	139	Ballots Cast:	72	Blank Race:	3
Race Turnout Percentage:	51.80 %	Possible Votes	72	OverVoted Races:	0
Number Elected	1	Total Votes	69	UnderVoted Races:	0

94TH REP DIST

RICH MYERS (R)	37
EARL W. GODT II (D)	32
No Candidate (NP)	

Registered Voters:	138	Ballots Cast:	72	Blank Race:	3
Race Turnout Percentage:	52.17 %	Possible Votes	72	OverVoted Races:	0
Number Elected	1	Total Votes	69	UnderVoted Races:	0





WATERFORD

COUNTY CLERK

No Candidate (NP)

JAMES NELSON (D) 62 No Candidate (NP)

oundidate (iii)

Race Statistics

Registered Voters:	138	Ballots Cast:	72	Blank Race:	10
Race Turnout Percentage:	52.17 %	Possible Votes	72	OverVoted Races:	0
Number Elected	1	Total Votes	62	UnderVoted Races:	0

COUNTY TREASURER

No Candidate (NP)

VICTORIA HARPER (NP) 64 No Candidate (NP)

Race Statistics

Registered Voters:	138	Ballots Cast:	72	Blank Race:	8
Race Turnout Percentage:	52.17 %	Possible Votes	72	OverVoted Races:	0
Number Elected	1	Total Votes	64	UnderVoted Races:	0

COUNTY SHERIFF

No Candidate (NP)

JEFF STANDARD (D) 60 No Candidate (NP)

Race Statistics

Registered Voters:	138	Ballots Cast:	72	Blank Race:	12
Race Turnout Percentage:	52.17 %	Possible Votes	72	OverVoted Races:	0
Number Elected	1	Total Votes	60	UnderVoted Races:	0

REG SUPT (F/S)

No Candidate (NP)

DAVID A. DEMLER (D) 62 No Candidate (NP)

Registered Voters:	138	Ballots Cast:	72	Blank Race:	10
Race Turnout Percentage:	52.17 %	Possible Votes	72	OverVoted Races:	0
Number Elected	1	Total Votes	62	UnderVoted Races:	0





WATERFORD

COUNTY BOARD DIST 2

No Candidate (NP)

VICKI SUE HOKE (D)	45
BOB BUCHER (D)	48
GARRY HENSLEY (D)	42

No Candidate (NP)

Race Statistics

Registered Voters:	138	Ballots Cast:	72	Blank Race:	9
Race Turnout Percentage:	52.17 %	Possible Votes	216	OverVoted Races:	0
Number Elected	3	Total Votes	63	UnderVoted Races:	54

CIRCUIT COURT JUDGE

STEVEN R. BORDNER (R)	37
JAMES H. HARRELL (D)	29
No Candidate (NP)	

Race Statistics

Registered Voters:	138	Ballots Cast:	72	Blank Race:	6
Race Turnout Percentage:	52.17 %	Possible Votes	72	OverVoted Races:	0
Number Elected	1	Total Votes	66	UnderVoted Races:	0

RETEN KILBRIDE

YES (NP)	47
NO (NP)	19

Race Statistics

Registered Voters:	138	Ballots Cast:	72	Blank Race:	6
Race Turnout Percentage:	52.17 %	Possible Votes	72	OverVoted Races:	0
Number Elected	1	Total Votes	66	UnderVoted Races:	0

RETEN McDADE

YES (NP)	42
NO (NP)	21

Registered Voters:	138	Ballots Cast:	72	Blank Race:	9
Race Turnout Percentage:	52.17 %	Possible Votes	72	OverVoted Races:	0
Number Elected	1	Total Votes	63	UnderVoted Races:	0





WATERFORD

RETEN STOVERINK

YES (NP)	44
NO (NP)	18

Race Statistics

Registered Voters:	138	Ballots Cast:	72	Blank Race:	10
Race Turnout Percentage:	52.17 %	Possible Votes	72	OverVoted Races:	0
Number Elected	1	Total Votes	62	UnderVoted Races:	0

COUNTY SALES TAX

YES (NP)	24
NO (NP)	43

Race Statistics

Registered Voters:	138	Ballots Cast:	72	Blank Race:	5
Race Turnout Percentage:	52.17 %	Possible Votes	72	OverVoted Races:	0
Number Elected	1	Total Votes	67	UnderVoted Races:	0



330 WATERFORD

WOODLAND

CONST AMENDMENT

YES (NP)	64
NO (NP)	50

Race Statistics

Registered Voters:	307	Ballots Cast:	125	Blank Race:	11
Race Turnout Percentage:	40.72%	Possible Votes	125	OverVoted Races:	0
Number Elected	1	Total Votes	114	UnderVoted Races:	0

US SENATOR

MARK KIRK (R)	68
ALEXI GIANNOULIAS (D)	43
LeALAN JONES (G)	10
MIKE LABNO (LIB)	3
Write-in (NP)	0

Race Statistics

Registered Voters:	311	Ballots Cast:	126	Blank Race:	2
Race Turnout Percentage:	40.51%	Possible Votes	126	OverVoted Races:	0
Number Elected	1	Total Votes	124	UnderVoted Races:	0

US SENATOR - UNEX

MARK KIRK (R)	66
ALEXI GIANNOULIAS (D)	39
LeALAN JONES (G)	8
MIKE LABNO (LIB)	5
Write-in (NP)	1

Race Statistics

Registered Voters:	311	Ballots Cast:	126	Blank Race:	7
Race Turnout Percentage:	40.51%	Possible Votes	126	OverVoted Races:	0
Number Elected	1	Total Votes	119	UnderVoted Races:	0



331 WOODLAND

WOODLAND

GOV/LT GOVERNOR

BRADY/PLUMMER (R)	67
QUINN/SIMON (D)	44
WHITNEY/CRAWFORD (G)	3
GREEN/RUTLEDGE (LIB)	2
COHEN/SWILLEY (IND)	9
Write-in (NP)	0

Race Statistics

Registered Voters:	307	Ballots Cast:	125	Blank Race:	0
Race Turnout Percentage:	40.72%	Possible Votes	125	OverVoted Races:	0
Number Elected	1	Total Votes	125	UnderVoted Races:	0

ATTORNEY GENERAL

STEVE KIM (R)	47
LISA MADIGAN (D)	70
DAVID F. BLACK (G)	6
BILL MALAN (LIB)	1

Race Statistics

Registered Voters:	307	Ballots Cast:	125	Blank Race:	1
Race Turnout Percentage:	40.72%	Possible Votes	125	OverVoted Races:	0
Number Elected	1	Total Votes	124	UnderVoted Races:	0

SECRETARY OF STATE

ROBERT ENRIQUEZ (R)	35
JESSE WHITE (D)	85
No Candidate (NP)	
JOSH HANSON (LIB)	4

Race Statistics

Registered Voters:	307	Ballots Cast:	125	Blank Race:	1
Race Turnout Percentage:	40.72%	Possible Votes	125	OverVoted Races:	0
Number Elected	1	Total Votes	124	UnderVoted Races:	0



332 WOODLAND

WOODLAND

COMPTROLLER

JUDY BAAR TOPINKA (R)	64
DAVID E. MILLER (D)	47
R. ERIKA SCHAFER (G)	7
JULIE FOX (LIB)	6

Race Statistics

Registered Voters:	307	Ballots Cast:	125	Blank Race:	1
Race Turnout Percentage:	40.72%	Possible Votes	125	OverVoted Races:	0
Number Elected	1	Total Votes	124	UnderVoted Races:	0

TREASURER

DAN RUTHERFORD (R)	63
ROBIN KELLY (D)	50
SCOTT K. SUMMERS (G)	7
JAMES PAULY (LIB)	2

Race Statistics

Registered Voters:	307	Ballots Cast:	125	Blank Race:	3
Race Turnout Percentage:	40.72%	Possible Votes	125	OverVoted Races:	0
Number Elected	1	Total Votes	122	UnderVoted Races:	0

17TH CONGRESS DIST

BOBBY SCHILLING (R)	58
PHIL HARE (D)	59
ROGER K. DAVIS (G)	9

Race Statistics

Registered Voters:	311	Ballots Cast:	126	Blank Race:	0
Race Turnout Percentage:	40.51%	Possible Votes	126	OverVoted Races:	0
Number Elected	1	Total Votes	126	UnderVoted Races:	0

94TH REP DIST

RICH MYERS (R)	80
EARL W. GODT II (D)	43
No Candidate (NP)	

Registered Voters:	307	Ballots Cast:	125	Blank Race:	2
Race Turnout Percentage:	40.72%	Possible Votes	125	OverVoted Races:	0
Number Elected	1	Total Votes	123	UnderVoted Races:	0





WOODLAND

COUNTY CLERK

No Candidate (NP)

JAMES NELSON (D) 105

No Candidate (NP)

Race Statistics

Registered Voters:	307	Ballots Cast:	125	Blank Race:	20
Race Turnout Percentage:	40.72%	Possible Votes	125	OverVoted Races:	0
Number Elected	1	Total Votes	105	UnderVoted Races:	0

COUNTY TREASURER

No Candidate (NP)

VICTORIA HARPER (NP) 102 No Candidate (NP)

Race Statistics

Registered Voters:	307	Ballots Cast:	125	Blank Race:	23
Race Turnout Percentage:	40.72%	Possible Votes	125	OverVoted Races:	0
Number Elected	1	Total Votes	102	UnderVoted Races:	0

COUNTY SHERIFF

No Candidate (NP)

JEFF STANDARD (D) 105

No Candidate (NP)

Race Statistics

Registered Voters:	307	Ballots Cast:	125	Blank Race:	20
Race Turnout Percentage:	40.72%	Possible Votes	125	OverVoted Races:	0
Number Elected	1	Total Votes	105	UnderVoted Races:	0

REG SUPT (F/S)

No Candidate (NP)

DAVID A. DEMLER (D) 105 No Candidate (NP)

Registered Voters:	307	Ballots Cast:	125	Blank Race:	20
Race Turnout Percentage:	40.72 %	Possible Votes	125	OverVoted Races:	0
Number Elected	1	Total Votes	105	UnderVoted Races:	0





WOODLAND

COUNTY BOARD DIST 2

No Candidate (NP)

VICKI SUE HOKE (D)	75
BOB BUCHER (D)	81
GARRY HENSLEY (D)	60

No Candidate (NP)

Race Statistics

Registered Voters:	307	Ballots Cast:	125	Blank Race:	24
Race Turnout Percentage:	40.72 %	Possible Votes	375	OverVoted Races:	0
Number Elected	3	Total Votes	101	UnderVoted Races:	87

CIRCUIT COURT JUDGE

STEVEN R. BORDNER (R)	74
JAMES H. HARRELL (D)	48
No Candidate (NP)	

Race Statistics

Registered Voters:	307	Ballots Cast:	125	Blank Race:	3
Race Turnout Percentage:	40.72%	Possible Votes	125	OverVoted Races:	0
Number Elected	1	Total Votes	122	UnderVoted Races:	0

RETEN KILBRIDE

YES (N	IP)	82
NO (NF	P)	35

Race Statistics

Registered Voters:	307	Ballots Cast:	125	Blank Race:	8
Race Turnout Percentage:	40.72%	Possible Votes	125	OverVoted Races:	0
Number Elected	1	Total Votes	117	UnderVoted Races:	0

RETEN McDADE

YES (NP)	77
NO (NP)	31

Registered Voters:	307	Ballots Cast:	125	Blank Race:	17
Race Turnout Percentage:	40.72 %	Possible Votes	125	OverVoted Races:	0
Number Elected	1	Total Votes	108	UnderVoted Races:	0





WOODLAND

RETEN STOVERINK

YES (NP)	74
NO (NP)	32

Race Statistics

Registered Voters:	307	Ballots Cast:	125	Blank Race:	19
Race Turnout Percentage:	40.72%	Possible Votes	125	OverVoted Races:	0
Number Elected	1	Total Votes	106	UnderVoted Races:	0

COUNTY SALES TAX

YES (NP)	56
NO (NP)	66

Race Statistics

Registered Voters:	307	Ballots Cast:	125	Blank Race:	3
Race Turnout Percentage:	40.72 %	Possible Votes	125	OverVoted Races:	0
Number Flected	1	Total Votes	122	UnderVoted Races:	0



336 WOODLAND

YOUNG HICKORY

CONST AMENDMENT

YES (NP)	95
NO (NP)	87

Race Statistics

Registered Voters:	441	Ballots Cast:	206	Blank Race:	23
Race Turnout Percentage:	46.71%	Possible Votes	206	OverVoted Races:	1
Number Elected	1	Total Votes	183	UnderVoted Races:	0

US SENATOR

MARK KIRK (R)	103
ALEXI GIANNOULIAS (D)	74
LeALAN JONES (G)	17
MIKE LABNO (LIB)	8
Write-in (NP)	0

Race Statistics

Registered Voters:	448	Ballots Cast:	206	Blank Race:	4
Race Turnout Percentage:	45.98 %	Possible Votes	206	OverVoted Races:	0
Number Elected	1	Total Votes	202	UnderVoted Races:	0

US SENATOR - UNEX

MARK KIRK (R)	98
ALEXI GIANNOULIAS (D)	74
LeALAN JONES (G)	15
MIKE LABNO (LIB)	9
Write-in (NP)	0

Race Statistics

Registered Voters:	448	Ballots Cast:	206	Blank Race:	10
Race Turnout Percentage:	45.98 %	Possible Votes	206	OverVoted Races:	0
Number Elected	1	Total Votes	196	UnderVoted Races:	0



YOUNG HICKORY

GOV/LT GOVERNOR

BRADY/PLUMMER (R)	105
QUINN/SIMON (D)	82
WHITNEY/CRAWFORD (G)	7
GREEN/RUTLEDGE (LIB)	2
COHEN/SWILLEY (IND)	10
Write-in (NP)	0

Race Statistics

Registered Voters:	441	Ballots Cast:	206	Blank Race:	0
Race Turnout Percentage:	46.71%	Possible Votes	206	OverVoted Races:	0
Number Elected	1	Total Votes	206	UnderVoted Races:	0

ATTORNEY GENERAL

STEVE KIM (R)	64
LISA MADIGAN (D)	128
DAVID F. BLACK (G)	7
BILL MALAN (LIB)	5

Race Statistics

Registered Voters:	441	Ballots Cast:	206	Blank Race:	2
Race Turnout Percentage:	46.71 %	Possible Votes	206	OverVoted Races:	0
Number Elected	1	Total Votes	204	UnderVoted Races:	0

SECRETARY OF STATE

ROBERT ENRIQUEZ (R)	50
JESSE WHITE (D)	140
No Candidate (NP)	
JOSH HANSON (LIB)	14

Race Statistics

Registered Voters:	441	Ballots Cast:	206	Blank Race:	1
Race Turnout Percentage:	46.71%	Possible Votes	206	OverVoted Races:	1
Number Elected	1	Total Votes	205	UnderVoted Races:	0



YOUNG HICKORY

COMPTROLLER

JUDY BAAR TOPINKA (R)	106
DAVID E. MILLER (D)	82
R. ERIKA SCHAFER (G)	9
JULIE FOX (LIB)	7

Race Statistics

Registered Voters:	441	Ballots Cast:	206	Blank Race:	2
Race Turnout Percentage:	46.71%	Possible Votes	206	OverVoted Races:	0
Number Elected	1	Total Votes	204	UnderVoted Races:	0

TREASURER

DAN RUTHERFORD (R)	100
ROBIN KELLY (D)	81
SCOTT K. SUMMERS (G)	14
JAMES PAULY (LIB)	10

Race Statistics

Registered Voters:	441	Ballots Cast:	206	Blank Race:	1
Race Turnout Percentage:	46.71%	Possible Votes	206	OverVoted Races:	0
Number Elected	1	Total Votes	205	UnderVoted Races:	0

17TH CONGRESS DIST

BOBBY SCHILLING (R)	94
PHIL HARE (D)	91
ROGER K. DAVIS (G)	15

Race Statistics

Registered Voters:	448	Ballots Cast:	206	Blank Race:	6
Race Turnout Percentage:	45.98 %	Possible Votes	206	OverVoted Races:	0
Number Elected	1	Total Votes	200	UnderVoted Races:	0

94TH REP DIST

RICH MYERS (R)	110
EARL W. GODT II (D)	90
No Candidate (NP)	

Race Statistics

Registered Voters:	441	Ballots Cast:	206	Blank Race:	6
Race Turnout Percentage:	46.71%	Possible Votes	206	OverVoted Races:	0
Number Elected	1	Total Votes	200	UnderVoted Races:	0



YOUNG HICKORY

COUNTY CLERK

No Candidate (NP)

JAMES NELSON (D) 165

No Candidate (NP)

Race Statistics

Registered Voters:	441	Ballots Cast:	206	Blank Race:	41
Race Turnout Percentage:	46.71%	Possible Votes	206	OverVoted Races:	0
Number Elected	1	Total Votes	165	UnderVoted Races:	0

COUNTY TREASURER

No Candidate (NP)

VICTORIA HARPER (NP) 167 No Candidate (NP)

Race Statistics

Registered Voters:	441	Ballots Cast:	206	Blank Race:	39
Race Turnout Percentage:	46.71%	Possible Votes	206	OverVoted Races:	0
Number Elected	1	Total Votes	167	UnderVoted Races:	0

COUNTY SHERIFF

No Candidate (NP)

JEFF STANDARD (D) 168

No Candidate (NP)

Race Statistics

Registered Voters:	441	Ballots Cast:	206	Blank Race:	38
Race Turnout Percentage:	46.71%	Possible Votes	206	OverVoted Races:	0
Number Elected	1	Total Votes	168	UnderVoted Races:	0

REG SUPT (F/S)

No Candidate (NP)

DAVID A. DEMLER (D) 168
No Candidate (NP)

Race Statistics

Registered Voters:	441	Ballots Cast:	206	Blank Race:	38
Race Turnout Percentage:	46.71%	Possible Votes	206	OverVoted Races:	0
Number Elected	1	Total Votes	168	UnderVoted Races:	0



YOUNG HICKORY

COUNTY BOARD DIST 3

No Candidate (NP)

STEVE CONKLIN (D)	147
JOHN E. TAYLOR (D)	109
NEIL WILLIAMS (D)	108
LARRY G. TAFF (D)	95
No Candidate (NP)	

Race Statistics

Registered Voters:	441	Ballots Cast:	206	Blank Race:	36
Race Turnout Percentage:	46.71%	Possible Votes	824	OverVoted Races:	0
Number Elected	4	Total Votes	170	UnderVoted Races:	221

CIRCUIT COURT JUDGE

STEVEN R. BORDNER (R)	108
JAMES H. HARRELL (D)	90
No Candidate (NP)	

Race Statistics

Registered Voters:	441	Ballots Cast:	206	Blank Race:	8
Race Turnout Percentage:	46.71%	Possible Votes	206	OverVoted Races:	0
Number Elected	1	Total Votes	198	UnderVoted Races:	0

RETEN KILBRIDE

YES (NP)	134
NO (NP)	62

Race Statistics

Registered Voters:	441	Ballots Cast:	206	Blank Race:	10
Race Turnout Percentage:	46.71 %	Possible Votes	206	OverVoted Races:	0
Number Elected	1	Total Votes	196	UnderVoted Races:	0

RETEN McDADE

YES (NP)	138
NO (NP)	54

Race Statistics

Registered Voters:	441	Ballots Cast:	206	Blank Race:	14
Race Turnout Percentage:	46.71%	Possible Votes	206	OverVoted Races:	0
Number Elected	1	Total Votes	192	UnderVoted Races:	0



YOUNG HICKORY

RETEN STOVERINK

YES (NP)	141
NO (NP)	48

Race Statistics

Registered Voters:	441	Ballots Cast:	206	Blank Race:	16
Race Turnout Percentage:	46.71%	Possible Votes	206	OverVoted Races:	1
Number Elected	1	Total Votes	190	UnderVoted Races:	0

COUNTY SALES TAX

YES (NP)	101
NO (NP)	88

Race Statistics

Registered Voters:	441	Ballots Cast:	206	Blank Race:	17
Race Turnout Percentage:	46.71%	Possible Votes	206	OverVoted Races:	0
Number Elected	1	Total Votes	189	UnderVoted Races:	0

